

# NOTICE OF THE MEETING OF MUSSELBURGH RACING ASSOCIATED COMMITTEE

# TUESDAY 7 JANUARY 2020, at 9.30am COUNCIL CHAMBER, TOWN HOUSE, HADDINGTON

# Agenda of Business

# Apologies

### **Declarations of Interest**

Members and Officers should declare any financial and non-financial interests they have in the items of business for consideration, identifying the relevant agenda item and the nature of their interest

1. Minute of Meeting on 1 October 2019 for approval (pages 1-6)

Racecourse Executive Reports

- 2. Health & Safety Report Report by Racecourse Health & Safety Officer and General Manager (pages 7-46)
- 3. Operations & Commercial Report Report by Racecourse Senior Operations and Commercial Manager (pages 47-48)
- 4. General Manager's Report Report by Racecourse General Manager (pages 49-52)
- 5. Finance Report Report by Racecourse General Manager and Financial Manager (pages 53-78)

East Lothian Council

6. Procurement/General Update Report by Depute Chief Executive (Resources and People Services) (pages 79-80)

Racecourse Report

7. Honorary Badge List Verbal Update

Alex McCrorie Chief Executive John Muir House Haddington

24 December 2019



# MINUTES OF THE MEETING OF MUSSELBURGH RACING ASSOCIATED COMMITTEE

# TUESDAY 01 OCTOBER 2019 QUEEN'S STAND, MUSSELBURGH RACECOURSE, MUSSELBURGH

### **Committee Members Present:**

Councillor F O'Donnell (Chair) Councillor K Mackie Councillor S Currie Mr R Miller-Bakewell

### In Attendance:

Mr B Farnsworth, Racecourse General Manager Mr A McCrorie, Depute Chief Executive (Resources and People Services), ELC Mr C Grilli, Service Manager, Legal and Procurement, ELC Ms J Mackay, Senior Communications Adviser, ELC

### Clerk:

Ms S Birrell

### Apologies:

Councillor Forrest Mr Anderson Green

**Declarations of Interest** None

# 1. MINUTES OF MEETING OF 24 SEPTEMBER 2019 FOR APPROVAL

The Chair announced that the Committee would meet in private business at the end of the meeting, in order to approve the private minutes from the meeting held on 24 September 2019. She was happy to take amendments to the public minute at this time.

Mr Miller-Bakewell asked for the addition of a post-meeting note at item 6 to clarify a procedure relating to the Minute of Agreement between the LRS and East Lothian Council.

# Decision

The Committee agreed, subject to the inclusion of a post-meeting note, to approve the public minutes as a true record.

# 2. REVIEW OF ITEM 5, MINUTE OF THE MEETING OF 25 JUNE 2019

The Service Manager, Legal & Procurement, East Lothian Council, Mr Grilli explained that this part of the minute of June's meeting had been brought back to Committee because it should have read that the decision had been delegated to the Racecourse General Manager, the Racecourse Finance Manager, and the Depute Chief Executive, (Resources and People Services), East Lothian Council, in consultation with the Chair of MRAC. It was not competent to delegate to the Chair in consultation with Officers as had been minuted and approved.

### Decision

The Committee agreed to note the change to the minute of the meeting of 25 June 2019.

# 3. NOTING OF THE ANNOUCEMENT OF THE OUTCOME OF THE PROCUREMENT PROCESS

The Service Manager, Legal & Procurement, East Lothian Council, Mr Grilli announced that Chester Racecourse had been identified as the preferred tenderer in the procurement process, which would now enter a ten day standstill period. After this period, the implementation of the move to a third party operator would begin. Several issues would require consideration, including the TUPE. He added that Harper MacLeod would be supporting this process.

Mr Miller-Bakewell asked if all contracts were up to date. The Chair confirmed that she would be meeting the Racecourse General Manager in order to complete and sign off his contract, and that he would retain delegated authority to sign off the contracts of all other staff. She added that there were no outstanding, substantive issues regarding contracts, apart from the addition of a standard place of work clause which would be added to all contracts. Mr Farnsworth reported that this would provide security to Racecourse employees.

Mr Miller-Bakewell asked why Harper MacLeod had been engaged to assist in the TUPE process when the Racecourse had engaged Hunter Adams HR consultants in the past. Mr Grilli explained that TUPE was a legal process and it would be practical to ensure it was carried out according to statutory requirements. Councillor Currie added that TUPE was an important and laborious procedure, and engaging the services of Harper MacLeod would ensure nothing would be missed. He outlined that the agreements made via TUPE would remain in place until such time as a new contract was accepted by an employee.

The Chair mentioned that solicitors who had worked with the Racecourse in the past would not be involved in the TUPE, and that in discussion with the Racecourse's Trade Union representative it had been confirmed that some members of staff would require to meet in one-to-one meetings or in small groups. She added that she would remain part of the process but would need to be mindful of other commitments, and of the need for staff to feel supported through the TUPE.

Mr McCrorie added that the Committee should be made aware that the decision would also be taken to a full meeting of East Lothian Council for noting.

The Chair thanked those present for ensuring the identity of the preferred bidder had not entered the public domain before today's announcement.

### Decision

The Committee agreed to note the verbal report.

### 4. RACECOURSE ACCOUNTS

The Chair explained that the approval of the signed Racecourse accounts would be heard in public, and discussion of the Audit Report would take place as part of private business. She added that the Accounts had been signed, finalised and circulated, and Mr Farnsworth had nothing to add to what had been presented, although he was happy to take questions.

Mr Miller-Bakewell stated that members of the LRS had reservations and concerns over the conclusions of these accounts.

### Decision

The Committee agreed, with one abstention, to approve the final accounts.

### SUMMARY OF PROCEEDINGS – EXEMPT INFORMATION

The Chair informed the MRAC that they would exclude the public from the following business containing exempt information by virtue of paragraph 6 (information concerning the financial or business affairs of any particular person other than the Authority) of Schedule 7A of the Local Government (Scotland) Act 1973.

Sederunt: Miss Mackay left the meeting.

### 4. RACECOURSE AUDIT REPORT

The Racecourse Audit Report was approved with one abstention.

### 5. PRIVATE MINUTE OF MEETING ON 24 SEPTEMBER FOR APPROVAL

The minutes were approved as a true record with one abstention.



REPORT TO:	Musselburgh Racing Associated Committee	
MEETING DATE:	7 January 2020	
BY:	Racecourse Health & Safety Officer and General Manager	Z
SUBJECT:	Health & Safety Report	

### 1 PURPOSE

To advise the MRAC of Health and Safety Management at Musselburgh Racecourse.

### 2 **RECOMMENDATIONS**

2.1 The MRAC are asked to note the report.

### 3 BACKGROUND

- 3.1 HEALTH AND SAFETY DIARY DATES TO NOTE:
  - **21/10/19** A full medical Table Top Incident planning meeting held in the Lothian Suite at Musselburgh Racecourse. All relevant parties attended to exercise events and incidents that may occur during any given raceday
  - Health and Safety Representative Meetings have / are being held at Musselburgh Racecourse:

Attendees – Adam Nish – Caretaker / Philip Duncan – Operations Manager / Rory Innes – Track Manager / Elizabeth Allen – Office Manager / Steve Horlick – Health and Safety Advisor

### 22/01/19 – Hospitality Room Musselburgh Racecourse

### 23/10/19 – Hospitality Room Musselburgh Racecourse

**12/11/19** – Annual review of all racecourse risk assessments – Ongoing process to ensure all documentation is relevant, factual and appropriate.

 20/11/19 – Full internal racecourse management Major Incident Table Top Exercise meeting was held within the Lothian Suite at Musselburgh Racecourse. Outside parties from the Emergency Services attended. Police / Medical Services. Full scenario based exercise to review procedures and reactions to incidents that may occur on any raceday. The Emergency Services advise that they are moving away from rigid protocols and moving towards procedures, intended to allow a greater degree of common sense and flexibility to deal with emergency incidents.

• **11/12/19** - Annual Safety Advisory Group meeting to be held at the Police room, Penston House, MacMary Industrial Estate. Philip Duncan, Ops Manager and Steve Horlick, Racecourse Safety Officer to attend.

The Racecourse will present a proposal to the Group to consider Linkfield Road as a one-way system to improve the safety of the access and egress on Ladies Day.

- January 2020 All annual servicing and testing of services to commence in line with Safety Certificate requirements. Safety Certificate application to be made February 2020.
- January 2020 Annual Fire Risk Assessment to be carried out on all buildings of the racecourse.
- January 2020 All contractors' information letters to be reviewed by the end of March to ensure all contractors visiting the racecourse adhere to safety protocol at all times. The letter will also detail that individual contractors need to possess the correct and required documentation and insurances that are to be made available on request at any time by Musselburgh Racecourse.

### 3.2 STAFF TRAINING UPDATE

### **Training Requirements:**

 First Aid Training – A number of staff will be nominated to attend a First Aid course within January 2020. This will ensure that a nominated First Aid trained staff member is within each racecourse department at all times. Date to be completed March 31<sup>st</sup> 2020.

# 3.3 HEALTH AND SAFETY

### RACECOURSE NON RACEDAY ACTIVITY:

**Objective**: In order to fully maximise the use of the racecourse on non racedays as well as racedays, the Musselburgh Racecourse Management assessed it to be safe to organise non raceday events to be held on and within the racecourse boundaries.

Following the objections by Enjoy Leisure Ltd on a number of occasions to these events being held, it was agreed to contract an Independent Health and Safety Consultant to assess the issues raised to the non raceday events being held at regular times.

The Independent Consultant, Ethos Environmental Services, assessed in detail the following aspects:

- The risk at each individual golf hole 9 holes
- The trajectory of golf balls as they are hit from all areas of the golf course

• The inclusion of designated exclusion zones around certain holes that have been identified as the highest risk areas.

Their full report (available as a separate document – background paper 7.1) has assessed that the aforementioned non raceday activities/events can be held safely through management control measures and recognised safety procedures.

The existing Risk Assessments have been updated to include Ethos Environmental Services technical data, as stated above (see background paper 7.2). The control measures involving the exclusion zones at certain holes, have been included in the Risk Assessments.

### Conclusion:

It is assessed through Musselburgh Racecourse Management Risk Assessment processes and the report lodged by Ethos Environmental Services, that the planned events and activities on non racedays can be safely controlled and managed to create a safe environment. The risk to participants, staff, golfers and the general public can be controlled to an acceptable level.

# 3.4 CAPITAL EXPENSE UPDATE

### Desirable Future Capital Expenditure:

- Continuous maintenance on recognised safety issues throughout the site has taken place. The Main Stand Grandstand steppings have been inspected and repaired where necessary as well as the tarmac area and manhole covers in front of the Betting Shop.
- It has also been highlighted continuous repairs are required around the Parade Ring and the steppings as stated. Regular checks take place to ensure any issues that arise are dealt with quickly. Checks and remedial works required are documented through the Inspection Forms used on a racedy and non raceday.
- The surface around the grandstand is deteriorating. It will need attention as the deterioration will accelerate, especially during the winter months.

### 3.4 LEGISLATIVE CHANGES

No changes to report to affect this period. All new legislation has been issued on 1<sup>st</sup> October 2019. No relevant changes to affect the current situation.

### 3.5 ONGOING INDIVIDUAL HEALTH AND SAFETY ISSUES

**Claims** – There are currently no claims ongoing against the racecourse.

### 4 POLICY IMPLICATIONS

4.1 None.

# 5 INTEGRATED IMPACT ASSESSMENT

5.1 The subject of this report does not affect the wellbeing of the community or have a significant impact on equality, the environment or economy.

# 6 **RESOURCE IMPLICATIONS**


- 6.1 Financial none.
- 6.2 Personnel none.
- 6.3 Other none.

### 7 BACKGROUND PAPERS

- 7.1 Appendix 1: Ethos Env Independent Risk Assessment Report
- 7.2 Appendix 2: Risk Assessment example 1
- 7.3 Appendix 3: Risk Assessment example 2

AUTHOR'S NAME	Steve Horlick / Bill Farnsworth
DESIGNATION	Safety Officer / GM
CONTACT INFO	07912 343 131 / 07710536134
DATE	Wednesday, 18 December 2019

Appendix 1





ethosenvironmental

**TECHNICAL REPORT P7893** 

MUSSELBURGH RACECOURSE AND GOLF COURSE

BALL STRIKE RISK ASSESSMENT EXERCISE

**Prepared For** 

Musselburgh Racecourse Linkfield Road Musselburgh EH21 7RG

**Prepared By** 

ETHOS ENVIRONMENTAL LIMITED HEAD OFFICE Unit 16 Dumbryden Industrial Estate 32 Dumbryden Road EDINBURGH EH14 2AB

Tel: 0131 453 5111 E-mail: scott@et hosenvironmental.co.uk AUGUST 2019

P7893		Ethos Environmental Limited
Golf Risk Assessment	Page 1 of 31	Health and Safety Risk Assessment
Musselburgh Racecourse		August 2019

# QUALITY STATEMENT

<b>Project Ti</b>	Title Health and Safety Consultancy Project Number					
Document Title Golf Risk Ass			P7893			
		Golf Risk Assessment Report		Date of site	e work	Report Issue Date
			15/08/2019 27/11		27/11/2019	
Revision	Date Written	Filename	P7893 Golf Risk Assessment Report			
lssue: 1.2	24/09/19	Description	Amended version – issue with risk assessment diagrams		essment repaired and	
		Activity	Prepared By		Checked	Ву
		Name	Scott Carlin	Brian Gardner		rdner
	Signature	sQ	1	B	JR.	
Issue		Filename				
	and the second	Description		THE RATINEY		The second second
THE REAL PROPERTY OF	destill, side ide	Prepared By	d togoin a	Checked	Ву	
		Name				
		Signature	HALKS PL			

P7893		Ethos Environmental Limited
Golf Risk Assessment	Page 2 of 31	Health and Safety Risk Assessment
Musselburgh Racecourse		August 2019

# Contents

QUALITY STATEMENT
Contents
1.0 Introduction
2.0 Background
2.1 Golf Course
2.2 Musselburgh Racecourse
3.0 Risk Assessment
3.1 General6
3.2 Rationale for Risk Assessment
3.3 Hole Evaluation
Hole 17
Hole 2
Hole 3
Hole 4
Hole 5
Hole 6
Hole 7
Hole 8
Hole 9
3.4 Golf Course Good Practice
3.5 Racecourse Good Practice
4.0 Conclusions
Appendix 1: Layout of Golf Course11
Appendix 2: Golf Course Hole Information
Appendix 3: Average Shot Length
Appendix 4: Average Shot Distribution
Appendix 5: Evaluation of Hole Shot Spread20
Appendix 6: Elevated Risk of Offline Golf Balls
Appendix 7: Risk Assessment

P7893		Ethos Environmental Limited
Golf Risk Assessment	Page 3 of 31	Health and Safety Risk Assessment
Musselburgh Racecourse		August 2019

# 1.0 Introduction

At the request of Mr Bill Farnsworth, General Manager, Musselburgh Racecourse, a risk assessment exercise was undertaken to assess the risk of golfing activities on personnel involved with proposed non-race activities at the Musselburgh Racecourse.

The Musselburgh Racecourse surrounds the Musselburgh Old Course Golf Course, which is on land in the middle of the course.

This assessment was undertaken by Mr Scott Carlin TechlOSH, Senior Consultant, with Ethos Environmental Ltd. on 14<sup>th</sup> August 2019.

P7893		Ethos Environmental Limited
Golf Risk Assessment	Page 4 of 31	Health and Safety Risk Assessment
Musselburgh Racecourse		August 2019

# 2.0 Background

### 2.1 Golf Course

Musselburgh Links – The Old Golf Course is reputed to be the oldest in the world. It is located on "common good land<sup>1</sup>" in the centre of the Musselburgh Racecourse.

### 2.2 Musselburgh Racecourse

Musselburgh Racecourse is a horse racing venue located in the Millhill area of Musselburgh, East Lothian, close to the River Esk. It is the second biggest racecourse in Scotland.

The course offers both flat racing and National Hunt meetings (though it only introduced jumping in 1987) and is 2 km long. In the middle of the course is a nine-hole golf course, dating from at least 1672.

However, under Section 7 of the 2003 Act, this provision only applies when the recreation area in question is in use for that purpose (i.e. horse racing or as a golf course). Outwith these times the racecourse and golf course cannot prevent members of the public from taking access to the land.

P7893 Golf Risk Assessment		Ethos Environmental Limited	
	Page 5 of 31	Health and Safety Risk Assessment	
Musselburgh Racecourse		August 2019	

<sup>&</sup>lt;sup>1</sup> 'Common Good Land" is defined within the Land Reform (Scotland) Act 2003 (hereinafter referred to as the "the 2003 Act"). In terms of section 6(e) of the 2003 Act, access rights are not exercisable over land which has been developed or set out (i) as a sports or playing field; or (ii) for a particular recreational purpose. However, under Section 7 of the 2003 Act, this provision only applications the recreation are not exercised over the section is in the section of the 2003 Act.

# 3.0 Risk Assessment

### 3.1 General

It is the intention of Musselburgh Racecourse to hold other events, outwith the racing calendar such as school trips, sponsored walks and business events.

Currently, the golf course does not operate during racing meetings, as this would introduce an unacceptable level of risk to both the horses and the riders.

The land on which the Golf Course rests is "common good" land (see Ref 1 above) which allows the general public to access the land. It is not uncommon for the public to walk across the land on days when golf is operating and golfers must take due care, to ensure that members of the public are not injured by balls.

The course typically runs from a west to east direction and back again, with the outward holes on the south of the land and the inward across the north side. The holes run more or less parallel to the race circuit, with the inner jump circuit, closest to the golf course.

In any golf course, golfers are required to take due care and attention I order not to injure other golfers, greenkeepers or members of the public.

From the Racecourse point of view, the racecourse must also ensure that no members of the public enter the track area when horse racing is taking place.

Having additional members of the public occupying areas around the course will introduce an elevated risk of ball strikes, however this is primarily due to the fact that there are potentially more targets to hit, rather than an increase in offline golf shots.

### 3.2 Rationale for Risk Assessment

In order to evaluate the risk to persons occupying the racecourse when golfing activities are being undertaken, the following things were assessed.

- 1. Which Holes in the golf course present the most significant risk of an accidental ball strike injury.
- 2. The average distance of each hole and the average distance of each golf shot, given the anticipated club selection.
- 3. The average dispersion of an average male amateur golfer aiming for a 160 ft (48.7m) target.
- 4. The likelihood of offline shots reaching the racecourse and where.
- 5. Controls which can be implemented to further minimise residual risk.

This information was included in the final risk assessment document.

P7893		Ethos Environmental Limited
Golf Risk Assessment	Page 6 of 31	Health and Safety Risk Assessment
Musselburgh Racecourse		August 2019

### 3.3 Hole Evaluation

### Hole 1

Hole 1 is situated to the west of the golf course. The main tee (yellow) is situated close to the starter shed on the northwest of the site. The tee crosses the racecourse and the ball is played in a southerly direction, playing towards the west stand of the racecourse.

It is likely that golfers may use a driver at this hole in order to get closest to the flag. The prevailing wind is westerly and as such, players will need to contend with a cross wind across the hole, which will assist in keeping balls towards the golf course and away from the racecourse on the west side.

It was noted that in the average distribution on aiming from a 160yrd target, some balls were shore 100ft (30m) short and 100yrds (30m) wide.

Significantly overshooting the green may result on balls landing on the Racecourse, south of the green (45m from centre of green) or towards the stand to the south west of the site (50m from centre of green). It is understood that there are on occasions marquees erected on the internal side of the racecourse fence around Hole 1 green and parallel to Hole 2. This may also be at risk from overshooting (48m).

#### Hole 2

Hole 2 runs west to east on the south side of the golf course. This hole runs parallel to the start/finish straight of the racecourse. Although persons occupying the racecourse at the area close to the stands are likely to be unaffected by personnel teeing off from the yellow tees on this hole, there is a risk that wayward shots may find itself on the racecourse. It is unlikely that personnel parallel with the second tee are likely to be affected as most tee shots will begin in a straight line before veering off in either a *hook* or a *slice*.

The hole mostly affects the inner circuit of the course, which is used for jumps. It is possible that schools may occupy this part of the course for measuring the length, width and height of the course as part of a school exercise.

#### Hole 3

Hole 3 also runs west to east on the south side of the golf course. This hole runs parallel to the start/finish straight of the racecourse, although is orientated in a slight north easterly direction, directing it slightly away from the racecourse.

Again, persons occupying the racecourse at the area close to the stands are likely to be unaffected. It was noticed that during Ladies Day, a marquee is parallel to the tee of Hole 3, however, this is unlikely to be affected by wayward golf shots.

Personnel teeing off from the yellow tees on this hole, will be level with the middle of the start finish straight of the course. Personnel level with the Tee are not at risk from tee shots from the Hole 3 but may be affected by shots towards the green from Hole 2. There is a slight risk that balls may stray onto the inner circuit of the course parallel with the middle of the fairway.

P7893		Ethos Environmental Limited
Golf Risk Assessment	Page 7 of 31	Health and Safety Risk Assessment
Musselburgh Racecourse		August 2019

Hole 4 runs west to east also. It has the tee inside the track and the ball is played over the track to the green which sits beyond the racetracks easternmost point. Given that the golf course is closed during racing meets, it is highly unlikely that balls will interfere with activities being undertaken at the stand areas.

There is a high risk of ball strikes where balls are played over the course and personnel should not be allowed to walk over this location during shots being played. There is also a risk that balls may stray onto the starter position on the south east of the site.

#### Hole 5

Hole 5 runs from the southeast to the northwest. It is a Par 3, with the centre of the green resting approximately 55m from the side of the course. Given the distance of the green from the course, it is unlikely that balls will reach the racetrack or affect any activities being undertaken on the track.

#### Hole 6

Hole 6 runs from northeast to southwest. The green is close to the inner circuit of the track and there is a possibility that balls from this hole may overshoot onto the racetrack. Wayward shots from the tee are more likely to encroach onto the adjacent holes' fairways.

#### Hole 7

Hole 7 is unlikely to end up on the racecourse due to the design of the hole. The hole runs east to west and due to the fact that the hole is a Par 5 with a slight bend at around 170m, golfers are less likely to try to cut the dogleg, too deeply, if at all, for less experienced players.

There is a slight risk that the second shot played on this hole, may enter the racecourse as players aim slightly right to avoid a bunker hazard

#### Hole 8

Hole 8 is a Par 3 which runs in between Holes 9 and 2. It's is unlikely that a wayward shot would reach the track.

#### Hole 9

Hole 9 runs east to west close to the north side of the racecourse. and due to the fact that the hole is a Par 4 with a dog leg around 180m, golfers are less likely to try to cut the dogleg, too deeply, if at all, for less experienced players.

There is a risk that tee shots may enter the racecourse parallel with the fairway.

P7893		Ethos Environmental Limited
Golf Risk Assessment	Page 8 of 31	Health and Safety Risk Assessment
Musselburgh Racecourse		August 2019

# 3.4 Golf Course Good Practice

Most Golf Courses have specific hazard location concerning elevated potential of ball strikes. This is especially pertinent where a green lies close to the tee of the subsequent hole. Local rules may forbid players to play towards greens until other players have left the adjacent tee or similar.

In general, all golfers must be made aware of the "common good" status of the land and to watch for members of the public as well as other golfers, prior to taking a shot.

With regards to potential people on the racecourse, golfers must:

- Never play until personnel in front of you are out of range.
- Never play if you feel a person has encroached too much onto the line of your intended shot. Always ensure they move to a safer position before playing.
- Always shout "FORE" to warn others of stray shots heading in their direction.
- Never play shots if you cannot be certain the intended landing area is clear of other golfers, green staff or members of the public. Utilise playing partners to ensure you are safe and the intended landing area is clear.

These general rules should be adhered to as well as any local course rules. Additional rules pertaining to occupants of the racecourse may also need to be added.

### 3.5 Racecourse Good Practice

If the Racecourse is to allow personnel onto the racecourse when the golf course is in use, personnel should avoid the marked areas on the plans when the relevant holes are in use.

It is also essential that personnel occupying the racecourse are provided with a safety induction which includes the risk of ball strikes.

The induction should cover:

- 1. Areas of elevated risk, such as where balls are played over the course.
- 2. What to do in the event of hearing "Fore" (e.g. take evasive action by turning away from the direction of the shout and by covering your face and head with your arms).
- 3. Always be mindful of golfers in play and pause where there may be an encroachment into the line of the golfers play.
- 4. Always follow signs and follow steward's direction.
- 5. A presentation on the higher risk areas on the course.

It is essential that a "joined-up" approach is agreed when establishing a working set of rules for the racecourse and the golf course.

P7893		Ethos Environmental Limited
Golf Risk Assessment	Page 9 of 31	Health and Safety Risk Assessment
Musselburgh Racecourse		August 2019

# 4.0 Conclusions

Analysis of the distribution of golf shots for an average male amateur golfer and the typical distance of shots, suggests that the risk of ball strikes can be managed by:

- creating general exclusion zones within the racecourse which cannot be accessed when the particular holes are in use and
- controlling access through higher risk areas (e.g. areas where balls are played over the racecourse), by either a traffic light system or stewards on event days.

It is essential that the Racecourse and Golf Course come together to formulate a working set of rules that works for both parties, as inductions will need to be provided to personnel occupying the racecourse. Cards for the course may need to mention personnel on the racecourse.

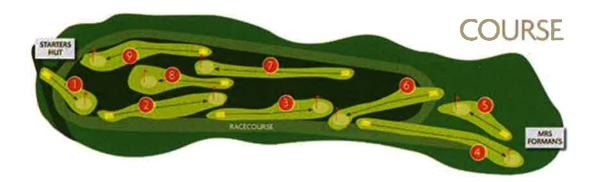
In general, the risks of ball strikes to personnel occupying the racecourse on golfing days can be adequately managed through controlling access to certain areas.

If it is seen that balls are routinely moving outwith the golf area onto the racecourse, then consideration should be given to the installation of appropriate fencing to control the offline shots. However, this will only be necessary where offline balls are routinely occurring and presenting an unacceptable level of risk.

The key issue is finding a solution that works for both the golf Course and the Racecourse. A safe solution can only be developed when both organisations are working together. Such cooperation will ensure that the land can be used more frequently and in general increase the amenity of the land for all parties.

P7893		Ethos Environmental Limited
Golf Risk Assessment	Page 10 of 31	Health and Safety Risk Assessment
Musselburgh Racecourse		August 2019

# Appendix 1: Layout of Golf Course



P7893		Ethos Environmental Limited
Golf Risk Assessment	Page 11 of 31	Health and Safety Risk Assessment
Musselburgh Racecourse		August 2019

### **1st Hole – The Short Hole**

Men's		
YELLOW	141 Yards, Par 3	the state of the s
WHITE	240 Yards, Par 3	
SI	17	
Ladies		
RED	142 Yards, Par 3	

This hole requires an accurate shot to what can be considered a well-defended green. You may experience some right to left cross winds, and due to the raised green, make sure you take enough club.

History Trivia: This hole was added in 1832, becoming the course's eighth hole at the time.

Men's		Constanting Astronomy
ELLOW	317 Yards, Par 4	- A- 10
NHITE	348 Yards, Par 4	
51	15	
adies.		THE REAL POINT OF THE POINT
ED	332 Yards, par 4	the second s
51	9	

# 2nd Hole – The Graves

Beware of the two hidden bunkers on this hole. They are approximately, three quarters of the way down the fairway!

History Trivia: It has been suggested that this may have been a burial ground for soldiers who died at the Battle of Pinkie in 1547. They were buried on Musselburgh Links to discourage golfers from playing there, as golf was frowned upon at that time.

P7893		Ethos Environmental Limited
Golf Risk Assessment	Page 12 of 31	Health and Safety Risk Assessment
Musselburgh Racecourse		August 2019

### **3rd Hole – Barracks Entry**

Men's		the state of the s
YELLOW	298 Yards, Par 4	Contrada total and
WHITE	357 Yards, par 4	the second s
SI	3	
Ladies		
RED	313 yards, par 4	
SI	11	

This is a tricky par 4. With heavy gorse bushing on the left and the racetrack on the right, it's important to get a clean drive. There are also a few bunkers down the fairway, just to catch you out!

History Trivia: This hole is called Barracks Entry due to it being opposite the road leading to the barracks in Pinkie Road.

#### 4th Hole – Mrs Forman's

Men's		
YELLOW	412 Yards, par 4 431 Yards, par 4	The second s
SI	1	
Ladies RED	322 Yards, Par 4	and the second s
SI	1	

With a difficult semi-blind tee shot, and an awkward approach Mrs Forman's is another hard par 4 to be aware of. The green is a great example of a traditional putting area, meaning there are often few straight putts.

History Trivia: This was a most popular resting point on the course and drinks used to be served to the golfers through a window adjacent to the green.

P7893		Ethos Environmental Limited
Golf Risk Assessment	Page 13 of 31	Health and Safety Risk Assessment
Musselburgh Racecourse		August 2019

### 5th Hole – The Sea Hole

Men's		
YELLOW	167 yards, par 3	
WHITE	183 yards, par 3	No. of Concession, name of Concession, or other Distances of Concession, o
SI	11	and the second sec
Ladies		
RED	177 Yards, par 3	
SI	17	

A lovely but tricky par 3, due to the numerous bunkers which protect the green.

History Trivia: This hole has been copied and incorporated in many courses (more than any other hole on the Links) with sleepers protecting the green.

### 6th Hole – The Table

Men's		
YELLOW WHITE SI Ladies	316 Yards, par 4 326 Yards, par 4 9	Contraction in
RED SI	321 Yards, par 4 5	6 2

The 6th is a great hole, offering stunning views of Arthur's Seat. The recommended line of this hole is down the left side of the fairway, which will give you a straight shot onto the green.

History Trivia: The formidable "Pandy" (a euphemism for pandemonium bunker). Willie Park Junior used to enjoy playing this hole as he was a long hitter and could easily carry a "Pandy" bunker and he normally played his second to the foot of the table plateau green.

P7893		Ethos Environmental Limited
Golf Risk Assessment	Page 14 of 31	Health and Safety Risk Assessment
Musselburgh Racecourse		August 2019

### 7th Hole - The Bathing Coach

This hole provides the best opportunity for a birdie. The wind can play a big factor in this hole, so be mindful of your approach and certainly try and avoid the bunkers. The green is very large and can make for having some awkward pin positions, so your putting technique can be put to the test.

History Trivia: This hole received its name because a bathing coach stood near to the green for many years.

#### 8th Hole - Hole Across

Men's		AND IL IN THE OWNER
YELLOW	220 Yards, par 3	- the second second
WHITE	240 Yards, par 3	and the second se
SI	5	A REAL PROPERTY AND A REAL PROPERTY AND A REAL PROPERTY AND A REAL PROPERTY A REAL PRO
Ladies		Sector Contractor of the Contractor
RED	229 Yards, par 4	
SI	7	All and the second s

Another tricky par 3 to master. The hole is slightly uphill and tee shots are often going into a prevailing wind.

**History Trivia:** This hole was previously the ninth hole and was added in 1870 in preparation for the course holding the Open Championships.

P7893		Ethos Environmental Limited
Golf Risk Assessment	Page 15 of 31	Health and Safety Risk Assessment
Musselburgh Racecourse		August 2019

### 9th Hole - The Gas

Men's		
YELLOW	340 Yards, par 4	
WHITE	364 Yards, par 4	
il	7	
adies		
ED	357 Yards, par 4	
51	15	

The 9th, called The Gas Hole is another bunker favourite with nine bunkers in total and long rough siding the fairway for good measure.

History Trivia: History Trivia: This hole was so called due to the gasworks being situated behind the green.

P7893		Ethos Environmental Limited
Golf Risk Assessment	Page 16 of 31	Health and Safety Risk Assessment
Musselburgh Racecourse		August 2019

# Appendix 3: Average Shot Length

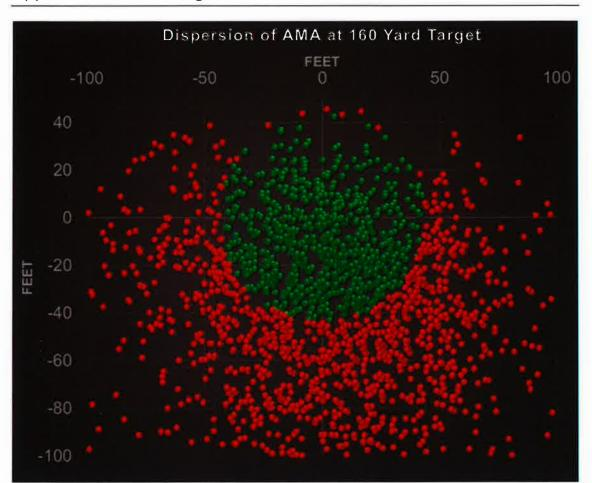
Club	Men's Average Distance (yds)	Women's Average Distance (yds)	Men's Average Distance (m)	Women's Average Distance (m)
Driver	230	200	210	183
3-wood	210	180	192	165
2-iron	190	170	174	155
3-iron	180	160	165	146
4-iron	170	150	155	137
5-iron	160	140	146	128
6-iron	150	130	137	119
7-iron	140	120	128	110
8-iron	130	110	119	101
9-iron	120	100	110	91
Pitching wedge	110	90	101	82
Sand wedge	90	80	82	73
Lob wedge	65	6	59	5

# Table A3.1: Average Shot Distances by Club for Men and Women

P7893		Ethos Environmental Limited
Golf Risk Assessment	Page 17 of 31	Health and Safety Risk Assessment
Musselburgh Racecourse		August 2019

Club	Loft (degrees)	Distance for men (metres)		Distance	for women	(metres)	
cius cont (negrees)		Short	Mid	Long	Short	Mid	Long
Driver	8 - 13	183	210	229	119	147	183
2-wood	12 - 15	175	201	219	114	141	175
3-wood	12 - 17	172	197	214	111	138	172
4-wood	15 - 19	160	183	199	104	128	160
5-wood	19 - 21	156	178	194	101	125	156
6-wood	21 - 23	148	169	184	96	119	148
7-wood	23 - 25	140	160	174	91	112	140
8-wood	25 - 27	132	151	164	85	106	132
9-wood	26 - 28	120	137	150	78	96	120
1-iron	15 - 18	162	197	221	99	127	162
2-iron	18 - 20	147	178	200	90	116	147
3-iron	21 - 24	136	165	185	83	107	136
4-iron	25 - 28	128	155	175	78	101	128
5-iron	28 - 32	121	146	165	73	95	121
6-iron	32 - 36	113	137	154	69	89	113
7-iron	36 - 40	106	128	144	64	83	106
8-iron	40 - 44	98	119	134	60	77	98
9-iron	45 - 48	87	105	118	53	68	87
Pitching wedge	48 - 52	79	96	108	48	62	79
Gap wedge	52 - 54	72	87	98	44	56	72
Sand wedge	54 - 58	60	73	82	37	47	60
Lob wedge	58 - 62	53	64	72	32	42	53

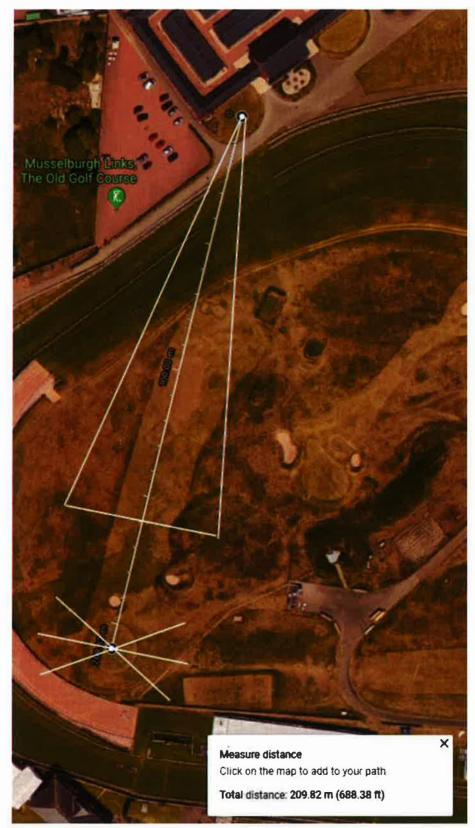
P7893		Ethos Environmental Limited
Golf Risk Assessment	Page 18 of 31	Health and Safety Risk Assessment
Musselburgh Racecourse		August 2019





<sup>2</sup> From Blog.trackmangolf.com		
P7893		Ethos Environmental Limited
Golf Risk Assessment	Page 19 of 31	Health and Safety Risk Assessment
Musselburgh Racecourse		August 2019

P7893		Ethos Environmental Limited
Golf Risk Assessment	Page 20 of 31	Health and Safety Risk Assessment
Musselburgh Racecourse		August 2019




P7893		Ethos Environmental Limited
Golf Risk Assessment	Page 21 of 31	Health and Safety Risk Assessment
Musselburgh Racecourse		August 2019



Hole 2

P7893	Page 22 of 31	Ethos Environmental Limited
Golf Risk Assessment		Health and Safety Risk Assessment
Musselburgh Racecourse		August 2019




P7893	Page 23 of 31	Ethos Environmental Limited
Golf Risk Assessment		Health and Safety Risk Assessment
Musselburgh Racecourse		August 2019




P7893		Ethos Environmental Limited
Golf Risk Assessment	Page 24 of 31	Health and Safety Risk Assessment
Musselburgh Racecourse		August 2019



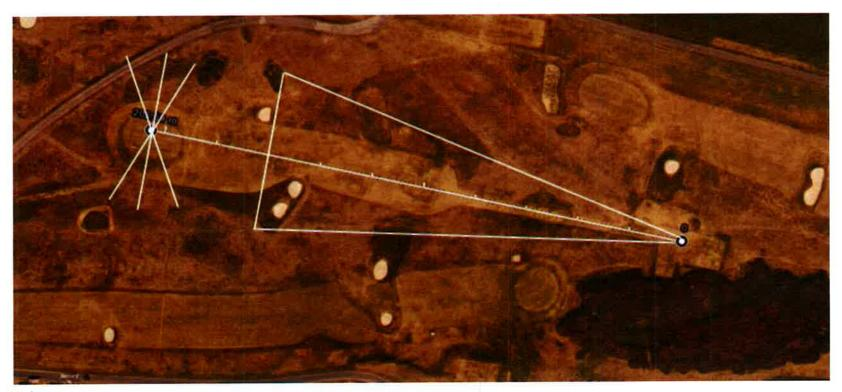
P7893		Ethos Environmental Limited
Golf Risk Assessment	Page 25 of 31	Health and Safety Risk Assessment
Musselburgh Racecourse		August 2019



P7893		Ethos Environmental Limited	
Golf Risk Assessment	Page 26 of 31	Health and Safety Risk Assessmen	
Musselburgh Racecourse		August 2019	

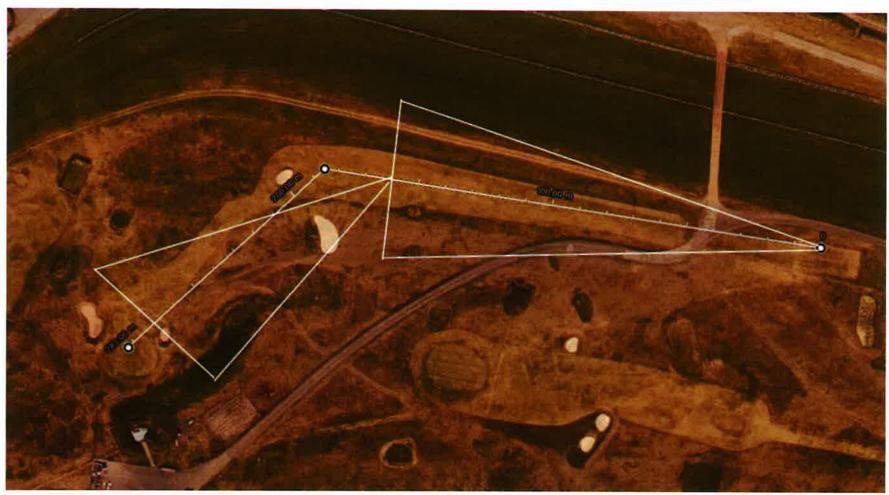


P7893		Ethos Environmental Limited
Golf Risk Assessment	Page 27 of 31	Health and Safety Risk Assessment
Musselburgh Racecourse		August 2019




Hole 8

P7893		Ethos Environmental Limite		
Golf Risk Assessment	Page 28 of 31	Health and Safety Risk Assessment		
Musselburgh Racecourse	_	August 2019		



P7893		Ethos Environmental Limited
Golf Risk Assessment	Page 29 of 31	Health and Safety Risk Assessment
Musselburgh Racecourse		August 2019

# Appendix 6: Elevated Risk of Offline Golf Balls



P7893		Ethos Environmental Limited
Golf Risk Assessment	Page 30 of 31	Health and Safety Risk Assessment
Musselburgh Racecourse		August 2019

Appendix 7: Risk Assessment

P7893		Ethos Environmental Limited
Golf Risk Assessment	Page 31 of 31	Health and Safety Risk Assessment
Musselburgh Racecourse		August 2019

.

#### Organisation name: MUSSELBURGH RACECOURSE

#### RISK ASSESSMENT REF NUMBER : 0132 – SCHOOL CHILDREN PHOTO SHOOT

What/Where are the hazards?	Who might be harmed and how?	What are you already doing?	Do you need to do anything else to manage this risk?	Action by whom?	Action by when?	Completion Date
The hazard: School children in close proximity to a pony for a photo shoot. The photo shoot will take place on the racecourse track and within the racecourse Parade Ring	Collison with the children and the pony Risk of injury RISK LEVEL : LOW	The school children will be accompanied at all times. The Supervisors will be: 3 x Racecourse employees Qualified Nursery Supervisors The pony will be under control at all times and led by an experienced / competent person. The children will be kept within a safe distance from the pony at all tims.	Continued supervision throughout the event by experienced persons form the racecourse and continuous supervision by the Nursery Supervisors of the children	Nursery Supervisors Musselburgh Racecourse Managers	26/02/18	To be used for further photo shoots

### Organisation name: MUSSELBURGH RACECOURSE

#### RISK ASSESSMENT REF NUMBER : 0133

What/Where are the hazards?	Who might be harmed and how?	Control Measures Required	Do you need to do anything else to manage this risk?	Action by whom?	Action by when?	Completion Date
School children and teachers/supervisors visiting Musselburgh Racecourse for various activities All areas throughout the racecourse site Preparations maybe taking place for the staging of the racecourse racedays	School children / teachers / supervisors Collision with vehicles Collison with golf playing within the centre part of the racecourse RISK LEVEL – LOW/MEDIUM	Teachers / supervisors of school children visiting to be briefed of the possibility of vehicle movement throughout the racecourse site Teachers / supervisors of school children visiting of the golf activity within the centre part of the racecourse Groups of children to be under supervision at all times Teachers / supervisors of school children visiting to be instructed to remain within the confines of the racecourse and not to enter the golf course at any time Signage in place to warn of vehicle movement throughout the racecourse Musselburgh racecourse to inform the golf course management of times and activities of school children groups on site and to receive recognition of the visit notification Teachers / Supervisors of school children to sign to state they have received risk assessment and have been briefed on the above points When the children group are being taken onto the racecourse track the teachers will be responsible for monitoring the golfing activity at that time. if it is deemed appropriate, the teachers will keep the children off the racecourse track until it is clear to proceed or liaise with the golfers in that vicinity to stop playing until the children s exercise is complete and clear.	All relevant parties are committed to ensuring that the children s activities are conducted in the safest environment within all reasonable means. Ladies Day/Premier Days racing preparation	Racecourse management School children teachers / supervisors Ops Manager Golf course management	21/05/18 Reviewed at Quarterly Health and Safety Meetings Updated : 04/12/19	Reviewed bt Independent Health and Safety Consultant Report received December 2019 to state control measures will be place Racecourse Risk assessments to be used in conjunction of the stated report
	1	45	1	1	1	1

What/Where are the hazards?	Who might be harmed and how?	Control Measures Required	Do you need to do anything else to manage this risk?	Action by whom?	Action by when?	Completion Date
		<ul> <li>There will be a minimum of 2 teachers at all times with the group who will be radio communication with each other with one of the teacher located on the 2<sup>nd</sup> tee.in order to communicate with oncoming golfers.</li> <li>The teachers will be wearing high viz to identify them as supervisors of the children.</li> <li>There will be an exclusion zones noominated around specific hole that will be briefed to the School teachers before the event.</li> <li>Golfers will be warned as to the proximity of school children .</li> <li>Racecourse staff member to be in radio contact with the School children at all times</li> </ul>				
		46				



REPORT TO:	The Musselburgh Racing Associated Committee
MEETING DATE:	7 January 2020
BY:	Senior Operations and Commercial Manager
SUBJECT:	Operations and Commercial Report

# 3

#### 1 PURPOSE

1.1 To update the Committee on the commercial and operational performance of the Racecourse for 2019/20

#### 2 **RECOMMENDATIONS**

2.1 The Committee are asked to note the report.

#### 3 BACKGROUND

#### **Highlights**

#### Awards

- 3.1 Musselburgh Racecourse was shortlisted in four categories in the recent Racecourse Association Showcase Awards. The categories were for best Marketing Campaign (Easter Saturday), Best Event (New Years Day), Best Owners Experience and best innovative idea (Yurts on NYD).
- 3.2 The Racecourse was successful in winning The Best Owners Experience, beating tough competition from Ayr, Bangor, Haydock and Newbury Racecourse. The racecourse also collected Customer Experience accolades for Lovely Loos and Best Café/casual dining experience, which recognised the quality of our Harris Tweed Bistro.
- 3.3 Heritage Portfolio has also had success at the National Racecourse Catering Awards, collecting four awards including Best Fine Dining Experience and Lifetime achievement award for Doreen Hedley, who runs and hosts The Harris Tweed Bistro.

#### Sunday 29 September – The Honest Toun Family Raceday

3.4 Renamed The Honest Toun Family Day (previously Supporting your Services Raceday) this day was aimed at our local community, with entertainments and activities designed to be relevant for all ages. To welcome as many local racegoers as possible we worked in partnership with sponsors Virgin Media to distribute over 500 free tickets, to community groups, local residents, charities that we have supported throughout the year and local schools. Attendance for

this day grew by over 500 people (total 3023) with the budgeted income exceeded by £5,000.

#### **New Years Day**

3.5 A verbal update on New Years Day will be provided at the meeting.

#### Easter Saturday 2020

3.6 Betway has confirmed that they wish to sponsor Easter Saturday in addition to their New Year's Day commitment. A fee of has been agreed. With very little interest from other bookmakers or businesses outside of Racing we are pleased to have secured this deal. Discussions are currently taking place to finalise the contract.

#### 4 POLICY IMPLICATIONS

4.1 None.

#### 5 INTEGRATED IMPACT ASSESSMENT

5.1 The subject of this report does not affect the wellbeing of the community or have a significant impact on equality, the environment or economy.

#### 6 **RESOURCE IMPLICATIONS**

6.1 None.

#### 7 BACKGROUND PAPERS

7.1 None.

AUTHOR'S NAME	Sarah Montgomery
DESIGNATION	Senior Operations and Commercial Manager
CONTACT INFO	07796314733
DATE	5 December 2019



REPORT TO:	The Musselburgh Racing Associated Committee
MEETING DATE:	7 January 2020
BY:	General Manager
SUBJECT:	General Manager's Report

#### 1 PURPOSE

1.1 To provide the MRAC with an update on the general management of the Racecourse and any matters requiring the attention of the MRAC

#### 2 **RECOMMENDATIONS**

- 2.1 The MRAC is asked to note the outcome of the 2015 Rates Appeal process
- 2.2 The MRAC to consider the quotes for re-surfacing the grandstand area and the racecourse access road
- 2.3 The MRAC to consider if it wishes to give notice to Heritage Portfolio Ltd (HPL) and Heineken UK Ltd (HUK) by 31<sup>st</sup> December if it wishes to end these existing supplier arrangements on 31<sup>st</sup> March 2020.
- 2.4 The MRAC acknowledge the complaints received about the Stables café and support the transfer of the Stables Café to the new operator
- 2.5 The MRAC is asked to note that the employment tribunal to hear the claim has been postponed to March 2020. ET Scotland have been asked to allocate 5 days for the hearing.

#### 3 BACKGROUND

3.1 Rates Appeal – Colliers did an excellent job in negotiating a reduced rateable value for the period 2017 to 2022 from £155k to £135k. The new RV appears to be accurate and correlates with Savills independent rent valuation,

Please see the savings, which are detailed in the background paper 7.1

3.2 Re-surfacing - The tarmac around the grandstand has deteriorated significantly in the past 9 months. We have surveyed the area and have issued an initiation to tender. We have asked for quotes by 7 January 2020. It is recommended that the MRAC carry out the necessary repairs so that the new operator takes over the Racecourse in a satisfactory and safe condition. The racecourse access road is deteriorating and the cost of maintenance is increasing. It is recommended that the MRAC tarmac the remainder of the access road.

- 3.3 HPL and HUK each contract requires a three-month notice period to end on 31<sup>st</sup> March 2020. If notice is not given, the HPL contract will continue to 31<sup>st</sup> March 2023 and HUK to 2022.
- 3.4 We continue to receive negative feedback about the level of service Stable Staff are receiving in the Stables Café, especially now that the weather is wetter and cold and the days are shorter. The GM has raised the matter with the Chair. The Racecourse Executive believe that the new operator is best placed to operate the Stables Café on Racedays and would like the MRAC to support this position.

#### 4 POLICY IMPLICATIONS

4.1 None.

#### 5 INTEGRATED IMPACT ASSESSMENT

5.1 The subject of this report does not affect the wellbeing of the community or have a significant impact on equality, the environment or economy.

#### 6 **RESOURCE IMPLICATIONS**

- 6.1 Financial the financial implications of the repairs to the grandstand surface
- 6.2 Personnel see above.
- 6.3 Other none.

#### 7 BACKGROUND PAPERS

7.1 Appendix 1: Musselburgh Racecourse Project Savings – 2017 Reval

AUTHOR'S NAME	Bill Farnsworth
DESIGNATION	General Manager
CONTACT INFO	Tel 07710 536 134
DATE	Wednesday, 18 December 2019

# **Business Rates Liability and Savings 2017 Roll**

Scottish Racing Marketing Ltd

lusselburgh Racecourse, 3 Millhill, Musselburgh, East Lothian, EH21 7RG

R	ate Per	iod		Original Liability at RV 155,000	Revised Liability at RV 135,000	Saving
					wef 01-04-17	
01-04-17	to	31-03-18		76,260.00	66,420.00	9,840.00
01-04-18	to	31-03-19		78,430.00	68,310.00	10,120.00
01-04-19	to	31-03-20		79,980.00	69,660.00	10,320.00
01-04-20	to	31-03-21	е	82,305.00	71,685.00	10,620.00
01-04-21	to	31-03-22	е	84,630.00	73,710.00	10,920.00
TOTAL SAVI 'e' indicates t		to 31/03/22 lity is estimate	əd			51,820.00

Prepared by

**Colliers International** 



REPORT TO:	The Musselburgh Racing Associated Committee
MEETING DATE:	7 January 2020
BY:	General Manager & Financial Manager
SUBJECT:	Finance Report

#### 1 PURPOSE

1.1 To update the Committee on the profit/loss forecast for the full year from 1<sup>st</sup> April 2019 to 31<sup>st</sup> March 2020.

#### 2 **RECOMMENDATIONS**

2.1 The Committee are asked to note and approve the financial performance to date for the full year from 1<sup>st</sup> April 2019 to 31<sup>st</sup> March 2020. Please refer to background papers 7.1 and 7.2.

#### 3 BACKGROUND

#### 3.1 Profit/Loss Financial Year 2019/20

- 28 fixtures budgeted in 2019-20 compared to 27 fixtures staged in the previous year.
- 27 fixtures forecast due to the loss of a jump fixture in February 2020 following the BHA fixture allocation process, which was completed in July 2019.
- Extra Fixtures one
- Abandonments one
- Forecast Profit/Loss is a Profit of £120,438, which is up by £47,841 on budget (and up £73,491 on the previous year)
- Forecast Expenditure (after grants and disposals) on Essential Maintenance and Capex Development Programmes is £10,034, which is on the budget
- Forecast Expenditure on non-recurring, unbudgeted exceptional costs (Legal Fees etc.) is £43,274
- The net cash inflow/outflow for the year is a £65,130
- Loans (Levy Board) received in the year will be £0k
- Loans repaid in the year will be £0k
- Opening balance sheet position on 1<sup>st</sup> April 2019 was a deficit of £149,600

- Closing balance sheet position before Expenditure on Exceptional Costs on 31<sup>st</sup> March 2020 is forecast to be a deficit of £39,196
- Closing balance sheet position on 31<sup>st</sup> March 2020 after additional expenditure on exceptional costs associated with the tender process and legal fees is forecast to be a deficit of £45,274
- Closing balance sheet position on 31<sup>st</sup> March 2020 after the sale of assets including equipment, machinery, fixtures and fittings is forecast to be £65,530

#### **Commentary**

#### Media Rights

3.2 We originally budgeted a reduction of £192k in media rights income. On the advice of RMG, this was reduced by £100k to £92k because betting shops were closing at a slower rate than was forecast. Unfortunately, betting shop closures accelerated in September and RMG re-instated their original forecast. Fortunately, Musselburgh is performing well on runners and betting TO so we forecast the reduction to be closer to £100k for the year as opposed to the original forecast of £192k

#### **Operating Profit**

3.3 At an operating level, the Racecourse has performed very well in 2019-20 with admission revenue forecast to be up by £97,926. Raceday profit, despite abandoning a profitable fixture is forecast to be up by £86,068

#### 4 POLICY IMPLICATIONS

4.1 None.

#### 5 INTEGRATED IMPACT ASSESSMENT

5.1 The subject of this report does not affect the wellbeing of the community or have a significant impact on equality, the environment or community.

#### 6 **RESOURCE IMPLICATIONS**

- 6.1 Financial none.
- 6.2 Personnel none.
- 6.3 Other none.

#### 7 BACKGROUND PAPERS

- 7.1 Appendix 1: 2019-20 MRC Annual Management Accounts
- 7.2 Appendix 2: Financial summary 2019-20

AUTHOR'S NAME	Bill Farnsworth
DESIGNATION	General Manager
CONTACT INFO	0131 6652859 / 07710 536 134
DATE	Wednesday, 18 December 2019

# MUSSELBURGH RACING ASSOCIATED COMMITTEE 2019-20 MRC ANNUAL MANAGEMENT ACCOUNTS

1

Actual 26 Race Days 4 extra 5 abandone		Budget	Forecast
A ovtra 5 abandone		28 Race Days	28 Race Days
- unua u abanuone	d		
2018/19		2019/20	2019/20
3		£	£
	Race Day Income :-		
798,351	Admissions	790,250	888,176
37,459	Racecards	40,715	36,830
47,380	Annual Members Sub Fees	48,000	38,880
82,111 2,190,696	Bookmakers SIS LBO License Fee Per Race	84,830	79,349 2,107,159
692,059	RMG Media Rights License Fee	729,884	705,033
3,682	Totepool Commission	0	03,033
16,423	Betting Shop Income	11,990	18,256
99,901	Catering Commission	101,404	107,458
453,941	Corporate Hospitality	407,163	431,452
247,197	Sponsors	258,796	223,123
0	HBLB Appearance Money	0	0
90,000	HBLB Fix Incentive Scheme	79,000	73,000
335,022	HBLB Integrity Grant (Fieldforce/camera)	359,492	337,281
0	Share of sale/claims	0	0
25,000	Contribution to fixture swaps	35,000	25,000
5,119,222	Total Race Day Income	4,855,964	5,070,997
	Race Day Expenditure:-		
33,413	Officials	36,620	37,375
50,331	Owners & Trainers (catering etc)	50,000	57,848
103,866	Race Day Staff	104,750	108,473
169,369	Maintenance Track and Grounds	134,100	145,382
96,966	Stables and Accommodation	114,000	104,488
72,483 261,859	Racecards Corp Hosp (Catering/Marquees etc)	80,054	75,844 250,496
39,329	Sponsorship (Barners/ BTO )	234,861 36,400	36,769
28,286	Marketing	44,400	32,066
153,155	Advertising	132,695	141,044
116,180	Police and Security	104,200	135,525
62,975	Starting Stalls	68,000	72,250
35,129	Racetech Photofinish/Public Address/Timing	38,800	36,862
120,046	Medical / Vets Costs	124,700	121,446
131,898	BHA Fixture Licence Fee	127,320	125,390
0	BHA Appearance Money Payments	0	0
295,531	BHA Fixture Fees (Fieldforce etc)	315,620	295,977
119,526	Racetech TV coverage (integrity and cctv)	119,266	111,336
121,500	Development Race Fund Contribution	64,500	49,500
478,353	Operational Costs ( Marquees, Toilets Big Screen etc )	385,379	451,189
	Total Race Day Expenditure	2,315,665	2,389,260
2,490,195		2,010,000	
	Total Profit Race Days (before Prize Money)		
2,490,195	Total Profit Race Days (before Prize Money)	2,540,299	2,681,737
2,629,027	Prize Money Income	2,540,299	2,681,737
<b>2,629,027</b> 468,216	Prize Money Income HBLB Basic Rate	<b>2,540,299</b> 544,916	<b>2,681,737</b> 530,437
<b>2,629,027</b> 468,216 0	Prize Money Income HBLB Basic Rate Winter Jump Payments	2,540,299 544,916 0	<b>2,681,737</b> 530,437 0
<b>2,629,027</b> 468,216 0 0	Prize Money Income HBLB Basic Rate Winter Jump Payments Prize Money Grants (e.g. Sunday Payment)	2,540,299 544,916 0 5,000	<b>2,681,737</b> 530,437 0 5,000
<b>2,629,027</b> 468,216 0	Prize Money Income HBLB Basic Rate Winter Jump Payments	2,540,299 544,916 0 5,000 302,484	<b>2,681,737</b> 530,437 0 5,000 267,234
<b>2,629,027</b> 468,216 0 0 134,820	Prize Money Income HBLB Basic Rate Winter Jump Payments Prize Money Grants (e.g. Sunday Payment) Race Incentive Funding (RIF)	2,540,299 544,916 0 5,000	<b>2,681,737</b> 530,437 0 5,000 257,234 145,959
2,629,027 468,216 0 0 134,820 122,786 725,822	Prize Money Income HBLB Basic Rate Winter Jump Payments Prize Money Grants (e.g. Sunday Payment) Race Incentive Funding (RIF) Total Others/ Entry Fees Total	2,540,299 544,916 0 5,000 302,484 131,184 983,564	<b>2,681,737</b> 530,437 0 5,000 257,234 145,959 938,630
2,629,027 468,216 0 0 134,820 122,786 725,822 1,720,757	Prize Money Income HBLB Basic Rate Winter Jump Payments Prize Money Grants (e.g. Sunday Payment) Race Incentive Funding (RIF) Total Others/ Entry Fees Total Total Prize Money Expenditure	2,540,299 544,916 0 5,000 302,484 131,184 983,564 1,951,061	<b>2,681,737</b> 530,437 0 5,000 257,234 145,959 938,630 1,961,497
2,629,027 468,216 0 0 134,820 122,786 725,822	Prize Money Income HBLB Basic Rate Winter Jump Payments Prize Money Grants (e.g. Sunday Payment) Race Incentive Funding (RIF) Total Others/ Entry Fees Total	2,540,299 544,916 0 5,000 302,484 131,184 983,564	<b>2,681,737</b> 530,437 0 5,000 257,234 145,959 938,630
2,629,027 468,216 0 0 134,820 122,786 725,822 1,720,757 994,935	Prize Money Income HBLB Basic Rate Winter Jump Payments Prize Money Grants (e.g. Sunday Payment) Race Incentive Funding (RIF) Total Others/ Entry Fees Total Total Prize Money Expenditure Total Cost Prize Money to MRC	2,540,299 544,916 0 5,000 302,464 131,184 983,564 1,951,061 967,497	2,681,737 530,437 0 5,000 257,234 145,959 938,630 1,961,497 1,022,867
2,629,027 468,216 0 0 134,820 122,786 725,822 1,720,757	Prize Money Income HBLB Basic Rate Winter Jump Payments Prize Money Grants (e.g. Sunday Payment) Race Incentive Funding (RIF) Total Others/ Entry Fees Total Total Prize Money Expenditure	2,540,299 544,916 0 5,000 302,484 131,184 983,564 1,951,061	<b>2,681,737</b> 530,437 0 5,000 257,234 145,959 938,630 1,961,497
2,629,027 468,216 0 0 134,820 122,786 725,822 1,720,757 994,935 1,634,092	Prize Money Income HBLB Basic Rate Winter Jump Payments Prize Money Grants (e.g. Sunday Payment) Race Incentive Funding (RIF) Total Others/ Entry Fees Total Total Prize Money Expenditure Total Cost Prize Money to MRC Total Profit Race Days (after PM) (pages 3 & 4)	2,540,299 544,916 0 5,000 302,464 131,184 983,564 1,951,061 967,497 1,572,802	2,681,737 530,437 0 5,000 257,234 145,959 938,630 1,961,497 1,022,867 1,658,870
2,629,027 468,216 0 0 134,820 122,786 725,822 1,720,757 994,935	Prize Money Income HBLB Basic Rate Winter Jump Payments Prize Money Grants (e.g. Sunday Payment) Race Incentive Funding (RIF) Total Others/ Entry Fees Total Total Prize Money Expenditure Total Cost Prize Money to MRC Total Profit Race Days (after PM) (pages 3 & 4) Add:- Total Fixed Income (page 2)	2,540,299 544,916 0 5,000 302,464 131,184 983,564 1,951,061 967,497	2,681,737 530,437 0 5,000 257,234 145,959 938,630 1,961,497 1,022,867
2,629,027 468,216 0 134,820 122,786 725,822 1,720,757 994,935 1,634,092 240,653	Prize Money Income HBLB Basic Rate Winter Jump Payments Prize Money Grants (e.g. Sunday Payment) Race Incentive Funding (RIF) Total Others/ Entry Fees Total Total Prize Money Expenditure Total Cost Prize Money to MRC Total Profit Race Days (after PM) (pages 3 & 4) Add:- Total Fixed Income (page 2) Deduct:-	2,540,299 544,916 0 5,000 302,484 131,184 983,564 1,951,061 967,497 1,572,802 157,595	2,681,737 530,437 0 5,000 257,234 145,959 938,630 1,961,497 1,022,867 1,658,870 175,826
2,629,027 468,216 0 134,820 122,786 725,822 1,720,757 994,935 1,634,092 240,653 1,827,798	Prize Money Income HBLB Basic Rate Winter Jump Payments Prize Money Grants (e.g. Sunday Payment) Race Incentive Funding (RIF) Total Others/ Entry Fees Total Total Prize Money Expenditure Total Cost Prize Money to MRC Total Profit Race Days (after PM) (pages 3 & 4) Add:- Total Fixed Income (page 2) Deduct:- Total Fixed Expenditure (page 2)	2,540,299 544,916 0 5,000 302,484 131,184 983,564 1,951,061 967,497 1,572,802 157,595 1,657,800	2,681,737 530,437 0 5,000 257,234 145,959 938,630 1,961,497 1,022,867 1,658,870 175,826 1,714,258
2,629,027 468,216 0 134,820 122,786 725,822 1,720,757 994,935 1,634,092 240,653	Prize Money Income HBLB Basic Rate Winter Jump Payments Prize Money Grants (e.g. Sunday Payment) Race Incentive Funding (RIF) Total Others/ Entry Fees Total Total Prize Money Expenditure Total Cost Prize Money to MRC Total Profit Race Days (after PM) (pages 3 & 4) Add:- Total Fixed Income (page 2) Deduct:-	2,540,299 544,916 0 5,000 302,484 131,184 983,564 1,951,061 967,497 1,572,802 157,595	2,681,737 530,437 0 5,000 257,234 145,959 938,630 1,961,497 1,022,867 1,658,870 175,826 1,714,258
2,629,027 468,216 0 134,820 122,786 725,822 1,720,757 994,935 1,634,092 240,653 1,827,798	Prize Money Income HBLB Basic Rate Winter Jump Payments Prize Money Grants (e.g. Sunday Payment) Race Incentive Funding (RIF) Total Others/ Entry Fees Total Total Prize Money Expenditure Total Cost Prize Money to MRC Total Profit Race Days (after PM) (pages 3 & 4) Add:- Total Fixed Income (page 2) Deduct:- Total Fixed Expenditure (page 2)	2,540,299 544,916 0 5,000 302,484 131,184 983,564 1,951,061 967,497 1,572,802 157,595 1,657,800	2,681,737 530,437 0 5,000 257,234 145,959 938,630 1,961,497 1,022,867 1,658,870 175,826 1,714,258
2,629,027 468,216 0 134,820 122,786 725,822 1,720,757 994,935 1,634,092 240,653 1,827,798 46,947 31,558	Prize Money Income HBLB Basic Rate Winter Jump Payments Prize Money Grants (e.g. Sunday Payment) Race Incentive Funding (RIF) Total Others/ Entry Fees Total Total Prize Money Expenditure Total Cost Prize Money to MRC Total Profit Race Days (after PM) (pages 3 & 4) Add:- Total Fixed Income (page 2) Deduct:- Total Fixed Expenditure (page 2) Total Fixed Expenditure (page 2)	2,540,299 544,916 0 5,000 302,484 131,184 983,584 1,951,061 967,497 1,572,802 157,595 1,657,800 72,597	2,681,737 530,437 0 5,000 257,234 145,959 938,630 1,961,497 1,022,867 1,658,870 175,826 1,714,258 120,438
2,629,027 468,216 0 0 134,820 122,786 725,822 1,720,757 994,935 1,634,092 240,653 1,827,798 46,947 31,558 15,389	Prize Money Income HBLB Basic Rate Winter Jump Payments Prize Money Grants (e.g. Sunday Payment) Race Incentive Funding (RIF) Total Others/ Entry Fees Total Total Prize Money Expenditure Total Cost Prize Money to MRC Total Profit Race Days (after PM) (pages 3 & 4) Add:- Total Fixed Income (page 2) Deduct:- Total Fixed Expenditure (page 2) Total Annual Profit/Loss Essential Capex & maintenance Surplus/Deficit (Retained Profit)	2,540,299 544,916 0 5,000 302,484 131,184 983,584 1,951,061 967,497 1,572,802 157,595 1,657,800 72,597 10,000 62,597	2,681,737 530,437 0 5,000 257,234 145,959 938,630 1,961,497 1,022,867 1,658,870 175,826 1,714,258 120,438 10,034 110,404
2,629,027 468,216 0 134,820 122,786 725,822 1,720,757 994,935 1,634,092 240,653 1,827,798 46,947 31,558	Prize Money Income HBLB Basic Rate Winter Jump Payments Prize Money Grants (e.g. Sunday Payment) Race Incentive Funding (RIF) Total Others/ Entry Fees Total Prize Money Expenditure Total Cost Prize Money to MRC Total Profit Race Days (after PM) (pages 3 & 4) Add:- Total Fixed Income (page 2) Deduct:- Total Fixed Expenditure (page 2) Total Annual Profit/Loss Essential Capex & maintenance	2,540,299 544,916 0 5,000 302,484 131,184 983,564 1,951,061 967,497 1,572,802 157,595 1,657,800 72,597 10,000	2,681,737 530,437 0 5,000 257,234 145,959 938,630 1,961,497 1,022,867 1,658,870 175,826 1,714,258 120,438 10,034

-3,885         -629         -1           -9,120         -8,500         -1           -5,481         -2,762         -           197,719         -33,537         1           -24,851         12,974         -           0         -3,682         #DIV/01           6,266         1,833         5           6,054         7,557         -           24,289         -22,489         -           -35,673         -24,074         -1           0         0         #DIV/01           -6,000         -17,000         -           -22,211         2,259         -           0         0         #DIV/01           -6,000         -17,000         -           -22,211         2,259         -           0         0         0         -           10,000         0         -         2           215,033         -48,225         -         -           -10         0         0         -         2           -10,000         0         -         2         -           -11,232         -33,982         -         -         - <t< th=""><th>41</th></t<>	41
£         £         %           97.926         89,825         1           -3,885         -629         -1           -9,120         -8,500         -1           -5,481         -2,762         -           197.719         -83,537         1           -24,851         12,974         -           0         -3,682         #DIV/01           6,266         1,833         5           6,054         7,557         -           24,289         -22,489         -           -35,673         -24,074         -1           0         0         #DIV/01           -6,000         -17,000         -2           215,033         -48,225         -           0         0         0         #DIV/01           -10,000         0         -2         -2           215,033         -48,225         -         -           0         0         0         -2           215,033         -48,225         -         -           -10,000         0         -2         -           11,282         -23,987         -         -           -2,512	2
97.926 89.825 1 -3.885 -629 -1 -9.120 -8.500 -1 -5.481 -2.762 - 197.719 -83.537 1 -24.851 12.974 - 0 -3.682 #DIV/01 6.266 1.833 55 6.054 7.557 - 24.289 -22.489 - -35.673 -24.074 -1 0 0 #DIV/01 -6.000 -17.000 - 0 0 #DIV/01 -0.00 -0 #DIV/01 -10.000 0 #DIV/01 -10.000 0 22 215.033 -48,225 - 0 0 0 7.858 3.962 - 7.848 7.517 1 3.723 4.607 - 11.282 -23.987 - -1.234 3.760 -2 8.349 -12.111 - 31.325 19.345 - -1.234 3.760 -2 8.349 -12.111 - 31.325 19.345 - -1.938 1.733 - 4.260 - -1.2354 3.780 -2 8.349 -12.111 - 31.325 19.345 - -1.938 1.733 - -3.254 1.400 - -1.938 1.733 - -1.930 -8.508 - 0 0 0 #DIV/01 - 0 0 0 #DIV/01 - -1.943 446 - -7.930 -8.190 - -1.944 79 62.221 - 0 0 0 #DIV/01 - 0 1.000 - -14.479 62.221 - 0 0 0 #DIV/01 - 0 0 0 - -14.479 62.221 - 0 0 0 0 #DIV/01 - 0 0 0 0 0 #DIV/01 - 0 0 0 0 0 #DIV/01 - 0 0 0 0 0 0 - -14.479 62.221 - 0 0 0 0 0 0 - -14.479 62.221 - 0 0 0 0 0 - -10.436 240.740 - - - - - - - - - - - - - -	
97.926 89.825 1 -3.885 -629 -1 -9.120 -8.500 -1 -5.481 -2.762 - 197.719 -83.537 1 -24.851 12.974 - 0 -3.682 #DIV/01 6.266 1.833 55 6.054 7.557 - 24.289 -22.489 - -35.673 -24.074 -1 0 0 #DIV/01 -6.000 -17.000 - 0 0 #DIV/01 -0.00 -0 #DIV/01 -10.000 0 #DIV/01 -10.000 0 22 215.033 -48,225 - 0 0 0 7.858 3.962 - 7.848 7.517 1 3.723 4.607 - 11.282 -23.987 - -1.234 3.760 -2 8.349 -12.111 - 31.325 19.345 - -1.234 3.760 -2 8.349 -12.111 - 31.325 19.345 - -1.938 1.733 - 4.260 - -1.2354 3.780 -2 8.349 -12.111 - 31.325 19.345 - -1.938 1.733 - -3.254 1.400 - -1.938 1.733 - -1.930 -8.508 - 0 0 0 #DIV/01 - 0 0 0 #DIV/01 - -1.943 446 - -7.930 -8.190 - -1.944 79 62.221 - 0 0 0 #DIV/01 - 0 1.000 - -14.479 62.221 - 0 0 0 #DIV/01 - 0 0 0 - -14.479 62.221 - 0 0 0 0 #DIV/01 - 0 0 0 0 0 #DIV/01 - 0 0 0 0 0 #DIV/01 - 0 0 0 0 0 0 - -14.479 62.221 - 0 0 0 0 0 0 - -14.479 62.221 - 0 0 0 0 0 - -10.436 240.740 - - - - - - - - - - - - - -	
-3,885         -629         -1           -9,120         -8,500         -1           -5,481         -2,762         -           197,719         -83,537         1           -24,881         12,974         -           0         -3,682         #DIV/01           6,266         1,833         5           6,054         7,557         -           24,289         -22,489         -           -35,673         -24,074         -1           0         0         0         #DIV/01           -6,000         -17,000         -         -           -22,211         2,259         -         -           0         0         0         #DIV/01           -6,000         -17,000         -         -           -22,211         2,259         -         -           0         0         0         -         -           -10,000         0         -         -         -           -10,000         0         -         -         -           -10,000         0         -         -         -           -10,000         -         - <t< td=""><td></td></t<>	
-3,885         -629         -1           -9,120         -8,500         -1           -5,481         -2,762         -           197,719         -83,537         1           -24,881         12,974         -           0         -3,682         #DIV/01           6,266         1,833         5           6,054         7,557         -           24,289         -22,489         -           -35,673         -24,074         -1           0         0         0         #DIV/01           -6,000         -17,000         -         -           -22,211         2,259         -         -           0         0         0         #DIV/01           -6,000         -17,000         -         -           -22,211         2,259         -         -           0         0         0         -         -           -10,000         0         -         -         -           -10,000         0         -         -         -           -10,000         0         -         -         -           -10,000         -         - <t< td=""><td></td></t<>	
-9,120         -8,500         -1           -5,481         -2,762	2%
-5,481         -2,762           197,719         -83,537           0         -3,682           0         -3,682           0         -3,682           0         -3,682           -0         -3,682           -0         -3,682           -0         -3,682           -10         -24,289           -35,673         -24,074           -1         0           0         0           -22,211         2,259           0         0           -22,211         2,259           0         0           -10,000         0           -22,211         2,259           0         0           -10,000         0           -22,11         2,259           0         0           0         0           -24,820         -22           -215,033         -48,225           -30         -48,225           -31,232         4,607           11,282         -23,987           -9,512         7,522           -4,210         3,361           -15,635         -11,363	0%
197,719         +83,537         1           -24,851         12,974         -           0         -3,682         #DIV/01           6,266         1,833         5           6,054         7,557         -           24,289         -22,489         -           -35,673         -24,074         -1           0         0         #DIV/01           -6,000         -17,000         -           -22,211         2,259         -           0         0         #DIV/01           -10,000         0         -           0         0         #DIV/01           -10,000         0         -2           215,033         -48,225         -           0         0         0           7,848         7,517         1           3,723         4,607         -           11,262         -23,987         -           -4,210         3,361         -           -15,635         -11,363         -           -14,234         3,780         -2           -14,234         3,780         -2           -19,364         1,400         -	9%
-24.851         12,974           0         -3,682         #DIV/01           6,266         1,833         5           6,054         7,557         24,289         -22,489           -35,673         -24,074         -1           0         0         #DIV/01           -6,000         -17,000         -           -22,211         2,259         -           0         0         #DIV/01           -10,000         0         -22           215,033         -48,225         -           0         0         0         -22           10,000         0         -22         -215,033         -48,225           0         0         0         -22         -215,033         -48,225           0         0         0         -22         -215,033         -48,225           -30         -6,007         -1         -23,987         -24,607           11,282         -23,987         -3,962         -7,848         7,517         1           -3,7512         7,522         -4,210         -3,361         -3,256         -3,361         -3,256           -12,334         3,780         -2 <t< td=""><td>6%</td></t<>	6%
0         -3,682         #DIV/01           6,266         1,833         5           6,054         7,557         24,289         -22,489           -35,673         -24,074         -1           0         0         #DIV/01           -6,000         -17,000         -           -22,211         2,259         -           0         0         #DIV/01           -6,000         -17,000         -           -22,211         2,259         -           0         0         #DIV/01           -6,000         -17,000         -           -10,000         0         -           -30         0         0         -           0         0         0         -           -10,000         0         -         2           -215,033         -48,225         -         -           0         0         -         2         -           -10,000         -         2         -         3           -11,232         -23,987         -         -         -           -12,334         3,780         -2         -         -           -1	0% 3%
6,266         1,833         5           6,054         7,557           24,289         -22,489           -35,673         -24,074         -1           0         0         #DIV/01           -6,000         -17,000         -           -22,211         2,259         -           0         0         #DIV/01           -10,000         0         #DIV/01           -10,000         0         -2           215,033         -48,225         -           0         0         0         -           7,848         7,517         1         -           3,723         4,607         -         1           11,282         -23,987         -         -           -9,512         7,522         -         -           -4,210         3,361         -         -           15,635         -11,363         -         -           389         -2,560         -         -           -12,334         3,780         -2         -           8,349         -12,111         -         -           31,325         19,345         3         -	370
6,054         7,557           24,289         -22,489           -35,673         -24,074           0         0           -6,000         -17,000           -22,211         2,259           0         0           -10,000         0           -22,211         2,259           0         0           -10,000         0           -22,211         2,259           0         0           -10,000         0           -22,15,033         -48,225           0         0           0         0           7,848         7,517           1,282         -23,987           -9,512         7,522           -4,210         3,361           -15,635         -11,363           369         -2,560           -12,334         3,780           -22         8,349           -12,334         3,780           -3,254         1,400           -1,930         -6,508           0         0           -1,930         -6,508           -1,930         -6,508           -1,930         -6,508<	2%
24,289       -22,489         -35,673       -24,074       -1         0       0       #Div/0i         -6,000       -17,000       -         -22,211       2,259       -         0       0       #Div/0i         -10,000       0       -2         215,033       -48,225       -         0       0       0         7,848       7,517       1         3,723       4,607       -         11,282       -23,987       -         -4,210       3,361       -         -4,210       3,361       -         -4,210       3,361       -         -15,635       -11,363       -         369       -2,560       -         -12,354       3,780       -         -18,369       -12,111       -         31,325       19,345       -         -19,384       1,733       -         -3,254       1,400       -         -1,930       -6,508       -         0       0       #       #         -7,930       -8,190       -         -15,000       -72,000 <td< td=""><td>6%</td></td<>	6%
-35,673         -24,074         -1           0         0         #DIV/01           -6,000         -17,000         -           -22,211         2,259         -           0         0         #DIV/01           -10,000         0         -22           215,033         -48,225         -           0         0         0         -22           215,033         -48,225         -         -           0         0         0         -22           215,033         -48,225         -         -           0         0         0         -           3755         3,962         -         -           7,848         7,517         1         -           3,780         -         -         -           -4,210         3,361         -         -           -15,635         -11,363         -         -           -12,334         3,760         -         -           -14,235         19,345         -         -           -1938         1,733         -         -           -1,930         -6,508         -         -      0	6%
0         0         #DIV/0I           -6,000         -17,000         -           -22,211         2,259         -           0         0         #DIV/0I           -10,000         0         -22           215,033         -48,225         -           0         0         0         -22           215,033         -48,225         -         -           0         0         0         -         -22           11,000         0         -22         -         -48,225         -           -0         0         0         0         -         -           -10,000         0         -22         -         -48,225         -         -           -7,838         7,517         1         - <t< td=""><td>4%</td></t<>	4%
-22,211         2,259           0         0           -10,000         0           215,033         -48,225           0         0           755         3,962           7,848         7,517           3,723         4,607           11,282         -23,987           -9,512         7,522           -4,210         3,361           15,635         -11,363           368         -2,560           -12,334         3,780         -2           8,349         -12,111           31,325         19,345         3           4,260         9,275         3           -1,938         1,733         -3           -3,254         1,400         -4           -1,930         -6,508         -6,508           0         0         #DV/00           -19,643         446         -1           -7,930         8,190         -1           -15,000         -72,000         -2           65,810         -27,164         1           73,595         -100,935         -1           0         0         0         -1 <t< td=""><td></td></t<>	
0         0         #DiV/0I           -10,000         0         -2           215,033         -48,225	8%
-10,000         0         -2           215,033         -48,225           0         0           755         3,962           7,848         7,517           3,723         4,607           11,262         -23,987           -4,210         3,361           15,635         -11,363           369         -2,560           -12,334         3,780           2,8,349         -12,111           31,325         19,345           4,250         9,275           -1,938         1,733           -3,254         1,400           -1,938         1,733           -3,254         1,400           -1,938         1,733           -3,254         1,400           -1,930         -8,190           -1,930         -8,190           -1,930         -8,190           -15,000         -72,000           -2         -2,5810           -44,79         62,221           0         0           0         0           -144,479         62,221           0         0           -144,79         62,221	6%
215.033         -48,225           0         0           755         3.962           7,848         7.517           3,723         4,607           11.282         -23,987           -9,512         7,522           -4,210         3,361           15.635         -41,363           369         -2,580           -12,334         3,780           -28,349         -12,111           31,325         19,345           4,250         9,275           -1,938         1,733           -3,254         1,400           -1,930         -6,508           0         0           19,843         446           -7,930         -8,190           -15,000         -72,000           -2         65,810           -14,479         62,221           0         0           0         0           -44,630         122,414           144,475         23,173           -144,934         212,808           -10,436         240,740	9%
0         0           755         3.962           7.848         7.517         1           3.723         4.607           11.282         -23.987           -9.512         7.522           -4.210         3.361           15.635         -11.363           369         -2.560           -12.334         3.780           8.349         -12.111           31.325         19.345           4.260         9.275           -1.938         1.733           -3.254         1.400           -1.938         1.733           -3.254         1.400           -1.938         4.46           -7.930         -8,190           -15.000         -72,000           -2         65,810           -27.164         1           73.595         -100,935           -141.438         52,710           0         0           0         0           -144.479         62,221           0         0           -144.38         52,710           -144.384         212,808           -10,436         240,740  <	-
755         3.962           7,848         7,517         1           3,723         4,607         1           11,282         -23,987         -           -9,512         7,522         -           -4,210         3,361         -           15,635         -11,363         -           389         -2,560         -           -12,334         3,780         -2           8,349         -12,111         -           31,325         19,345         -           -1,938         1,733         -           -1,938         1,733         -           -1,938         1,733         -           -1,930         -8,508         -           0         0         #DiV/0           -19,843         446         -           -7,930         -8,190         -           -15,000         -72,000         -2           -65,810         -27,164         1           73,595         -100,935         -           -144,479         62,221         0           0         0         -           0         0         -           0	4%
755         3.962           7,848         7,517         1           3,723         4,607         1           11,282         -23,987         -           -9,512         7,522         -           -4,210         3,361         -           15,635         -11,363         -           389         -2,560         -           -12,334         3,780         -2           8,349         -12,111         -           31,325         19,345         -           -1,938         1,733         -           -1,938         1,733         -           -1,938         1,733         -           -1,930         -8,508         -           0         0         #DiV/0           -19,843         446         -           -7,930         -8,190         -           -15,000         -72,000         -2           -65,810         -27,164         1           73,595         -100,935         -           -144,479         62,221         0           0         0         -           0         0         -           0	
7,848         7,517         1           3,723         4,607           11,282         -23,987           -9,512         7,522           -4,210         3,361           15,635         -11,363           369         -2,560           -12,334         3,780           2,8,349         -12,111           31,325         19,345           -1,938         1,733           -3,254         1,400           -1,938         1,733           -3,254         1,400           -1,938         1,733           -3,254         1,400           -1,930         -8,508           0         0           0         7,930           -19,643         446           -7,930         -8,190           -15,000         -72,000           -2         65,810           -14,479         62,221           0         0           0         0           -144,479         62,221           0         0           0         -3,000           -44,934         212,808           10,436         240,740 <td>2%</td>	2%
3,723         4,607           11,282         -23,987           -9,512         7,522           -4,210         3,361           15,635         -11,363           369         -2,560           -12,334         3,780           8,349         -12,111           31,325         19,345           4,260         9,275           -1,938         1,733           -3,254         1,400           -1,930         -6,508           0         0           0         0           -19,843         446           -7,930         -8,190           -15,000         -72,000           -2         65,810           -15,000         -72,000           -2         65,810           -14,479         62,221           0         0           0         0           -144,479         62,221           0         0           0         -7,000           -144,479         62,221           0         0           0         -10,000           -144,479         62,221           0         0 <td>6%</td>	6%
-9,512         7,522           -4,210         3,361           15,635         -11,363           369         -2,560           -12,334         3,780         -2           8,349         -12,111         31,325         19,345         3           4,260         9,275         3         4,260         9,275         3           -1,938         1,733         -3,254         1,400         -3,254         1,400         -1,930         -6,508         #DiV/0i         -1,930         -6,508         #DiV/0i         -1,930         -6,508         #DiV/0i         -2,65,810         -22,116         1           73,595         -100,935         -3         -44,479         62,221         -2         65,810         -2,216         1           0         0         0         -100,935         -3	4%
4,210         3,361           15,635         411,363           369         2,560           -12,334         3,760         -2           8,349         -12,111         31,325         19,345         -3           4,260         9,275         -         -         -           -1,938         1,733         -         -         -           -3,254         1,400         -         -         -           -1,938         1,733         -         -         -           -3,254         1,400         -         -         -         -           0         0         #DIV/01         -         +         -         <	8%
15,635       -11,363         369       -2,560         -12,334       3,780       -2         8,349       -12,111       31,325       19,345       33         4,260       9,275       -1,938       1,733       -         -1,938       1,733       -       -       -         -1,930       -6,508       -       -       -         0       0       #DIV/01       -       -       -         -19,843       446       -	8%
369         -2,560           -12,334         3,760         -2           8,349         -12,111         31,325         19,345         3           4,250         9,275         -1,938         1,733         -           -1,938         1,733         -         -         -           -1,938         1,733         -         -         -           -1,938         1,733         -         -         -         -           -1,938         1,733         -	5%
-12,334         3,780         -2           8,349         -12,111         31,325         19,345         3           4,260         9,275         3         3         3           -1,938         1,733         -3         -3         3         -3           -3,254         1,400         -3         -3         -4         -3	7%
8,349         -12,111           31,325         19,345         3           4,260         9,275         3           -1,938         1,733         -           -3,254         1,400         -           -1,930         -6,508         -           0         0         #DIV/01           -19,643         446         -           -7,930         -8,190         -           -15,000         -72,000         -22           65,810         -27,164         1           73,595         -100,935         -           141,438         52,710         6           0         0         #DIV/01           0         5,000         -           -44,479         62,221         -           0         0         -           0         0         -           0         0         -           0         0         -           0         0         -           0         0         -           0         5,000         -           -44,934         212,808         -      10,436         240,740         -	1% 8%
31,325         19,345         3           4,260         9,275         -           -1,938         1,733         -           -3,254         1,400         -           -1,930         -6,508         -           0         0         #DIV/0           -19,843         446         -           -7,930         -8,190         -           -15,000         -72,000         -2           65,810         -27,164         1           73,595         -100,935         -           141,438         52,710         0           0         0         -           0         0         -           0         0         -           0         0         -           0         0         -           0         0         -           0         0         -           0         0         -           0         0         -           0         0         -           0         0         -           0         0         -           0         0         -           0	6%
4,260       9,275         -1,938       1,733         -3,264       1,400         -1,930       6,508         0       0         -19,843       446         -7,930       -8,190         -15,000       -72,000         -265,810       -27,164         141,438       52,710         0       0         0       0         -14,479       62,221         0       0         -45,230       122,414         14,775       23,173         44,934       212,808         10,436       240,740	0%
-1,938 1,733 -3,254 1,400 -1,930 -6,508 0 0 #DIV/0 -19,643 446 -7,930 -8,190 -15,000 -72,000 -2 65,810 -27,164 1 73,595 -100,935 141,438 52,710 0 0 0 -14,479 62,221 0 0 0 #DIV/0 0 0 -45,230 122,414 -1 14,775 23,173 1 44,934 212,808 -	6%
-3.254         1,400           -1,930         -6,508           0         0           -19,643         446           -7,930         -8,190           -15,000         -72,000           -22         -65,810           -3,595         -100,935           141,438         52,710           0         0           -14,479         62,221           0         0           -45,230         122,414           14,475         23,173           -44,934         212,808           10,436         240,740	5%
0         0         #DIV/0           -19,643         446         -           -7,930         -8,190         -           -15,000         -72,000         -2           65,810         -27,164         1           73,595         -100,935         -           141,438         52,710         6           0         0         0           -14,479         62,221         -           0         0         5,000           -45,230         122,414         -1           14,775         23,173         1           -44,934         212,808         -           10,436         240,740         -	3%
-19,643         446           -7,930         -8,190           -15,000         -72,000           -22,000         -22           65,810         -27,164           1         73,595           -100,935         -100,935           141,438         52,710           0         0           -14,479         62,221           0         0           -45,230         122,414           14,775         23,173           -44,934         212,808           10,436         240,740	2%
-7,930 -8,190 -2 -15,000 -72,000 -2 65,810 -27,164 1 73,595 -100,935 . 141,438 52,710 . 0 0 0 -14,479 62,221 . 0 0 0 #DIV/01 0 5,000 . -45,230 122,414 -1 14,775 23,173 1 -44,934 212,808 . 10,436 240,740 .	1.3
-15,000 -72,000 -2 65,810 -27,164 1 73,595 -100,935 3 141,438 52,710 6 0 0 0 -14,479 62,221 0 0 0 #DIV/01 0 0,5,000 0 -45,230 122,414 -1 14,775 23,173 1 44,934 212,808 - 10,436 240,740 5	6%
65,810         -27,164         1           73,595         -100,935         3           141,438         52,710         6           0         0         0           -144,479         62,221         -           0         0         #DiV/01           0         5,000         -           -45,230         122,414         -1           14,475         23,173         1           -44,934         212,808         -           10,436         240,740         -	7%
73,595         -100,935         3           141,438         52,710         6           0         0         6           -14,479         62,221         6           0         0         7           0         0         7           0         0         7           0         0         7           0         5,000         7           -45,230         122,414         1           14,775         23,173         1           -44,934         212,808         1           10,436         240,740         1	3% 7%
141,438         52,710         6           0         0         0           -14,479         62,221         -           0         0         #Div/0i           0         5,000         -           -45,230         122,414         -1           14,775         23,173         -1           -44,934         212,808         -           10,436         240,740         -	3%
0 0 0 -14,479 62,221 0 0 #DIV/01 0 5,000 -45,230 122,414 -1 14,775 23,173 1 -44,934 212,808 10,436 240,740	5 %
0 0 -14,479 62,221 0 0 #DIV/01 0 5,000 -45,230 122,414 -1 14,775 23,173 1 -44,934 212,808 10,436 240,740	
0 0 #DiV/01 0 5,000 -45,230 122,414 -1 14,775 23,173 1 -44,934 212,808 10,436 240,740	5%
0 0 #DiV/01 0 5,000 -45,230 122,414 -1 14,775 23,173 1 -44,934 212,808 10,436 240,740	
0 0 #DiV/01 0 5,000 -45,230 122,414 -1 14,775 23,173 1 -44,934 212,808 10,436 240,740	3%
0 5,000 -45,230 122,414 -1 14,775 23,173 1 -44,934 212,808 10,436 240,740	J. 70
-45,230         122,414         -1           14,775         23,173         1           -44,934         212,808         1           10,436         240,740         1	0%
44,934 212,808 - 10,436 240,740	5%
44,934 212,808 - 10,436 240,740	1%
10,436 240,740	5%
	1%
55,370 27,932	5%
00,010 21,002	190
00.000 04.770	-0/
86,068 24,778	5%
18,231 -64,827 12	2%
	-3
56,458 -113,540	3%
	_
47,841 73,491 66	5%
24	10/
34 -21,524 (	0%
47,807 95,015 70	6%
2,533 402,047	4%

# MUSSELBURGH RACING ASSOCIATED COMMITTEE 2019-20 MRC ANNUAL MANAGEMENT ACCOUNTS

		Budget	Actual	Forecast
2018/19	FIXED EXPENDITURE	2019/20	To Date	2019/20
£	Establishment Costs	£	£	£
140,000	Rent	140,000	69,500	140,000
99,492	Water, Trade Refuse & non-domestic Rates	125,000	101,203	115,000
30,706	Insurance	33,000	34,376	35,000
111,941	Essential Maintenance of Stables & Buildings	90,000	83,229	100,000
245,981	Maintenance Track and Grounds	148,500	97,702	148,500
628,120	Total Establishment Costs	536,500	386,010	538,500
_	Management Costs			
491,418	Salaries, N.I. Etc	510,000	300,209	510,000
254,285	Caretaker/Groundsmen	256,500	162,273	256,500
7,674	Fees and Expenses			10,000
12,358	Training & Development	7,000	6,685	22,000
765,735	Total Management Costs	778,500	16,114 485,281	798,500
	Operating Costs			
18,000	Professional Fees	10,000	3,050	10,000
19,894	Business Services Fees	20,000	12,430	27,000
87,607	Marketing, Advertising and Promotions	65,000	46,212	76,000
8,078	Community Engagement	6,000	3,038	6,000
5,005	Subscriptions and Donations	5,000	3,717	5,000
23,006	Contributions to RCA	23,800	17,878	23,800
103,676	Heat and Light	82,000	30,500	82,000
23.980	Telephone	22,000	15,853	24,000
21,852	Printing, Postages, Stationery	22.000	13,777	22,000
32,332	Furniture, Fittings & Equipment	20,000	15,474	30,000
13,914	Credit Card /Bank Charges	12,000	11,713	15,000
9,873	Interest	12,000		12,000
3,679	Annual Members Expenditure (badges, trips)	3.000	2,594	3,000
9,319	Hospitality & Racecourse Visits	5,000	3.748	5.000
50,938	Harness Racing	30,000	31,458	31,458
2,790	Events (Catering etc)	5,000	1,043	5,000
433,943	Total Operating Costs	342,800	212,485	377,258
,827,798	Total Fixed Expenditure	1,657,800	697,766	1,714,258
	FIXED INCOME			
40,565	Advertising	33,240	4,206	34,206
-	RMG Media Rights License Fee (moved to raceday income)			
6,255	Betting Shop/Totepool/Britbet	32.355	32.355	32,355
65,795	TurfTV Dividend			
36,004	Brewers Supply Discount	40,000	21,831	40,000
12,974	Events Income	10,000	1,199	10,000
8,761	Previous Years Adjustment	2,000	1,100	22,000
19,533	Miscellaneous (e.g. hire outs, bookies commissions)	8,000	350	8,000
50,766	Harness Racing	32,000	29,265	29,265
240,653	Total Fixed Income	157,595	89,206	175,826

Variance on	Variance on	Variance on
Budget	Previous Year	Budget
£	£	%
- 0	~ 0	0%
-10,000	15,508	-8%
2,000	4,294	-0%
10.000	-11,941	11%
0.000	-17,941	0%
	the second value of the se	
0	0	#DIV/0!
LIGN UN		
0	18,582	0%
0	2,215	0%
3,000	2,326	43%
17,000	9.642	340%
20,000	32,765	3%
0	-8,000	0%
7,000		
	7,106	35%
11,000	-11,607	17%
0	-2,078	0%
0	-5	0%
0	794	0%
0	-21,676	0%
2,000	20	9%
0	148	0%
10,000	-2,332	50%
3,000	1,086	25%
Ö	2,127	0%
0	-679	0%
0	-4,319	0%
1,458	-19,480	5%
0	2,210	0%
34,458	-56,685	10%
01,100		
50.450	449 540	
56,458	-113,540	3%
966	-6,359	3%
0	0	#DIV/0!
0	26.100	0%
0	-65,795	#DIV/0!
0	3,996	0%
0	-2,974	0%
20,000	13,239	1000%
0	-11,533	0%
-2,735	-21,501	-9%
18,231	-64,827	12%

### MUSSELBURGH RACING 2019-20 FLAT

.

					2		3				5		6			7		8
	Budget	Forecast	Budget	Forecast	Budget	Forecast	Budget	Forecast	Budget	Forecast	Budget	Forecast	Budget	Forecast	Budget	Forecast	Budget	Forecast
2019 DATES			02-Apr	02-Apr	20-Apr	20-Apr	02-May	02-May	03-May	03-May	13-May	13-May	01-Jun	01-Jun	03-Jul	03-Jul	23-Jul	23-Jul
2018 DATES (COMPARABLE)	Total	Total	05-Apr	05-Apr	31-Mar	31-Mar	03-May	03-May	04-May	04-May	30-Aug	30-Aug	02-Jun	02-Jun	04-Jul	04-Jul	24-Jul	24-Jul
Raceday Income	£	£	£	£	£	£	£	£	£	£	£	£	£	£	£	£	£	£
Admissions	603,150	701,231	8,000	6,684	60,000	74,681	5,000	6,353	15,450	13,878	7,700	6,557	330,000	370,983	10,300	13,613	19,400	23,661
Racecards	27,795	25,051	750	599	1,750	2,934	825	536	1,870	1,200	850	431	8,000	5,758	1,500	1,054	1,650	1,687
Annual Members subscription fees	28,800	23,040	1,800	1,440	1,800	1,440	1,800	1,440	1,800	1,440	1,800	1,440	1,800	1,440	1,800	1,440	1,800	1,440
Bookmakers' badges	53,990	52,159	2,000	1,678	5,000	7,600	2,100	1,535	3,000	2,470	2,000	1,678	12,000	10,440	2,300	1,912	2,040	2,836
SIS LBO License Fee Per Race	1,102,904	1,347,563	73,369	81,319	90,769	109,322	59,169	74,479	76,569	70,759	66,169	78,295	83,969	82,774	58,369	77,459	58,969	82,347
RMG Media Rights License Fee	386,408	404,491	21,467	21,467	42,935	42,935	21,467	21,467	21,467	21,467	21,467	21,467	42,935	42,935	21,467	21,467	21,467	21,467
Totepool Commission	-		0	0	0	0	0	0	0	0	0	0	0	0	0	0	0	0
Betting Shop Commission	6,520	13,446	400	599	850	1,282	130	575	550	926	200	430	700	1,800	200	720	450	620
Catering Commission	76,150	85,073	1,260	1,171	7,000	10,659	2,100	1,398	2,780	2,745	670	956	30,500	32,419	1,900	2,018	3,800	2,488
Corporate Hospitality	316,333	344,373	8,160	1,594	22,000	25,100	13,500	2,693	25,000	37,741	7,000	3,649	110,000	109,607	10,000	10,189 5,960	7,500	4,209
Sponsors Contribution	168,356	152,463	0	1,000	20,000	0	3,180	5,180	32,200	31,040	2,000	0	38,000	43,000	5,500	5,960		0
HBLB Appearance Money	-	45.000	0	0	0	0	0	0	0	0	0	0	0	0	0	0	0	
HBLB Fixture Incentive Scheme	15,000	15,000	15,000 12,839	15,000 12,838	12,839	12,838	12,839	12,838	12,839	12,838	12,839	12,838	12,839	12,838	12,839	12,304	12,839	12,304
HBLB Integrity Grant (fieldforce/cameras/photo) Share of sale/claims	205,424	200,068	12,839	12,030	12,839	12,030	12,839	12,030	12,839	12,030	12,039	12,030	12,039	12,030	12,039	12,304	12,059	
Contribution for fixture transfers	20,000	20,000	10,000	10,000	0	0	0	0	0	0	10,000	10,000	0	0	0	0	0	0
	3,010,830	3,383,958	155,045	155,389	264,943	288,791	122,110	128,494	193,525	196,504	132,695	137,741	670,743	713,994	126,175	148,136	137,493	153,059
Total Raceday Income	3,010,030	3,363,936	155,045	155,369	204,945	200,791	122,110	120,494	195,525	190,304	132,035	157,741	0/0,/45	715,554	120,175	140,130	107,400	100,000
Raceday Expenditure																		
Officials (including refreshments)	18,920	22,075	1,000	1,157	1,100	400	1,400	1,558	1,200	997	1,000	997	1,600	3,237	1,100	1,959	1,400	1,037
Owners & Trainers (catering etc)	28,700	34,452	1,900	1,720	1,700	1,847	1,700	1,892	1,700	1,797	1,700	2,302	2,700	1,393	1,700	2,210	1,700	2,948
Raceday Staff	63,550	72,473	3,000	2,939	5,000	6,831	2,850	2,829	3,000	2,971	3,400	2,998	13,800	16,094	3,400	3,218	3,300	3,916
Maintenance Track and Grounds	69,000	82,182	5,000	5,700	5,500	5,012	3,000	2,561	3,000	2,560	2,000	3,927	12,000	11,127	2,000	1,560	3,000	3,087
Stables & Accommodation	65,100	61,488	4,400	2,310	5,800	5,024	3,400	3,097	3,400	3,065	4,000	2,612	5,800	5,189	4,300	3,721	3,000	4,289
Racecards	46,929	45,384	2,600	2,460	4,000	3,041	2,435	2,460	2,581	2,605	2,580	2,460	5,910	4,339	2,580	2,460	2,435	2,751
Corp Hosp (Catering/Marquees etc)	191,967	208,473	2,971	1,230	10,000	11,252	8,271	936	14,000	16,126	3,215	915	87,727	100,419	4,000	6,642	3,710	2,401
Sponsorship (Banners/ BTO )	20,800	23,469	1,300	992	1,300	1,755	1,300	925	1,300	1,841	1,300	1,153	1,300	882	1,300	1,377	1,300 1,350	1,198 716
Marketing	37,750	25,416	0	0	6,350	5,396	0	0 214	0	214	0	0 429	25,400 32,751	17,617 40,309	650	540	2,600	2,930
Advertising	99,363	108,362	516 2,500	4,182	28,225	29,447 13,426	2,600	2,712	2,600	2,712	2,600	2,639	21,000	35,794	2,500	2,757	2,800	3,295
Police and security Racetech Starting Stalls	69,000 68,000	103,925 72,250	4,250	4,250	4,250	4,250	4,250	4,250	4,250	4,250	4,250	4,250	4,250	4,250	4,250	4,250	4,250	4,250
Racetech Photofinish/Public Address/Timing	22,400	21,862	1,400	1,286	1,400	1,286	1,400	1,286	1,400	1,286	1,400	1,286	1,400	1,286	1,400	1,286	1,400	1,286
Medical / Vets Costs	63,700	64,946	3,700	3,493	4,000	5,197	4,000	3,864	3,200	3,591	3,200	4,285	6,600	5,136	3,800	3,042	4,200	3,060
BHA Fixture Licence Fee	72,096	74,272	4,506	4,642	4,506	4,642	4,506	4,642	4,506	4,642	4,506	4,642	4,506	4,642	4,506	4,642	4,506	4,642
HBLB Appearance Money Payments	12,000	17,212	-,	4,042	4,000	1,042	4,000	-,0+2	4,000	-,0+2	-,000	0	0	0	0	0	0	0
Fixture Rental Fee	48,000	37,000	0	0	29,000	29,000	4,000	4,000	0	0	15,000	0	0	0	0	0	0	0
BHA Fixture Fees ( Field Force etc )	161,552	166,384	10,097	10,399	10,097	10,399	10,097	10,399	10,097	10,399	10,097	10,399	10,097	10,399	10,097	10,399	10,097	10,399
Racetech TV coverage (integrity and cctv)	67,254	63,724	4,203	3,765	4,209	3,765	4,203	3,765	4,203	3,765	4,203	3,765	4,203	3,765	4,203	3,765	4,203	3,765
Operational Costs ( Big Screen etc )	293,480	347,873	3,583	3,617	39,785	43,161	3,583	3,464	3,323	3,182	3,323	3,261	168,371	186,911	3,583	3,775	6,873	
Total Raceday Expenditure	1,507,561	1,636,010	56,926	56,942	176,222	185,131	63,495	54,854	64,426	66,003	68,440	52,320	409,415	452,789	55,369	57,603	62,124	65,692
Gross Prize Money	1,104,961	1,199,297	66,361	66,361	223,400	239,366	36,800	40,311	59,400	59,751	52,200	57,420	138,600	142,476	44,000	48,748	43,200	42,700
less	1,107,001	1,100,201	00,001	00,001	220,400	200,000		10,011	00,100	001101		01 1-120		,			,	
HBLB General Prize Fund	256,172	266,174	13,520	13,500	47,846	47,800	8,194	8,200	14,704	14,700	11,942	11,900	39,955	40,000	9,377	8,900	9,377	8,900
Prize Money Grants			0	.0,000	0	0	0,101	0	0	0	0	0	0	0	0	0	0	
Race Incentive Funding (RIF)	157,789	129,434	12,563	12,563	16,763	15,788	6,300	7,200	7,275	5,400	9,000	9,000	20,813	22,313	6,300	2,800	6,300	2,800
Entry Fees	78,484	98,216	3,000	3,474	16,560	24,490	2,095	2,916	3,881	4,064	2,500	4,012	6,000	11,788	2,500	3,311	2,772	
Total Non-Executive	492,445	493,824	29,083	29,537	81,169	88,078	16,589	18,316	25,860	24,164	23,442	24,912	66,768	74,101	18,177	15,011	18,449	
Cost Prize Money to MRC	612,516	705,473	37,278	36,824	142,231	151,288	20,211	21,995	33,540	35,587	28,758	32,508	71,832	68,375	25,823	33,737	24,751	
	012,010	100,410	51,210	50,024	172,201	131,200	20,211	21,000	00,040	00,007	20,700	02,000	11,002	00,010	20,020	00,707	2,,,01	21,000
Expenditure + Prize Money	2,120,077	2,341,483	94,204	93,766	318,453	336,419	83,706	76,849	97,966	101,590	97,198	84,828	481,247	521,164	81,192	91,340	86,875	93,378
																		E0 004
Raceday Profit/ -loss	890,753	1,042,475	60,841	61,623	-53,510	-47,628	38,404	51,645	95,559	94,915	35,497	52,913	189,496	192,830	44,983	56,796	50,618	59,681

N.B.

		9	10	)		11	12		1	3	1	4	15		1	6	
	Budget	Forecast	Budget	Forecast	Budget	Forecast	Budget	Forecast	Budget	Forecast	Budget	Forecast	Budget	Forecast	Budget	Forecast	Forecast
2019 DATES	02-Aug	02-Aug	09-Aug	09-Aug	27-Aug	27-Aug	28-Aug	28-Aug	06-Sep	06-Sep	14-Sep	14-Sep	29-Sep	29-Sep	14-Oct	14-Oct	15-Oct
2018 DATES (COMPARABLE)	03-Aug	03-Aug	10-Aug	10-Aug	29-Aug	29-Aug	30-Aug	30-Aug	07-Sep	07-Sep	15-Sep	15-Sep	30-Sep	30-Sep	15-Oct	15-Oct	Extra Fix
Raceday Income	£	£	£	£	£	£	£	£	£	£	£	£	£	£	£	£	£
Admissions	34,400	45,443	20,400	11,581	7,350	5,747	5,550	8,475	10,400	14,253	42,000	64,298	20,000	25,360	7,200	7,972	1,692
Racecards	2,000	2,034	1,750	1,211	800	466	1,200	895	1,200	840	1,500	2,638	1,550	2,053	600	518	197
Annual Members subscription fees	1,800	1,440	1,800	1,440	1,800	1,440	1,800	1,440	1,800	1,440	1,800	1,440	1,800	1,440	1,800	1,440	0
Bookmakers' badges SIS LBO License Fee Per Race	3,600	3,760	2,550	956	1,900	1,678	1,900	1,546	2,500	2,470	5,500	5,907	3,800	3,550	1,800	1,516	627
	63,969	65,640 21,467	64,969	60,690	60,169	65,570	67,369	73,320	67,769	66,170	67,569	96,230	66,369	83,027	77,369	76,980	78,182
RMG Media Rights License Fee Totepool Commission	21,467 0	21,407	21,467	21,467	21,467	21,467 0	21,467	21,467	21,467	21,467 0	21,467	21,467	21,467	21,467	21,467 0	21,467	0
Betting Shop Commission	320	723	280	1,081	240	682	250	786	200	576	850	1,105	0 680	1,271	220	220	50
Catering Commission	4,800	7,042	3,100	2,345	1,200	1,267	1,800	2,067	2,740	2,333	6,900	11,166	5,000	3,938	600	863	198
Corporate Hospitality	20,258	25,037	22,100	31,933	5,200	2,251	14,140	27,177	24,425	20,559	15,050	27,533	8,500	12,836	3,500	2,265	190
Sponsors Contribution	7,200	5,700	10,840	10,880	2,505	2,450	6,233	12,343	4,620	4,520	8,500	10,840	12,000	14,550	8,000	5,000	0
HBLB Appearance Money	0	0	0	0	0	0	0	0	0	0	0	0	0	0	0,000	0,000	- o
HBLB Fixture Incentive Scheme	0	0	0	0	0	0	0	0	0	0	0	0	0	0	0	0	0
HBLB Integrity Grant (fieldforce/cameras/	12,839	12,304	12,839	12,304	12,839	12,304	12,839	12,304	12,839	12,304	12,839	12,304	12,839	12,304	12,839	12,304	0
Share of sale/claims	0	0	0	0	0	0	0	0	0	. 0	0	0	0	0	0	0	0
Contribution for fixture transfers	0	0	0	0	0	0	0	0	0	0	0	0	0	0	0	0	0
Total Raceday Income	172,653	190,590	162,095	155,888	115,470	115,322	134,548	161,820	149,960	146,932	183,975	254,928	154,005	181,796	135,395	130,545	80,946
Raceday Expenditure			)														
Officials (including refreshments)	1,000	1,808	1,500	1,316	900	911	950	890	1,300	1,404	1,450	1,169	970	890	1,050	1,456	889
Owners & Trainers Catering	1,700	1,871	1,800	1,622	1,700	2,156	1,700	1,856	1,700	1,946	1,900	2,239	1,700	2,459	1,700	1,798	2,396
Raceday Staff	3,600	4,259	3,000	3,414	2,700	3,016	2,700	3,046	2,900	3,134	3,800	4,588	4,000	3,863	3,100	2,899	2,458
Maintenance Track and Grounds	4,500	4,796	4,500	4,391	3,000	3,690	3,000	3,686	4,500	4,010	4,000	7,160	4,000	6,642	6,000	6,810	5,463
Stables & Accommodation	3,000	3,847	4,000	3,505	4,000	4,081	4,000	4,079	4,000	2,177	4,000	4,102	4,000	4,060	4,000	3,437	2,893
Racecards	2,580	2,896	2,580	2,435	2,435	2,460	2,580	2,460	2,580	2,310	3,600	2,954	2,872	2,547	2,581	2,373	2,373
Corp Hosp (Catering/Marquees etc)	10,200	12,383	11,500	16,988	2,665	3,531	8,900	10,416	11,347	7,682	7,516	9,002	4,302	7,825	1,643	725	0
Sponsorship (Banners/ BTO )	1,300	1,563	1,300	1,505	1,300	1,340	1,300	1,697	1,300	1,502	1,300	1,543	1,300	1,743	1,300	1,237	1,216
Marketing	300	300	0	0	0	0	0	0	0	0	4,000	1,037	350	350	0	0	0
Advertising Police and security	5,736 3,200	3,333 4,988	2,366	1,130 3,643	450 2,300	250 2,629	450	299 2,628	600	727	14,537	16,400	8,000	7,346	650	612	0 700
Racetech Starting Stalls	4,250	4,900	4,250	4,250	4,250	4,250	2,300 4,250	4,250	2,400 4,250	2,791 4,250	4,000 4,250	11,113 4,250	3,000 4,250	4,608 4,250	2,500 4,250	2,608 4,250	2,782 4,250
Racetech CCTV/Public Address/Timing	1,400	1,286	1,400	1,286	1,400	1,286	4,230	1,286	1,400	1,286	4,230	1,286	4,230	1,286	4,250	4,250	4,250
Medical / Vets Costs	3,900	2,763	3,800	2,525	3,300	3,565	4,300	3,554	3,300	3,921	4,400	4,748	3,800	4,657	4,200	3,751	3,794
BHA Fixture Licence Fee	4,506	4,642	4,506	4,642	4,506	4,642	4,506	4,642	4,506	4,642	4,506	4,642	4,506	4,642	4,506	4,642	0,134
HBLB Appearance Money Payments	0	0	0	0	0	0	0		0	0	4,000	1,012	4,000		4,000	4,042	0
Fixture Rental Fee	0	0	0	0	0	4,000	0	0	0	0			0	0	0	0	0
BHA Fixture Fees ( Field Force etc )	10,097	10,399	10,097	10,399	10,097	10,399	10,097	10,399	10,097	10,399	10,097	10,399	10,097	10,399	10,097	10,399	0
Racetech TV coverage (integrity and cctv)	4,203	3,765	4,203	3,765	4,203	3,765	4,203	3,765	4,203	3,765	4,203	3,765	4,203	3,765	4,203	3,765	3,484
Operational Costs (Big Screen etc)	10,158	16,510	3,323	6,744	3,323	3,534	3,323	3,506	3,583	3,441	22,920	38,194	10,843	11,329	3,583	3,956	3,566
Total Raceday Expenditure	75,630	85,659	66,825	73,560	52,529	59,505	59,959	62,459	63,966	59,387	101,879	128,591	73,593	82,661	56,763	56,004	36,850
Gross Prize Money	46,000	46,000	63,000	68,045	39,800	37,100	48,200	46,900	41,800	39,300	75,000	94,545	61,200	64,100	66,000	63,575	42,600
less																	
HBLB General Prize Fund	10,758	10,300	16,677	16,200	10,364	9,900	9,772	9,300	8,391	7,900	17,860	17,400	10,758	10,300	16,677	15,974	15,000
Prize Money Grants (e.g. Lead Fixture Pa	0	0	0	0	0	0	0	0	0	0	0	0	0	0	0	0	0
Race Incentive Funding (RIF)	6,900	3,600	10,200	6,560	6,300	2,800	6,300	2,800	6,300	2,800	21,250	18,160	8,175	4,600	7,050	7,450	2,800
Entry Fees	3,300	2,958	7,000	4,392	3,182	3,482	3,363	3,627	2,667	3,594	5,000	8,588	7,399	4,546	7,265	5,155	4,505
Total Non-Executive	20,958	16,858	33,877	27,152	19,846	16,182	19,435	15,727	17,358	14,294	44,110	44,148	26,332	19,446	30,992	28,579	22,305
Cost Prize Money to MRC	25,042	29,142	29,123	40,893	19,954	20,918	28,765	31,173	24,442	25,006	30,890	50,397	34,868	44,654	35,008	34,996	20,295
Expenditure + Prize Money	100,672	114,801	95,948	114,453	72,483	80,423	88,724	93,632	88,408	84,393	132,769	178,988	108,461	127,315	91,771	91,000	57,145
Raceday Profit/ -loss	71,981	75,789	66,147	41,435	42,987	34,899	45,824	68,188	61,552	62,539	51,206	75,940	<b>45</b> ,544	54,481	43,624	39,546	23,801

25,000 18,083

### MUSSELBURGH RACING 2019-20 JUMP

	Budget	Forecast	Budget	Forecast	Budget	Forecast	Budget	Forecast	Budget	Forecas
019 DATES			06-Nov	06-Nov	25-Nov	25-Nov	02-Dec	02-Dec	09-Dec	09-Dec
018 DATES (COMPARABLE)	Total	Total	07-Nov	07-Nov	26-Nov	26-Nov	03-Dec	03-Dec	10-Dec	10-Dec
Raceday Income	£	£	£	£	£	£	£	£	£	£
dmissions	187,100	186,945	5,000	8,126	4,550	4,769	5,000	0	6,300	6,3
Racecards	12,920	11,779	670	977	750	502	500	0	700	7
Annual Members subscription fees	19,200	15,840	1,600	1,440	1,600	1,440	1,600	1,440	1,600	1,4
Bookmakers' badges	30,840	27,190	1,850	1,200	1,600	1,600	1,500	0	1,600	1,6
SIS LBO License Fee Per Race	806,536	759,596	57,059	75,590	59,659	68,220	58,259	50,000	68,169	68,1
RMG Media Right License Fee	343,476	300,542	21,467	21,467	21,467	21,467	21,467	0	21,467	21,4
otepool Commission	0	0	0	0	0	0	0	0	0	
Betting Shop Commission	5,470	4,810	340	340	320	320	280	0	300	
Catering Commission	25,254	22,385	1,000	1,018	1,100	734	1,000	0	1,000	1,
Corporate Hospitality	90,830	87,079	7,535	15,064	5,050	5,050	6,810	0	13,500	13
Sponsors Contribution	90,440	70,660	1,840	2,000	1,132	840	0	0	1,460	1,
BLB Appearance Money	0	0	0	0	0	0	0	0	0	
BLB Fixture Incentive Scheme	64,000	58,000	0	0	0	0	0	0	0	
BLB Integrity Grant (Fieldforce/cameras/photo)	154,068	137,213	12,839	12,304	12,839	12,304	12,839	12,304	12,839	12,
Share of sale/claims	0	0	0	0	0	0	0	0	0	
Contribution for fixture transfers	15,000	5,000	0	0	0	0	10,000	0	0	
Total Raceday Income	1,845,134	1,687,039	111,200	139,526	110,067	117,246	119,255	63,744	128,935	127,
Iotal Raceday Income	1,045,154	1,001,000	111,200	100,020	110,001	,			,	,
Raceday Expenditure										
Officials (including refreshments)	17,700	15,300	1,300	1,300	1,300	1,300	1,300	500	1,300	1
Dwners & Trainers (catering etc)	21,300	23,396	1,700	2,496	1,700	2,200	1,700	200	1,700	2
Raceday Staff	41,200	36,000	2,800	2,800	2,900	2,900	2,600	300	2,600	2
Maintenance Track and Grounds	65,100	63,200	5,100	6,900	5,100	5,500	5,100	3,000	5,100	5
Stables & Accommodation	48,900	43,000	4,000	4,000	4,000	4,000	4,000	2,000	4,000	4
Racecards	33,125	30,460	2,580	2,580	2,580	2,580	2,580	2,580	2,580	2
Corp Hosp (Catering/Marquees etc)	42,894	42,023	2,307	4,830	2,179	2,179	1,809		6,250	6
Sponsorship (Banners/ BTO )	15,600	13,300	1,300	1,300	1,300	1,300	1,300	300	1,300	1
Marketing	6,650	6,650	0	0	200	200	0	0	0	
Advertising	33,332	32,682	600	600	866	866	640	640	650	
Police and security	35,200	31,600	2,400	2,400	2,400	2,400	2,400	1,200	2,400	2
Racetech Photofinish/Public Address/Timing	16,400	15,000	1,300	1,300	1,300	1,300	1,300	1,300	1,300	1
Medical / Vets Costs	61,000	56,500	4,500	4,500	4,500	4,500	4,500	4,500	4,500	4
BHA Fixture Licence Fee	55,224	51,118	4,506	4,642	4,506	4,642	4,506		4,506	4
Appearance Money Payments	0	01,110	- 4,000	1,012	0	0	0		0	
Fixture Rental Fee	16,500	12,500		0	0	0	0	0	0	
BHA Fixture Fees ( Field Force etc )	154,068	129,593		10,399	12,839	10,399	12,839	10,399	12,839	10
	-				4,203	4,203	4,203	4,203	4,203	4
Racetech TV coverage (integrity and cctv)	52,012	47,612	4,203	4,203	4,203	4,203	4,203		4,203	
HFL Laboratory Costs	0	102 246	03,648	3,648	3,388	3,388	3,648	3,648	3,323	3
Operational Costs ( Big Screen etc)	91,899	103,316							58,551	57,
Total Raceday Expenditure	808,104	753,250	55,083	57,898	55,261	53,857	54,425	39,412	56,551	57,
Gross Prize Money	846,100	762,200	40,500	42,200	38,400	39,000	44,400	0	66,500	62,
	040,100	702,200	40,000	42,200	00,100					,
ess HBLB General Prize Fund	200 744	264,263	17,120	16,600	14,350	13,800	17,120	0	26,468	26
	288,744	204,203		10,000	14,550		17,120	0	20,400	
Prize Money Grants (e.g. Lead Fixture Payments)	5,000	5,000		2,400	4,500		5,400	0	14,625	10
Race Incentive Funding (RIF)	144,675	127,000	5,400	2,400	4,500	2,400	0,+00		14,020	
HBLB Winter Jump Payment		47 749	3,000	3,687	3,000	3,356	3,000	0	3,000	3
Entry Fees	52,700	47,743			21,850				44,093	39
Total Non-Executive	491,119								22,407	23
Cost Prize Money to MRC (C-D)	354,981	317,394	14,980	19,513	16,550	19,444	18,880		22,407	Ζ.
					-		70.00-	00.440	00.050	
Expenditure plus Prize Money	1,163,085	1,070,644	70,063	77,411	71,811	73,301	73,305	39,412	80,958	80
Papaday Profit/ (loss)	682,049	616,395	41,137	62,115	38,256	43,945	45,950	24,332	47,977	47
Raceday Profit/ (loss)	002,049	010,395	41,137	02,113	50,250	40,940	-0,000			
				20,978		5,689		-21,618		

## MUSSELBURGH RACING 2019-20 JUMP

	2	1	2	2	2		2		2	5	26	6	27		28	3
	Budget	Forecast														
2020 DATES	01-Jan	01-Jan	03-Jan	03-Jan	17-Jan	17-Jan	01-Feb	01-Feb	02-Feb	02-Feb	26-Feb	26-Feb	BHA TBC	BHA TBC	20-Mar	20-Mar
2019 DATES (COMPARABLE)	01-Jan	01-Jan	07-Jan	07-Jan	18-Jan	18-Jan	02-Feb	02-Feb	03-Feb	03-Feb	27-Feb	27-Feb	10-Mar	10-Mar	15-Mar	15-Mar
Raceday Income	£	£	£	£	£	£	£	£	£	£	£	£	£	£	£	£
Admissions	105,000	105,000	5,000	10,000	3,500	3,500	18,250	18,250	15,500	15,500	3,500	3,500	3,500	0	12,000	12,000
Racecards	4,000	4,000	500	500	600	600	1,500	1,500	1,500	1,500	700	700	700	0	800	800
Annual Members subscription fees	1,600	1,440	1,600	1,440	1,600	1,440	1,600	1,440	1,600	1,440	1,600	1,440	1,600	0	1,600	1,440
Bookmakers' badges	8,000	8,000	1,800	1,800	1,500	1,500	4,750	4,750	3,640	3,640	1,500	1,500	1,500	0	1,600	1,600
SIS LBO License Fee Per Race	63,059	63,059	62,033	62,033	59,033	59,033	81,573	81,573	75,773	75,773	68,773	68,773	65,773	0	87,373	87,373
RMG Media Right License Fee	42,935	42,935	21,467	21,467	21,467	21,467	42,935	42,935	42,935	42,935	21,467	21,467	21,467	0	42,935	42,935
Totepool Commission	0	0	0	0	0	0	0	0	0	0	0	0	0	0	0	0
Betting Shop Commission	850	850	400	400	330	330	750	750	500	500	380	380	380	0	640	640
Catering Commission	7,500	7,500	1,226		1,200	1,200	3,700	3,700	2,500	2,500	1,521	1,521	1,521	0	1,986	1,986
Corporate Hospitality	10,000	10,000	3,155	3,155	7,110	7,110	15,500	15,500	8,230	8,230	4,470	4,470	4,470	0	5,000	5,000
Sponsors Contribution	20,000	20,000	2,920	2,920	1,000	0	21,000	20,000	20,000	15,000	3,900	3,900	2,188	0	15,000	5,000
HBLB Appearance Money	0	0	0	0	0	0			0	0	0	0	0	0	0	0
HBLB Fixture Incentive Scheme	0	0	8,000	8,000	20,000	20,000	0	0	15,000	15,000	15,000	15,000	6,000	0	0	0
HBLB Integrity Grant (Fieldforce/cameras	12,839	12,571	12,839	12,571	12,839	12,571	12,839	12,571	12,839	12,571	12,839	12,571	12,839	0	12,839	12,571
Share of sale/claims	0	0	0	0	0	0	0	0	0	0	0	0	0	0	0	0
Contribution for fixture transfers	0	0	5,000	5,000	0	0	0	0	0	0	0	0	0	0	0	0
Total Raceday Income	275,783	275,355	125,940	130,512	130,179	128,751	204,397	202,969	200,017	194,589	135,650	135,222	121,938	0	181,773	171,345
Raceday Expenditure															N	
Officials (including refreshments)	1,700	1,700	1,500		1,500	1,500	1,500	1,500	1,500	1,500	1,600	1,600	1,600	0	1,600	1,600
Owners & Trainers Catering	2,200	2,700	1,800	2,300	1,700	2,200	1,700	2,200	2,000	2,500	1,700	2,200	1,700	0	1,700	2,200
Raceday Staff	10,000	10,000	2,900		2,900	2,900	2,900	2,900	2,900	2,900	2,900	2,900	2,900	0	2,900	2,900
Maintenance Track and Grounds	8,500	8,500	5,100		5,100	5,500	4,600		4,600	5,100	5,100	5,500	5,100	0	6,600	7,100
Stables & Accommodation	5,500	5,500	4,000		3,900	3,900	3,900	3,900	3,900	3,900	3,900	3,900	3,900	0	3,900	3,900
Racecards	3,800	3,800	2,686		2,686	2,686	2,973	2,973	2,665	2,665	2,665	2,665	2,665	0	2,665	2,665
Corp Hosp (Catering/Marquees etc)	7,337	7,337	2,300		2,665	2,665	7,500	7,500	3,919	3,919	1,585	1,585	1,585	0	3,458	3,458
Sponsorship (Banners/ BTO )	1,300	1,300	1,300	1,300	1,300	1,300	1,300	1,300	1,300	1,300	1,300	1,300	1,300	0	1,300	1,300
Marketing	5,800	5,800	0	-	0	0	650	650	0	0	0	0	0	0	0	0
Advertising	17,416	17,416	870		870	870	8,820	8,820	650	650	650	650	650	0	650	650
Police and security	8,800	8,800	2,400		2,400	2,400	2,400	2,400	2,400	2,400	2,400	2,400	2,400	0	2,400	2,400
Racetech CCTV/Public Address	1,400	1,400	1,400		1,400	1,400	1,400	1,400	1,400	1,400	1,400	1,400	1,400	0	1,400	1,400
Medical / Vets Costs	11,500	11,500	4,500		4,500	4,500	4,500	4,500	4,500	4,500	4,500	4,500	4,500	0	4,500	4,500
BHA Fixture Licence Fee	4,650	4,650	4,650	4,650	4,650	4,650	4,650	4,650	4,650	4,650	4,650	4,650	4,650	0	4,650	4,650
Appearance Money Payments	0	0	0	0	0	0	0	0	0	0	0	0	0		0	0
Fixture Rental Fee	11,250				0	0	0	0	0	0	0	0	4,000		0	0
BHA Fixture Fees ( Field Force etc )	12,839	12,571	12,839	12,571	12,839	12,571	12,839	12,571	12,839	12,571	12,839	12,571	12,839	0	12,839	12,571
Racetech TV coverage (integrity and c	4,400	4,400	4,400	4,400	4,400	4,400	4,400	4,400	4,400	4,400	4,400	4,400	4,400	0	4,400	4,400
HFL Laboratory Costs	0	0	0	0	0	0	0	0	0	0	0	0	0	0	0	0
Operational Costs (Big Screen etc)	52,926		3,323		3,323	3,323	3,948	3,948	3,623	3,623	3,583	3,583	3,583	0	3,583	3,583
Total Raceday Expenditure	171,318	186,550	57,218	57,850	56,133	56,765	69,980	70,712	57,246	57,978	55,172	55,804	59,172	0	58,545	59,277
Gross Prize Money	96,000	101,800	39,200	37,400	41,200	38,900	130,000	131,800	112,000	111,600	46,300	43,000	51,000	0	140,600	154,000
less					]]											
HBLB General Prize Fund	38,926	36,899	16,699	13,556	19,600	14,100	43,522	46,577	36,440	40,415	18,771	15,586	19,864	0	19,864	40,597
Prize Money Grants (e.g. Lead Fixture Pay	0	0	0	0	0	0	0	0	5,000	5,000	0	0	0	0	0	0
Race Incentive Funding (RIF)	10,475	7,100	4,500	2,000	4,500	2,000	13,975	9,900	16,800	12,800	5,400	2,400	5,400		53,700	76,800
HBLB Winter Jump Payment	0	0	0	0	0	0	0	0	0	0	0	0	0	-	0	0
Entry Fees	6,700		2,000		2,000	2,000	10,000	10,000	6,000		3,000	3,000	3,000		8,000	8,000
Total Non-Executive	56,101		23,199		26,100	18,100	67,497	66,477	64,240		27,171	20,986	28,264		81,564	125,397
Cost Prize Money to MRC (C-D)	39,899	51,101	16,001	19,844	15,100	20,800	62,503	65,323	47,760	47,385	19,129	22,014	22,736	0	59,036	28,603
Expenditure plus Prize Money	211,217	237,651	73,219	77,694	71,233	77,565	132,483	136,035	105,006	105,363	74,301	77,818	81,908	0	117,581	87,880
Raceday Profit/ (loss)	64,566		52,721		58,946	51,186	71,914	66,934	95,011	89,226	61,349	57,404	40,030	0	64,192	83,465
Difference		-26,862		97		-7,760		-4,980		-5,785		-3,945	-	-40,030		19,273
Direcence		-20,002		97		-1,700		-4,300		-0,700		-3,943		-40,030		19,213

#### MUSSELBURGH RACING ATTENDANCES 2018/19 TO 2019-20

			Comps	Comps			Comps	Comps		
	FIXTURE LIST 2019/20	Paying Public	Members Owners Trainers	Kids	2019/20 Total	Paying Public	Members Owners Trainers	Kids	2018/19 Total	Remarks on changes from 2018-19 to 19-20
Flat	Tuesday 2 April	572	679	17	1,268		Abandone	t	3.96	
Flat	Easter Saturday	4,048	860	641	5,549	2,518	611	282	3,411	Was in March in 2018
Flat	Thursday 2 May	394	461	0	855	514	436	20	970	Was an evening fixture in 2018
Flat	Friday 3 May	1,142	481	22	1,645	1,154	456	17	1,627	
Flat	Monday 13 May	448	496	6	950	0	0	0		New fixture 2019
Flat	Saturday 1 June	9,561	867	O	10,428	9,016	1,004	0	10,020	
Flat	Saturday 8 June	0	0	0		3,581	790	49	4,420	Not staged in 2019
Flat	Wednesday 3 July	1,013	546	52	1,611	766	528	54	1,348	
Flat	Tuesday 23 July	1,536	648	985	3,169	1,318	400	1,065	2,783	
Flat	Friday 2 August (Eve)	3,150	522	91	3,763	2,247	669	97	3,013	
Flat	Friday 9 August	995	446	98	1,539	1,527	518	105	2,150	
Flat	Tuesday 27 August (Eve)	265	465	23	753	562	498	17	1,077	Moved from Wednesday 29 August 2018
Flat	Wednesday 28 August	706	429	20	1,155	530	409	17	956	Moved from Thursday 30 August 2018
Flat	Friday 6 September (Eve)	1,008	485	17	1,510	1,062	457	8	1,527	
Flat	Saturday 14 September (Twilight)	3,589	690	35	4,314	2,299	759	26	3,084	
Flat	Sunday 29 September	1,808	885	330	3,023	1,220	967	250	2,437	
Flat	Monday 14 October	457	459	65	981	545	507	45	1,097	
Flat	Tuesday 15 October	200	251	32	483	0	0	0		Extra Meeting
N/Hunt	Wednesday 6 November	609	532	1	1,142	555	452	5	1,012	
N/Hunt	Monday 25 November	0	0	0		462	410	7	879	
N/Hunt	Monday 2 December		Abandoneo	1		472	416	7	895	New Fixture
N/Hunt	Monday 9 December	0	0	0		474	463	3	940	
N/Hunt	Tuesday 1 January	0	0	0		4,835	701	272	5,808	
N/Hunt	Monday 6 January	0	0	0		221	389	11	621	
N/Hunt	Friday 17 January	0	0	O	-		Abandoneo			
N/Hunt	Saturday 1 February	0	0	0	50		Abandone	1		
N/Hunt	Sunday 2 February	0	0	O			Abandoneo	ł		
N/Hunt	Sunday 9 February	0	0	0			Abandoneo	t l		Extra Meeting 2019
N/Hunt	Wednesday 12 February	0	0	0		998	358		1,356	
N/Hunt	Wednesday 26 February	0	0	0	1	777	384	0	1,161	
N/Hunt	Thursday 27 February	0	0	0		365	349	0	714	Extra Meeting 2019
N/Hunt	Sunday 8 March	ο	0	0		504	523	0	1,027	
	Friday 20 March	0	0	0		641	571	14	1,226	
	TOTAL	31,501	10,202	2,435	44,138			2,371	55,559	

FLAT	20	19-20														_
1			Actual Runs	Budget Runs	Actual Runs	TUES	SDAY 2ND	APRIL					The Sponsor Borderlescott Sprint Trophy Raceday	£1,000.00 SPONSOR		
RACE TIMES	AGE	RACE TYPE	17	19	19	RATING	CLASS	DISTANCE	SF	PRIZEMONEY	TPF	Entry	SPONSOR/RACE TITLE To be Achieved	INCOME £0.00	RIF	Note
2.15	2YO	NOVICE	10	8	7	OPEN	4	5F	14	£7,000	£7,400	£37	Was supposed to be EBF	£1,000.00	£900.00	EBF
2.45	4YO+	H'CAP	9	9	9	46-65	6	1M4F	14	£400 £4,400	£6,000	£24	was supposed to be EBP		2900.00	
										£400	000 700	0404		(	£900.00 £6.188.00	_
3,15	3YO+	CONDITIONS RACE	11	8	8	WFA	2	5F	14	£20,000 £700	£20,700	£104	The Borderlescott Sprint Trophy (A Conditions Race) (Class 2)			
3,45	4YO+	H'CAP	13	13	10	76-95	3	7F	12	£13,000	£13,700	£69			£1,875.00 £0.00	_
4.15	4YO+	H'CAP	3	8	8	61-80	4	1M6F	14	£700 £8,400	£10,000	£44			10.00	
	01/0	1.040			10	50 75	_	-15	40	£400	07.000	000			£900.00	_
4.45	3YO	H'CAP	9	9	12	56-75	5	7F	12	£5,400 £400	£7,000	£29			£900.00	-
5.15	4YO+	H'CAP	7	8	9	46-65	6	5F	14	£4,400 £400	£6,000	£24			£900.00	
			62	63	63					£66,361	£70,800			£1,000.00	£12,563.00	
									-				The Sponsor Easter Saturday			
2			Actual	~~~	Actual	SATU	RDAY 20T	HAPRIL	<u>4</u> ]				featuring the Queen's Cup	£20,000.00 SPONSOR		
RACE TIMES	AGE	RACE TYPE	Runs 18	Runs 19	Runs 19	RATING	CLASS	DISTANCE	SF	PRIZEMONEY £5,716	TPF	Entry	SPONSOR/RACE TITLE To be Achieved	INCOME £0.00	RIF	Note
1.50 ITV	4YO+	H'CAP	10	10	10	81-95	3	7F	12	£20,000	£20,700	£104	The Musselburgh Silver Arrow Handicap (Class 3) The Musselburgh Silver Arrow		£1,875.00	ITV4
										£700		1	Handicap (Class 3)		£0.00	_
2.25 ITV	3YO	H'CAP	9	10	7	0-100	2	1M	14	£30,000 £350	£30,350	£152	The Royal Mile Handicap (Class 2) The Royal Mile Trophy (Class 2) The Section Societ Cup (A Handicap)		£4,125.00 £0.00	ITV4
3.00 ITV	4YO+	H'CAP	11	14	16	OPEN	2	5F	17	£50,000 £700	£50,700	£254	The Scottish Sprint Cup (A Handicap) (Class 2) The Scottish Sprint Cup (A Handicap		£0.00 £0.00	ITV4
3.35 ITV	4YO+	H'CAP	13	14	14	OPEN	2	1M6F	16	£100,000	£100,700		The Queen's Cup (A Heritage Handicap) The Queen's Cup (A Heritage		£6,188.00	ITV4 Early
1		Early Closing								£700		£350	Handicap) (Class 2)		£0.00	Cont
4.05	4YO+	SELLER	9	8	5	WFA	4	1M4F	14	£8,400 £400	£10,000	£44	Follow @RacingTV on Twitter		£900.00	_
4.40	3YO+	H'CAP	3	10	6	66-85	4	1M1F	12	£8,400	£10,000	£44	Like Racing TV on Facebook		1300.00	
F 4 F			-	40	40	04.75		5F	17	£400	£8.000	£34			£900.00	_
5.15	4YO+	H'CAP	7	10	18	61-75	5	51	17	£6,400 £400	£8,000	£34			£900.00	_
										£6,800	£8,000	1			£900.00	
			62	76	76					£239,366	£238,450			£0.00	£15,788.00	
3			Actual	Budget	Actual	THU	RSDAY 2	D MAY					The Sponsor Raceday	£2,880.00		
RACE TIMES	AGE	RACE TYPE	Runs 18	Runs 19	Runs 19	RATING	CLASS	DISTANCE	SF	PRIZEMONEY -£289	TPF	Entry	SPONSOR/RACE TITLE To be Achieved	SPONSOR INCOME £0.00	RIF	Note
1.45	3YO+	NOVICE MED AUC	4	5	3	30,000	5	1M4F	14	£5,600	£6,000	£30	EBF	£1,500.00		EBF
2.15	4YO+	H'CAP	12	12	13	46-60	6	5F	14	£400 £4,400	£6,000	£24	Follow @racingtv On Twitter		£900.00	
2.45	3YO	H'CAP	5	6	9	46-65	6	1M1F	14	£400 £4,400	£6,000	£24	Boogie in the Morning	£2,000.00	£900.00	-
3.15	4YO+	H'CAP	8	8	7	61-75	5	1M4F	14	£400 £5,400	£7,000	£29	MacRoberts LLP	£1,680.00	£900.00	
3.50	3YO	H'CAP	6	6	8	46-60	6	5F	14	£400 £4,400	£6,000	£24			£900.00	Ì
4.25	4YO+	H'CAP	12	12	22	46-60	6	7F	12	£400 £4,400	£6,000	£24			£900.00	
5.00	4YO+	H'CAP	9	9	9	46-65	6	1M1F	14	£400 £4,400	£6,000	£24			£900.00 £900.00	_
							_			£400 £4,800	£5,000				£900.00	
			52	53	68					£40,311	£48,000			£5,180.00	£7,200.00	

Notes	
EBF £1k	
	_
	-
	_
	-
	-
	1
Notes	-
ITV4 -	
ITV4 -	-
ITV4 -	-
ITV4 -	
Early Closing 26th March 2019. Weights 4th April. Confirm Monday 15th April.	
	_
	_
	_
	_
	_
Notes	
EBF £1.5k	_
	-
	-

4		Chepstow £52k				FRI	DAY 3RD	MAY					The Weatherbys Raceday	£32,200.00		
RACE TIMES	AGE	RACE TYPE	Runs 18	Runs 19	Runs 19	RATING	CLASS	DISTANCE	SF	PRIZEMONEY	TPF	Entry	SPONSOR/RACE TITLE	SPONSOR INCOME	RIF	N
													To be Achieved	£0.00		
1,55	2YO	MAIDEN	7	7	5	OPEN	4	5F	14	£7,000 £400	£7,400	£37	Quest Precision EBF	£1,840.00	£900.00	Eł
2.25	4YO+	H'CAP	13	12	12	66-85	4	5F	14	£400 £8,400	£10,000	£44	Core (oil and gas)	£840.00	£900.00	+
										£400					£900.00	
0.55			10	10												W
2.55	3YO+	H'CAP	10	10	6	66-85 was 61-80!	4	1M1F	14	£8,400 £400	£10,000	£44	The Weatherbys Private Banking	£12,500.00	£900.00	£
3.25	4YO+	H'CAP	8	8	6	76-95	3	1M4F	14	£15,000	£15,000	£75	Jackson Boyd - more than just	£1,680.00	£0.00	+
						was 46-60				£0					£0.00	
4.00			•		-											W
4.00	3YO	H'CAP	9	9	5	61-80	4	7F	12	£8,400 £400	£10,000	£44	Weatherbys Private Banking	£12,500.00	£900.00	B
4.35	4YO+	H'CAP	11	10	8	61-75	5	7F	12	£5,400	£7,000	£29	Calum Logan - Happy 30th Birthday Race	£840.00	1900.00	+
										£400					£900.00	
5.10	4YO+	H'CAP	11	11	11	46-60	6	1M6F	14	£4,400	£6,000	£24	Central Taxis App	£840.00		
										£400 £351					£900.00	-
			69	67	53		1			£59,751	£65,400	-		£31,040.00	£5,400.00	+
			00	01	00					200,701	200,100			201,010.00	20,400.00	
													The Goliath Cup Raceday supporting			
5			Actual	Dudget	Astual	MON	DAV 42TI	MAY					Racing Welfare's Mental Health	£2,000.00		
			Runs	Budget Runs	Runs	MON	DAY 13TI	TMAT	-			-	Awareness Week	SPONSOR		+
RACE TIMES	AGE	RACE TYPE	18	19	19	RATING	CLASS	DISTANCE	SF	PRIZEMONEY	TPF	Entry	SPONSOR/RACE TITLE	INCOME	RIF	N
					_				1			1	To be Achieved	£0.00		
													Musselhumh Desseyung is supporting			
2.00	3YO+	MAIDEN AUCTION	10	10	6	Max 20,000	6	1M1F	14	£5.000	£5,000	£25	Musselburgh Racecourse is supporting Mental Health Awareness Week			
2.00			10							£0	20,000	~			£900.00	Ť.
										5 W 22			Racing Welfare Mental Health First Aid			
2.30	4YO+	H'CAP	11	11	12	46-55	6	5F	14	£4,400	£6,000	£24	Training		0000.00	+
3.05	4Y0+	H'CAP	6	6	7	71-90	3	7F	12	£400 £13,000	£13,596	£68	Alzheimer Scotland		£900.00 £1,500.00	-
0.00	110	11 0/ 1	Ū			1100	Ū			£596	210,000				21,000.00	
									1				Racing Welfare			
0.05				10	_			11.105		015 000			#mentalhealthawarenessweek Goliath			
3,35	4YO+	H'CAP	10	10	5	0-90	3	1M6F	14	£15,000	£14,825	£74	Cup The Goliath Cup (A Handicap) (Class		£3,000.00	÷
										-£176			3)		£0.00	
4.10	4YO+	H'CAP	9	9	22	46-60	6	7F	12	£4,400	£6,000	£24	#BeBodyKind			1
									_	£400				6	£900.00	
4.40	3YO	H'CAP	7	7	8	46-65	6	5F	14	£4,400	£6,000	£24	Racing Welfare Supporting Racing's Workforce			
4,40	510	ITOAI	,		0	40-03	0	51	14	£400	20,000	124	WORIDICE		£900.00	+-
									-			1				
5.10	4YO+	H'CAP	8	8	8	46-60	6	2M	14	£4,400	£6,000	£24	Start a conversation on Mental Health			-
										£400 £4.800	£5,000				£900.00	
			61	61	68		-			£57,420.00	£62,420	-		£0.00	£9,000.00	+
							1									
6		NEWCASTLE (EVE)	Actual Runs	Budget Runs	Actual Runs	SATU	RDAY 1S	TJUNE	-			++	The Stobo Castle Ladies Day	£35,000.00 SPONSOR		N
RACE TIMES	AGE	RACE TYPE	18	19	19	RATING	CLASS	DISTANCE	SF	PRIZEMONEY	TPF	Entry	SPONSOR/RACE TITLE	INCOME	RIF	N
					10		01100	2.0174.02		TREENOTET			To be Achieved	£0.00		
									1				EBF stallions.com Edinburgh Castle			E
1.40	2YO	CONDITIONS	7	6	3	OPEN	2	5F	14	£20,666	£19,034	£100	Stakes (A Conditions Race)	£5,000.00	£4,950.00	gu
										-£1,632			The Edinburgh Castle Stakes (A Conditions Race) (Class 2)		£0.00	
2.15	4YO+	H'CAP	11	11	7	61-80	4	1M1F	14	£7,900	£10,000	£44	Pace Yourself To Go The Distance		£0.00	
		Review						7F or 1M?	1	£900					£900.00	
2.50	3YO	H'CAP	6	8	9	71-90	3	7F	14	£20,000	£20,000	£90	The Madeleine Cup	£5,000.00	£0.00	Tr
0.05	220	LICAD	10	10	0	0.00	2	41445	14	£0	COE CO7	0405	The Operand Mission	CE 000 00	£0.00	T
3.25	3YO	H'CAP	10	10	9	0-90	3	1M4F	14	£25,607 £0	£25,607	£125	The Gaynor Winyard	£5,000.00	£0.00 £0.00	Tr
		FILLIES' & MARES								20					20.00	В
4.00	3YO+	LISTED	10	10	8	WFA	1	7F	12	£40,600	£40,600	£200	The Stobo Castle Ladies Day Gold Cup	£10,000.00	£14,063.00	V
													(registered as The Maggie Dickson			
4.30	derby 4YO+	LUCAD	0	10	7	74.00	3	EF	4.4	£0	600 000	6400	Fillies' Stakes) (Class 1)	63 000 00	00.03	+
4.55	410+	H'CAP	9	12	1	71-90	3	5F	14	£20,000 £0	£20,000	£100	The McGladery and Friends	£3,000.00	£0.00 £0.00	
										20					10-00	Tr
		LADY RIDERS PROAM	422													TI
5.30	4YO+	H'CAP	8	8	9	61-80	4	1M6F	14	£7,900	£10,000	£44	Silk Series		£0.00	cł
			-						-	£900			Edinburgh Gin	£15,000.00	£900.00	0
			61	65	52		-		-	-365 £142,476	£145,241	-		£43,000.00	£1,500.0 £22,313.00	U
				00	V2					A 174,710		18				10

N. A.

Notes
EBF £1k
Weatherbys provide Memento for winning owner and BTC £50
Weatherbys provide Memento for winning owner and BTO £50
Notes
NO STALLS TESTS OR DIVIDED RACES
Notes
EBF £5k - EBF sole sponsor. £300 Appearance Money guarantee to 8th place.
Tranker
Trophy
Trophy
Tophy
Branded no cloths - need to invoice Stobo for £250 +

Branded no cloths - need to invoice Stobo for £250 + VAT , BIG GOLD CUP Invoiced 13/4/18

Trophies for OWNER, TRAINER & JOCKEY being sent. The Silk Series - £2.5k sponsorship wld go straight to charity

7		Thirsk	Actual	Budget	Actual	WEDN	ESDAY 3F	ND JULY					The ROA Raceday	£5,500.00		
RACE TIMES	AGE	RACE TYPE	Runs 18	Runs 19	Runs 19	RATING		DISTANCE		PRIZEMONEY	TPF	Entry	SPONSOR/RACE TITLE	SPONSOR INCOME £0.00	RIF	No
2.00	зyo	H'CAP	9	9	9	46-60	6	5F	14	£4,400	£6,000	£24	Rewarding Ownership with The Racehorse Owners Association		£400	
										£400		-	ROA British Stallion Studs EBF Median		2400	
2.30	2YO	NOVICE MED AUC	5	5	5	30,000	5	5F	14	£5,600 £400	£6,000	£30	Auction Novice Stakes	£1,500.00	£400	EE
3.00	4YO+	H'CAP	8	8	13	46-60	6	2M	14	£4,400	£6,000	£24	ROA Owners Jackpot			
3.30	3YO+	H'CAP	8	8	8	71-90	3	7F	12	£400 £13,000 -£52	£12,948	£24	ROA Rewards Members	£4,000.00	£400 £400	
4.00	4YO+	H'CAP	7	7	21	46-60	6	1M	14	£4,400 £400	£6,000	£24	Benefits For ROA Members at roa.co.uk		£400	_
4,30	4YO+	SELLER	6	6	5	Claim 12k	5	5F	14	£5,400 £400	£7,000	£29	FRIDGE SPARES WHOLESALE	£460.00	£400	
5.00	4YO+	H'CAP	8	8	10	46-60	6	1M4F	14	£4,400 £400	£6,000	£24	ROA: A voice for Racehorse Owners		£400	
			51	E 4	74					£4,800	£6,000 £55,948			£5,960.00	£0.00 £2,800.00	
				51	71					£48,748	100,948			10,900.00	22,000.00	
8		Chelmsford High Value (eve)	1	Budgel Runs	t Actual Runs	TUES	DAY 23RI	<u>JULY</u>	4	1 1	1		The Lucas Ice Cream Family Raceday	£7,578.00		
RACE TIMES	AGE	RACE TYPE	18	19	19	RATING	CLASS	DISTANCE		PRIZEMONEY	TPF	Entry	SPONSOR/RACE TITLE To be Acheived	INCOME £0.00	RIF	No
2.00	3YO	H'CAP	8	8	9	46-65	6	1M	14	£4,400 £400	£6,000	£24	Like Racing TV on Facebook		£400	£2 fol
2.30	2YO	MAIDEN	5	5	9	OPEN	4	7F	12	£6,500	£6,900	£35	Irish Stallion Farms EBF Maiden Stakes	£0.00	£400	EE
3.00	3YO+	H'CAP	6	8	10	56-75	5	7F	12	£400 £5,400	£7,000	£29	Follow @racingtv on Twitter			
3.30	2YO	H'CAP	9	9	8	0-85	4	5F	14	£400 £10,400	£12,000	£54	Join Racing TV Now	· · · · · · · · · · · · · · · · · · ·	£400	+
4.00	3YO+	H'CAP	6	8	11	51-65	6	5F	14	£400 £4,400	£6,000	£24	racingty.com		£400	
Y			1							£400					£400	
4.30	4YO+	H'CAP	5	6	13	46-60	6	1M6F	14	£4,400 £400	£6,000	£24	Watch racing TV Now		£400	
5.00	3YO+	WFA	9	9	13	0-50	6	5F	14	£4,400 £400	£6,000	£24	Every Race Live on Racing TV		£400	
			48	53	73					£42,700	£49,900	-		£0.00	£2,800.00	
9		THIRSK (AFT)			t Actual	FRIDAY	2ND AUG	UST (eve)					The Sponsor Raceday	£7,200.00 SPONSOR		
RACE TIMES	AGE	RACE TYPE	Runs 18	Runs 19	Runs 19	RATING	CLASS	DISTANCE		PRIZEMONEY	TPF	Entry	SPONSOR/RACE TITLE To be Achieved	INCOME £0.00	RIF	No
5.30	2YO	NOVICE MED AUC	6	6	5	30,000	5	7F	12	£5,600	£6,000	£30	Irish Stallion Farms EBF Median Auction Novice Stakes	£1,500.00		E
·										£400					£400	-
6.00	4YO+	H'CAP	9	9	12	56-75	5	7F	12	£5,400 £400	£7,000	£29	Bernard Hunter Mobile Cranes	£840.00	£400	
6.35	2YO	NURSERY H'CAP	6	6	8	0-65	6	5F	14	£4,400 £400	£6,000	£24	Like racing TV on Facebook		£400	
7.10	3YO+	H'CAP	6	8	7	71-90	3	5F	14	£13,000 £0	£13,000	£65	Geoghegans	£2,520.00	£1,200.00 £0.00	
7.40	3YO	H'CAP	8	8	6	56-75	5	7F	14	£5,400 £400	£7,000	£29	Atholl Duncan and Friends	£840.00	£400	
8.10	3YO+	H'CAP	9	1 9	9	46-65	6	5F	14	£4,400 £400	£6,000	£24	Join Racing TV Now		£400	
8,40	4YO+	AMATEUR RIDERS' H'CAP	11	11	9	51-70	5	1M5F	14	£5,400 £400	£7,000	£29	Every Race Live on Racing TV		£400	
			1				-									
			55	57	56		-		-	£46,000	£45,000	-		£5,700.00	£3,600.00	-

Notes			
EBF £1.5k			

#### Notes

£2187.50 sponsorship moved from feb then 5th April following abandonments

#### EBF £0k Honest Toun to Present

#### Notes

EBF £1.5k - TBC (Make sure it is Irish Stallion Studs Advert)

10		HAYDOCK (EVE)	Actual	Budge	t Actual	FRID	AY 9TH A	UGUST					The Sponsor Archerfield Cup Raceday	£10,840.00		
FIRST RACE	AGE	RACE TYPE	Runs 18	Runs 19		RATING		DISTANCE	SF	PRIZEMONEY	TPF	Entry	SPONSOR/RACE TITLE	SPONSOR	DIE	
										THEEMONET		Endy	To be Achieved	£0.00	RIF	Notes
2.10	3YO+	H'CAP	8	8	7	51-70	5	1M1F	14	£6,900	£8,500	£37	Bam Construction Ltd	£840.00		
2.40	2YO	CONDITIONS RACE	4	5	4	OPEN	3	5F	14	£400 £13,000	C10 000	005			£400	
	2.0	CONDITIONO IVICE			-	OFEN	5	JF	14	£13,000	£13,000	£65	EBF Conditions Stakes	£5,000.00	£2,060.00 £0.00	EBF £
3,10	3YO+	H'CAP	7	8	5	61-80	4	5F	14	£8,400	£10,000	£44	Watermans	£1,680.00	10.00	-
							_		-	£400					£400	
3.40	4YO+	H'CAP	5	7	6	76-95	3	1M6F	14	£20,000 £0	£20,000	£100	GLENRATH FARMS Archerfield Cup	£1,680.00	£2,500.00 £0.00	Perpe to give
4.10	3YO+	H'CAP	6	8	8	61-80	4	7F	12	£8,400	£10,000	£44	Edgen Murray	£840.00	£0.00	
4.40	3YO+	H'CAP	5	7	6	46-60	0	FF	40	£400					£400	
4.40	5101	HUAP	5	1	0	40-00	6	5F	12	£4,400 £400	£6,000	£24	Racing TV	£0.00	0.400	_
5.15	3YO+	H'CAP	10	10	7	46-60	6	1M4F	14	£5,400	£7,000	£29	Miller Homes Limited	£840.00	£400	
										£400				2040.00	£400	
			45	53	43		-		-	-455	074 500					
			40	55	43					£68,045	£74,500			£10,880.00	£6,560.00	-
11			Actual	Budget	Actual	TUESDAY	27TH AU	GUST (eve)					The Sponsor Raceday	£2,505.00		
			Runs	Runs	Runs								The Sponsor Raceday	SPONSOR		
RACE TIMES	AGE		18	19	19	RATING	CLASS	DISTANCE	SF	PRIZEMONEY	TPF	Entry	SPONSOR/RACE TITLE To be Achieved	INCOME £0.00	RIF	Notes
5.00	2Y0	FILLIES MAIDEN AUCTION	6	6	4	Claim 12k	6	7F	12	£4,400	£4,800	004				1.1
		was supposed to be a			-		U	1	12		£4,800	£24	Watch RacingTV Now		£400	-
5.30	2YO	seller NURSERY	8	8	7	0-65	6	7F	12	£400 £4,400	£6,000	624	Like Design TM on Fact 1			
		HOHOEITH				0-00	0	1	12	£400	10,000	£24	Like RacingTV on Facebook		£400	
6.00	4YO+	H'CAP	5	7	11	46-60	6	7F	12	£3,900	£5,500	£22	Magners GB	£450.00	2400	
6.30	4YO+	H'CAP	10	10	0	54 70	_			£400					£400	
0.30	410+	HCAP	10	10	9	51-70	5	1M1F	14	£5,400 £400	£7,000	£29	Boogie in the Morning	£2,000.00		
7.00	4YO+	H'CAP	9	9	12	46-55	6	5F	14	£3,900	£5,500	£22	Watch Racing TV Now		£400	
7.00	01/0									£400			Water Habering TV How		£400	
7.30	3YO	H'CAP	10	10	11	46-60	6	7F	12	£3,900	£5,500	£22	Follow @racingtv On Twitter			1
8.00	4YO+	H'CAP	6	7	7	66-85	4	1M4F	14	£400 £8,400	£10,000	£44			£400	
									1.4	£400	210,000	244			£400	1
			54	57	61		_		_	£37,100	644 200					
			04	01	01					237,100	£44,300			£2,450	£2,800	
12		Lingfield £37.75k Catterick £39.5k	Actual	Budget	Actual	WEDNES	DAY 28TH	AUGUST					The Max Recycle Raceday			
			Runs	Runs	Runs	11201120	DATE LOT	1400001				+ +	The Max Recycle Raceday	£6,233.00 SPONSOR		
RACE TIMES	AGE	RACE TYPE	18	19	19	RATING	CLASS	DISTANCE	SF	PRIZEMONEY	TPF	Entry	SPONSOR/RACE TITLE To be Achieved	INCOME £0.00	RIF	Notes
1.50	2YO	MAIDEN	9	8	12	OPEN	4	7F	12	£6,700	£7,100	£36	French Duncan Bibby Financial British Stallion Studs EBF	£1,460.00		
										£400	211100	200	Stanion Study ED	21,400.00	£400	EBF £
2,20	3YO+	H'CAP	9	8	10	66-85	4	5F	14	£8,400	£10,000	£44	Dorothea Hawthorne	£1,566.00	2100	
2.50	3YO	H'CAP	10	10	9	46-65	6	5F	14	£400 £4,400	£6,000	£24	Outburger and Oto Late D		£400	
			10	10		40.00	v	01	14	£400	10,000	£24	Catherine and Charlotte Roache	£1,566.00	£400	
3.20	3YO+	FILLIES' & MARES' H'CAP	6	6	8	61-80	4	7F	12	£10,900	£12,500	£57	EBF Stallions Winners	£4,000.00	2400	EBF £4
		RR TBC CONDITIONS								6400						
3.50	3YO	H'CAP	9	9	9	46-65	6	1M1F	14	£400 £4,400	£6,000	£24	AIUA	£460.00	£400	
										£400	~0,000	~~~	The Scottish Cambridgeshire	1,400.00	£400	-
4.20	4Y0+	H'CAP	9	9	8	46-65	6	2M2F	14	£4,400	£6,000	£24	Witherbys	£1,725.00	~ 100	
4.55	3YO	H'CAP	8	8	6	51-70	5	1M4F	14	£400	CC 500	500	The Scottish Cesarewitch	0.1 5555 555	£400	
		110/1	U		v	01-70	5	117141	14	£4,900 £400	£6,500	£27	Mr and Mrs Smith	£1,566.00	£400	-
															£400	
			60	58	62				-	£46,900	£54,100			£12,343.00	£2,800.00	-

×.

#### Notes

200

#### EBF £5K - EBF FIRST IN RACE TITLE AND SOLE

Perpetual trophy (To be ordered replica claret jug for owner to give away)

.

#### Notes

EBF £1k

#### EBF £4K - EBF EXCLUSIVE RACE TITLE

13			Actual	Budget	Actual	FRIDAY 6T	H SEPTE	MBER (eve)					The Sponsor Raceday	£4,620.00		
RACE TIMES	AGE	RACE TYPE	Runs 18	Runs 19	Runs 19	RATING		DISTANCE	SF	PRIZEMONEY	TPF	Entry	SPONSOR/RACE TITLE To be Achieved	SPONSOR INCOME £0.00	RIF	No
4,25	3YO+	H'CAP	8	8	6	61-75	5	5F	14	£4,900	£6,500	£27	Donaldson Timber Engineering	£840.00		
										6400					6400	
5.00	4YO+	Replace with a 7/9f c6 H'CAP	12	12	9	51-70	5	1M6F	14	£400 £4,900	£6,500	£27	CALA Homes (East) Ltd	£840.00	£400	+
										£400					£400	
5,30	2YO	NOVICE AUCTION	9	9	5	25000 1lb/5k	5	7F	12	£5,100 £400	£5,500	£28	British Stallion Studs EBF	£0.00	£400	EB
6.00	3YO+	H'CAP	7	7	8	66-80	4	7F	12	£8,400	£10,000	£44	St Andrews Timber and Building Supplies	£2,000.00		T
6.30	3YO+	H'CAP	12	12	12	46-60	6	5F	14	£400 £3,900	£5,500	£22	Join RacingTV Now		£400	+
										£400		~LL		<u> </u>	£400	
7.00	3YO+	H'CAP Go 7/9f?	8	8	14	46-65	6 was 5	1M	14	£4,400 £400	£6,000	£24	Keyline Civils Specialists	£840.00	£400	-
7,30	3YO	H'CAP	8	8	7	46-65	6	1M4F	14	£4,400	£6,000	£24	Every Race Live on RacingTV		2400	Wa
	3YO+	N'castle 4+ 12f c6		·	_					£400				[·	£400	-
			64	64	61					£500 £39,300	£46,000			£4,520.00	£2,800.00	
15			Actual Runs	Budget Runs	Actual Runs	SATURDA	Y 14TH S	EPTEMBER				_	The Sponsor Edinburgh Cup Raceday	£8,500.00 SPONSOR		+
RACE TIMES	AGE	RACE TYPE	18	19	19	RATING	CLASS	DISTANCE	SF	PRIZEMONEY	TPF	Entry	SPONSOR/RACE TITLE To be Achieved	INCOME £0.00	RIF	No
4.05	2YO	NURSERY	10	10	11	0-65	6	5F	17	£4,400	£6,400	£24	Join Racing TV Now	20.00		
										£400					£400	
4.40	3YO	H'CAP	7	7	10	71-90	3	2M	17	£40,800	£40,800	£204	The Pommery Champagne Edinburgh Cup (A handicap) (Class 3)		£13,400.00	£2 Sii
								was 1M6F		£0		13	The Pommery Champagne Edinburgh Cup (A handicap) (Class 3)	£2,500.00	£0.00	
5.15	3YO+	H'CAP	24	12	22	46-60	6	7F	12	£4,400	£6,400	£24	JMC Healthcare	£460.00	0.400	-
					-					£400		-			£400	EE
5.45	2YO	FILLIES CONDITIONS	4	4	8	OPEN	3	5F	17	£14,145 £800	£14,945	£75	EBF	£5,000.00	£2,760.00 £0.00	SP gu
6.15	4YO+	H'CAP	6	8	11	66-80	4	1M	14	£8,400	£10,400	£44	Max's 21st	£460.00	20.00	
6.45	3YO	Deleted Fillies H'CAP	8	8	10	was 85 61-80	4	1M1F	14	£400 £10,400	£12,400	£54	Your Conveyancer	£1,500.00	£400	-
0,45	310		0	0	12	01-80	4	HVIIF	14	£400	12,400	1.04	rour conveyancer	21,000,00	£400	
7.15	3YO+	H'CAP	9	9	13	46-55	6	5F	17	£4,400	£6,400	£24	Lothian DAF	£920.00	0.400	
			-			was 65				£400 £4,800	£6,000	-			£400	+
-			68	58	87					£94,545	£103,745			£10,840.00	£18,160.00	
							-		-			-	The Sponsored Honest Toun Family			-
15			Actual		Actual	SUNDAY	29TH SE	PTEMBER					Raceday	£12,000.00		-
RACE TIMES	AGE	RACE TYPE	Runs 18	Runs 19	Runs 19	RATING	CLASS	DISTANCE	SF	PRIZEMONEY	TPF	Entry	SPONSOR/RACE TITLE	SPONSOR INCOME	RIF	No
0.40	a) (0	Pony Racing											To be Achieved	£0.00		
2.10	2YO	NOVICE	5	7	6	OPEN	4	7F was 1M1F	12	£6,700 £400	£7,100	£36	Irish Stallion Farms EBF	£1,000.00	£400	EE
2.40	2YO	NURSERY	9	9	9	0-65	6	5F	14	£4,100 £400	£6,000	£23	Every Race Live on RacingTV	£0.00	£400	
3.15	3YO+	FILLIES' & MARES' H'CAP	7	10	8	76-95	3	1M	14	£25,000 £0	£25,000	£125	Irish Stallion Farms EBF Scottish Premier Fillies' Handicap	£10,000.00	£1,800.00	EB
			_		_					2.2			The Virgin Media Oomph Handicap			
3.45	3YO+	H'CAP Deleted Confined	8	8	7	66-80	4 was 5	5F	14	£8,100 £400	£10,000	£43	Stakes	£3,000.00	£400	+
4.20	3YO+	H'CAP	7	8	14	46-55	6 6	5F	14	£4,100	£6,000	£23	The Royal Scots Club		2700	t
		deleted apprentices clash with Catterick				was 60				£400					£400	
4.55	3YO+	H'CAP	7	10	9	51-70	5	1M	14	£5,100	£7,000	£28	The Royal Regiment of Scotland	£0.00		Ro
5.05	was 3		F	0	40	40.00	was 4	was 7f	4.4	£400	00.000	000		0550.00	£400	
5.25	3YO+	H'CAP	5	8	18	46-60	6 was 5	1M4F was 1M6F	14	£4,100 £400	£6,000	£23	LG Pharmacy Lynn's Last Gallop	£550.00	£400	-
										£4,500	£6,000				£400.00	
			48	60	71					£64,100	£73,100			£14,550.00	£4,600.00	

	-
otes	
	-
BF £0k	
	-
	_
/as made 3yo only by BHA! Go 3yo+	
lotes	-
2.7k RIF + £10.0k Dev Fund. PM to 6th and AM to 8th.	1
imon Watts	
	1
BF £5k - EBF FIRST IN RACE TITLE AND SOLE PONSOR IF POSSIBLE. £300 Appearance Money uarantee to 8th place.	
	-
otes	
BF £1k	-
BF £10k - EBF EXCLUSIVE RACE TITLE	
toyal Scotts Perpetual Trophy	
2	

16			Actual	Budget	Actual	MOND	AY 14TH C	CTOBER	1				The Sponsor Scottish Flat Racing 2019 Finale	£8,000.00		
RACE TIMES	AGE	RACE TYPE	Runs 18	Runs 19	Runs 19	RATING		DISTANCE	SF	PRIZEMONEY	TPF	Entry	SPONSOR/RACE TITLE	SPONSOR INCOME	RIF	N
													To be Achieved	£0.00		
1.20	2YO	NURSERY	10	6	6	0-65	6	5F	14	£4,400	£6,000	£24	racingtv.com			
									. 4	£400		-			£400.00	-
1.50	3YO+	H'CAP	19	12	12	61-75	5	7F	12	£4,900	£6,500	£27	Like raing TV On Facebook			
										£400		1			£400.00	
2.20	3YO+	CONDITIONS	7	5	5	OPEN	3	5F	14	£15,000	£15,000	£75	Breeders Backing Racing EBF Flying Scotsman Conditions Stakes (class 2)	£5,000.00	£2,700.00	f
										£0					£0.00	1
2.55	3YO+	H'CAP	8	8	8	56-75	5	5F	14	£4,900	£6,500	£27	Follow Racing TV @racingtv On Twitter			Ĩ
		Remove AMTRS	1						1	£400	0				£400.00	
3.25	3YO+	H'CAP	9	9	9	81-100	2	7F	12	£20,000	£20,000	£100	Join RacingTV Now	· · · · · · · · · · · · · · · · · · ·	£2,750.00	
						was 86			-	£0					£0.00	i
4.00	3YO+	SELLER	10	6	6	WFA	4	1M4F	14	£7,650	£9,250	£40	Every Race Live On Racing TV			
	<u> </u>							was 1M1F	-	£400		1		-	£400	_
4.30	3YO+	AMTR RIDERS H'CAP	11	14	14	51-70	5	1M1F	14	£4,900	£6,500	£27	Watch RacingTV Now			
1		Add AMTRS						was 1M4F		£400					£400.00	
					Í.					-175.5						
			45	60	60					£63,575	£69,750			£5,000.00	£7,450.00	
			- X						1			_				_
		Grand Total	905	956			_	Grand Total		£1,156,697	£1,246,654			£152,463	£126,634.00	
			8.08	8.54												
			56.56	59.75								1				

lotes
EBF £5k. £300 Appearance Money guarantee to 8th place.

JUMP 2019-20 17	_	Nottingham £52k	Actual	Budget	Actual	WEDNESD	AVETU	NOVEMBER				7	The Injured Jockeys Fund Raceday	£1,840.00		
RACE TIMES	AGE	RACE TYPE	Runs 18	Runs 19	Runs					PRIZEMONEY	TPF	Entry	SPONSOR/RACE TITLE	SPONSOR	RIF	Notes
													To be Achieved	£0.00	(10)19)	budget wa moved to
12.45		Potential Division	ļ										To be Remeved	20.00		inoved to
1.15	4YO+	NOV HRDLE	5	8	13	WFA	4	2M	14	£5,600	£6,000	£30	Congraulations Gerry - back to back champion		C400	£2,000.00
1.50	4YO+	NOV H'CAP CHASE	8	8	10	0-105	4	2M4F	13	£400 £6,200	£8,000	£33	ESPC		£400	£500.00
1.00	410	No 3m h'cap chase till Dec	U	0	10	0-100		211171	15	£400	20,000	200	2010		£400	2000.00
2.25	3YO	JUVENILE MAIDEN HRDLE was novice	6	6	5	OPEN	4	2M	14	£5,400 £400	£7,200	£29	Jeffery Associates		£400	£460.00
3.00	4YO+	H'CAP HRDLE	9	8	9	0-120	4	3M	15	£0	£0	£0	Ken McGarrity Racing supports the IJF			£2,000.00
3.30	4YO+	H'CAP CHASE	6	8	9	0-105	4	2M	14	£0 £6,200	£8,000	£33	Johnnie Delta Racing	-		£1,000.00
0.00	110		Ū	Ŭ		0 100		2.00		£400	20,000	200	Contraine Denta i testing		£400	
4.00	4YO+	H'CAP HRDLE	NA	8	18	0-120	4	2M	14	£8,200 £400	£10,000	£43	Irish Thoroughbred Marketing		£400	£1500. £ PLUS 20
			1		-					£8,600	£10,000			£2.000.00	£400	Trophies
			34	46	64					£42,200	£49,200			£2,000	£2,400	
18		Ludlow £69.5k	Actual	Budget	Actual	MONDAY	25TH N	OVEMBER				6	The Sponsor Saltire Raceday	£1,137.00		
			Runs	Caugar	Runs	memoria	201111	OTENIDER.			4	, , , , , , , , , , , , , , , , , , ,	The openant control tableau	SPONSOR		1
RACE TIMES	AGE	RACE TYPE	18	Runs 19	19	RATING	CLASS	DISTANCE	SF	PRIZEMONEY	TPF	Entry	SPONSOR/RACE TITLE	INCOME	RIF	Notes
12,15		Potential Division											To be Achieved	£0.00		
		MARES' ONLY NOVICES'		-			-		-							
12.45	4YO+	HRDLE	7	7	12	WFA	4	2M	14	£5,600 £400	£6,000	£30	Racing to School thanks Morag		£400	
1.20	4YO+	NOV H'CAP CHASE	7	7	6	0-120	4	2M4F	13	£6,200	£8,000	£33	racingtv.com	<u>.</u>		
1.55	4YO+	H'CAP HRDLE	9	9	11	0-115	4	2M3F	14	£400 £6,200	£8,000	£33	Border Safeguard Fire and Security Experts	£840.00	£400	
1.00	410+	was a nov h'cap	9	9	11	was 0-120	4	ZIVIJE	14	£400	10,000	133	Border Saleguard File and Security Expens	2040.00	£400	
2.25	4YO+	H'CAP CHASE	6	6	8	0-115	4	2M	14	£8,200	£10,000	£43	The Saltire Festival	00.0£		
3.00	3YO+	HANDICAP HRDLE	5	8	13	0-115	4	2M	14	£400 £6,200	£8,000	£33	Follow @racing_uk On Twitter Now		£400	
0.00	10.	Was an Open NHF	J	0	10	0-110	1	2111	14	£400	20,000	200	Tolow @racing_uk on twitter now		£400	
3.30	4YO+	H'CAP HRDLE	13	13	10	0-100	5	3M	15	£4,200	£6,000	£23	Join Racing TV		£400	
		· · · · · · · · · · · · · · · · · · ·								£400					1400	
			47	50	60					£39,000	£46,000			£840.00	£2,400.00	
19		Plumpton £54.5k	Actual	Budget	Actual	MONDA	Y 2ND D	ECEMBER				6	The Sponsor Raceday	£0.00		
RACE TIMES	ACE	RACE TYPE	Runs	Dune 10	Runs	DATING	-	DISTANCE		DRIZEMONEY	TOF	Entry		SPONSOR	RIF	Notes
RACE TIMES	AGE	RACE TTPE	18	Runs 19	19	RATING	CLASS	DISTANCE	Sr	PRIZEMONEY	TPF	Entry		£0.00	KIF	Notes
12.15	4YO+	NOVICE HDLE	5	7		WFA	4	2M	14	£5,400 £400	£5,800	£29	racingtv.com		£400	
12.45	4YO+	MARES ONLY H'CAP HRDLE	5	7		0-110	4	2M	14	£5,600	£7,200	£30	Every race Live At Racing TV			
12.40	410+	was 3m maiden hrdle	5	1		0-110	4	ZM	14	£400	£7,200	130	Every face Live At Racing TV		£400	
1,15	4YO+	NOV H'CAP CHASE	9	9		0-105	4	3M	13	£6,200 £400	£8,000	£33	Introducing Racing TV		£400	
1,45	3YO+	COND'N JOCS H'CAP HRDLE	11	11		0-100	5	2M	15	£3,900 £400	£5,700	£22	Like Racing TV on Facebook		£400	
2.15	3YO+	H'CAP HRDLE	6	8		0-105	4	2M4F	13	£5,400	£7,200	£29	racingtv.com			
2.45	4YO+	H'CAP CHASE	5	0		was 110 0-110	4	2M4F	10	£400 £8,200	£10,000	£43	Get So Much More With Racing TV		£400	
2,40	410+	H CAP CHASE	5	8		was 115	4	21/141*	13	£400	£10,000	143	Get So Much More With Racing TV	-	£400	
3.15	4-6YO	OPEN NHF	4	6		WFA	4	2M	15	£5,000	£5,000	£25	Visit racingty.com			
			-				was 5	Abandoned		£0 -42100					£0 -£2,400	ABANDO
																ADAINDU

95	
pet was set at £5 when on course bookmakers wid normally be ed to 7th	e contirubuting but
00.00	
0.00	
0.00	
00.00	
00.00	
00. £2000 to the winning owner - ROA Scheme	
S 2000 Euro voucher redeemable at any Irish Bloodstock	sale
hies for winning Owner, Trainer, Jockey from ITM	

NDONED

20		Fontwell £38k	Actual	Budget	Actual	MONDAY	9TH D	ECEMBER				7	The Sponsor Raceday	£1,560.00		
			Runs		Runs									SPONSOR		
RACE TIMES	AGE	RACE TYPE	18	Runs 19	19	RATING	CLASS	DISTANCE	SF	PRIZEMONEY	TPF	Entry	SPONSOR/RACE TITLE	INCOME	RIF	Notes
10.15	41/01			10		0.100		0145	45	00 000	000 000	000	To be Achieved	£0.00		
12.15	4YO+	COND'N JOCS H'CAP HDLE	8	10		0-120	4	2M4F	15	£6,200 £400	£8,000	£33	racingtv.com		£400	
		EBF NH MAIDEN HDLE	-	-			1			2400					2.100	
12.45	4YO+	(Qualifier)	6	6		WFA	4	2M	14	£5,600	£6,000	£30	British Stallion Studs EBF Maiden NH Hurdle Qualifier	£1,000.00		EBF 1k
		****								£400					£0	
1,15	4YO+	NOV H'CAP CHASE	7	8		0-120	4	2M6F	13	£6,200	£8,000	£33	Visit racingtv.com			
4.45	11/0	11010 01105				0.400		014	11	£400	040.000	040		_	£400	
1,45	4YO+	H'CAP CHASE	7	6		0-120	4	2M	14	£8,200 £400	£10,000	£43	Introducing racing TV	-	£400	
2.15	3YO	INTRO JUV NOV HDLE	8	7	-	WFA	2	2M	14	£17,000	£17,000	£85	Every Race Live On Racing TV		£8,000	£3k RIF
2.10	010		Ū	1	h		-	2.01		£0	211,000	200	Every hadd live on hadding tv		£0	201111
2.45	4YO+	H'CAP HRDLE	10	8		0-130	3	3M	15	£10,200	£12,000	£53	Like Racing TV On Facebook			
										£400					£400	
3.15	4YO+	H'CAP CHASE	7	7		0-110	4	3M	14	£6,700	£8,500	£36	Racing TV Profits Returned To Racing			_
					-		-	·		£400					£400	
			53	52	0		-			£62,500	£69,500	-		£1,000.00	£10,000	
			53	52	U					102,000	209,500	1		21,000.00	£10,000	
21		Cheltenham	Actual	Budget	Actual	MONDA	Y 1ST	JANUARY			97 1.	6	The Betway New Years Day	£20,000.00		
			Runs		Runs	bring with bring the								SPONSOR		
RACE TIMES	AGE	RACE TYPE	19	Runs 20	20	RATING	CLASS	DISTANCE	SF	PRIZEMONEY	TPF	Entry	SPONSOR/RACE TITLE	INCOME	RIF	Notes
		I											To be Achieved	£0		
12.30	4YO	JUV NOV HURDLE	6	6	-	WFA	4	2M	14	£7,600	£8,000	£40	Betway First Foot	£0		
12.40	Heats 1&2									£400			The First Foot Juvenile Hurdle (Class 3)		£400	
1.05	4YO+	H'CAP HDLE	9	9		0-140	3	3M	15	£18,200	£20,000	£93	Betway Hair of the Dog	£5,000	£400	
1.00	Heats	HOAT HELE	5			0-140	0	0141	10	210,200	220,000	200	Datady Han of the Dog	10,000		
1.15	38.4									£400			The Hair of the Dog Handicap Hurdle (Class 3)		£400	
1.40 ITV	5YO+	H'CAP CHASE	6	7		0-145	2	2M4F	14	£30,000	£30,000	£150	Betway Auld Reekie	£5,000	£3,000	
	-				-		-			£0			The Auld Reekie Steeple Chase (A Handicap Chase) (Class 2)		£0	
			-			ODEN			40	000 000	000 000	FREE	Data a Managarah	05 000	00 500	
2.15 ITV	4YO+	H'CAP HDLE Free Entry for horses rated	7	8		OPEN	2	2M	15	£30,000	£30,000	FREE	Betway Hogmaneigh	£5,000	£2,500	-
2.49	Final	<130								£0			The Hogmaneigh Hurdle (A Handicap) (Class 2)		£0	
2.50	4YO+	H'CAP HDLE	9	9		0-110	4	2M3F	15	£8,200	£10,000	£43	Betway Heed your Hunch	£5,000		
	1.1					was 0-120				£400					£400	
3.25	5YO+	H'CAP CHASE	6	7		0-115	4	3M	13	£6,200	£8,000	£33	Betway Casino	£0		_
				-		was 0-120				£400					£400	
			43	40	0		-			£101,800	£106,000			00 000 000	67 400 00	
	-		43	46	0		-			£101,800	£106,000			£20,000.00	£7,100.00	
15	-	Track Hereford	Actual	Budget	Actual	FRIDA	3RD J	ANUARY				6	The Betway Raceday	£1,000.00		Notes
			Runs		Runs			1						SPONSOR		
RACE TIMES	AGE	RACE TYPE	19	Runs 20	20	RATING	CLAS	S DISTANCE	SF	PRIZEMONEY	TPF	Entry	SPONSOR/RACE TITLE	INCOME	RIF	
							4						To be Achieved	£0.00		
12.15		Potential Division			-		Novice						Betway Novice Handicap Hurdle			
12.15	4YO+	MAIDEN HDLE	11	10		WFA	4	3M	14	£5,600	£6,000	£30	Betway Maiden Hurdle	-		
12:13	410+	Delete EBF	11	10		WFA	4	was 2M3F	14	£400	10,000	LJU	Detway Malden Huldio		£400	-
1.25	5YO+	NOV H'CAP CHASE	6	6		0-105	4	2M4F	14		£8,000	£33	Betway Novice Handicap Chase		2100	
						was 0-120				£400					£400	
			12	12		0-100	5	2M	15	£4,200	£6,000	£23	Betway Heed Your Hunch Handicap Hurdle			
1.55	4YO+	H'CAP HDLE				was 0-105				£400					£400	
1.55					-			3M	15	£8,200	£10,000	£43	Betway Handicap Hurdle			
	4YO+ 4YO+	H'CAP HDLE	8	8		0-120	4	CIVI							0.000	
1.55 2.25	4YO+	H'CAP HDLE	8							£400	000.00	622	Robusy Handison Obeco		£400	ER De
1.55		H'CAP HDLE		8 5		OPEN	4	2M6F	14	£400 £6,200	£8,000	£33	Betway Handicap Chase			EB - Per
1.55 2.25 3.00	4YO+ 5YO+	H'CAP HDLE BEGINNERS' CHASE WAS H'CAP	8	5		OPEN was 0-135	4	2M6F was 2M	14	£400 £6,200 £400					£400 £400	EB - Per
1.55 2.25	4YO+	H'CAP HDLE	8			OPEN		2M6F		£400 £6,200 £400	£8,000 £5,000	£33 £25	Betway Handicap Chase Betway Open NH Flat Race			EB - Pe
1.55 2.25 3.00	4YO+ 5YO+	H'CAP HDLE BEGINNERS' CHASE WAS H'CAP	8	5		OPEN was 0-135	4	2M6F was 2M	14	£400 £6,200 £400 £5,000					£400	EB - Pe

-6

5	
1k	
IN	
RIF and £5k DF	
S	
S	
S	
S	
s Perpetual bronze ( Contact Jane Gillies to present)	

23		Track Chep'w £40.5k Ling £39k	Actual	Budget	Actual	FRIDAY	<u>17TH J</u>	ANUARY				6	The Betway Rabbie Burns Day Raceday	£1,000.00		
RACE TIMES	AGE	RACE TYPE	Runs 19	Runs 20	Runs 20				SF	PRIZEMONEY	TPF	Entry	SPONSOR/RACE TITLE	SPONSOR INCOME	RIF	Notes
12,40	4YO+	H'CAP HDLE	0	8		0-115	4	2M3F	15	£5,700	£7,500	£31	To be Achieved Betway Heed Your Hunch	£0.00		
1.15	EV(0)		0	40		was 0-105		01475		£400	00.000	000	Patro Natio Hadra Ohaa		£400	
1.15	5YO+	NOV H'CAP CHASE	0	10		0-105 was 0-120	4	2M7F	14	£6,200 £400	£8,000	£33	Betway Novice Handicap Chase	1	£400	
1.45	4YO+	MARES NOV HDLE	0	7		WFA	4	2M	14		£6,000	£30	Betway Cosmic Case Mares' Only Novices Hurdle (Class 5)		£400	
2.20	4YO+	H'CAP HDLE	0	7		0-130	3	2M	15		£11,500	£51	The Cosmic Case Mares' Only Novices Hurdle (Class 5) Betway Handicap Hurdle		2400	
0.55				_						£400				1	£400	
2.55	4YO+	H'CAP CHASE	0	7		0-100	5	2M4F	14	£4,700 £400	£6,500	£26	Betway Handicap Chase	-	£400	
3.30	4YO+	OPEN NH FLAT	0	8		WFA	4	2M	14	£5,000	£5,000	£25	Betway Open NH Flat Chase	4		
4.00	4 <del>Y0+</del>	H'CAP HOLE	Ð	0	-	0-110	4	2M7F	15	£0 £0	£0	£0			£0	
															£0	
			0	47	0	-	-		-	£38.900	£44.500	-		£0.00	£2,000.00	
														1		
24		Sand'n & Weth'y & Leopd'n	Actual Runs	Budget	Actual Runs	SATURDA	AY 1ST I	EBRUARY	-			7	The bet365 Edinburgh National Raceday	£21,000.00 SPONSOR		
RACE TIMES	AGE	RACE TYPE	19	Runs 20		RATING	CLASS	DISTANCE	SF	PRIZEMONEY	TPF	Entry	SPONSOR/RACE TITLE	INCOME	RIF	Notes
12.55	5YO+	NOVICE CHASE	0	5		WFA	3	2M4F	13	£11,200	£13,000	£58	To be Achieved bet365 Frodon Novices' Steeple Chase (Class 3)	£0.00 £0.00	£2,000	RC AM top
12,00	510+	NOVICE CHASE	U	5		VVFA	3	211/14	15	£400	£13,000	100	The Froden Novices' Steeple Chase (Class 3)	20.00	£0	NC AM top
1.30	4YO+	VETERANS' CHASE	0	12		0-125	3	2M6F	14		£17,500	£81	bet365 Auld Yin Veterans' Steeple Chase		£800 £0	
_				-			-		+	£400			The Auld Yin Steeple Chase (Class 3)		20	
2.05 ITV4	4YO+	H'CAP HDLE Free Entry for horses rated	0	8		OPEN	2	2M	15	£30,000	£35,000	FREE	bet365 Scottish County Hurdle (A Handicap) (Class 2)	£0.00	£3,000	
		<130		_						£0			The Scottish County Hurdle (A Handicap) (Class 2)		£0	
2.45	5YO+	H'CAP CHASE	0	6		0-150	2	2M	14	£20,000	£20,000	£100	bet365 Scottish Champion Steeple Chase (A Handicap) (Class 3) (For The Bowes-Lyon Trophy)	£0.00	£800	RC AM top
2,00	510.	HOAT OTAGE	0	U U		0-100	-	2141	14		220,000	2100	The Scottish Champion Steeple Chase (A Handicap) (Class 3) (For The	20.00	1	tto Fill top
3.15 ITV4	5YO+	H'CAP CHASE	0	14		0-150	2	4M	16	£0 £40,000	£45,000	£200	Bowes-Lyon Trophy) bet365 Edinburgh National (A Handicap Chase) (Class 2)	£20,000.00	£400 £2,500	
3.131114	510+	H CAP CHASE	0	14		0-150	2	4111	10	£40,000	1,45,000	1200	The Edinburgh National (A Handicap Chase) (Class 2)	£20,000.00	£0	
3,50	5YO+	H'CAP HDLE	0	12		0-115	4	2M	15		£9,500	£41	bet365	£0.00	C100	
4.25	5YO+	OPEN HUNTERS' CHASE	0	6		WFA	4	3M2F	14	£400 £6,000	£6,000	£30	bet365 Scottish Foxhunter Steeple Chase (A Hunter Chase) (Class 3)	£0.00	£400	-
	1.1														-	
				-			-		-	£0			The Scottish Foxhunter Steeple Chase (A Hunter Chase) (Class 5)		£0	
			0	63	0					£131,800	£146,000			£20,000.00	£9,900.00	
25		Leopardstown	Actual	Budget	Actual	SUNDAY	2ND FI	EBRUARY	-			7	The Scottish Cheltenham Trials Day	£20,000.00	1	Notes
			Runs	Dudgut	Runs				-					SPONSOR		
RACE TIMES	AGE	RACE TYPE	19	Runs 20	20	RATING	CLASS	DISTANCE	SF	PRIZEMONEY	TPF	Entry	SPONSOR/RACE TITLE To be Achieved	E0.00	RIF	
1,25	4YO+	NOVICES' H'CAP CHASE	0	8		0-120	4	3M	14	£7,800	£10,000	£41	bet365	£0.00		
1.55	4YO	JUV HURDLE (LISTED)	0	5		WFA	1	was 2M4F 2M	14	£400 £28,200	£35,000	£141	bet365 Scottish Triumph Hurdle Trial (A Juvenile Hurdle) (Class 2)	£5,000.00	£400 £3,000	
1.00	410	JOV HORDEL (LISTED)	0	2		WFA		2171	14		135,000	2141	The Scottish Triumph Hurdle Trial (A Juvenile Hurdle Race) (Class 1	20,000.00		
							-		-	£0		-	Listed Race) bet365 Supreme Scottish Trial Novices Hurdle (A Novices' Hurdle Race) (Class		£0	race title mi
2.25	5YO+	NOVICE HURDLE	0	5		WFA	2	2M	14	£20,000	£20,000	£100		£5,000.00	£3,000	words. RC
2.55	4YO+		0			14/5 4	0			£0	000 000	04.00	The Scottish Supreme Novices' Hurdle Trial (Class 2)		£0 £3,000	DC non A
2.55	410+	NOVICE HURDLE	U	6		WFA	2	3M	14	£20,000	£20,000	£100	bet365 Scottish Novice Stayers' Trial (Class 3)	1	13,000	RC pays A
							-		-	£0			The Scottish Novice Stayers' Trial (A Novices' Hurdle Race) (Class 3)		£0	
3.25	4YO+	PERTEMPS H'CAP HDLE QUALIFIER	0	12		OPEN	2	3M2F	15	£20,000	£20,000	£100	Pertemps Network	£5,000.00	£3,000	Increases to
	EV/C					-				£0					£0	
3.55	5YO+	H'CAP CHASE	0	9		0-120	4	3M3F	14	£9,800 £400	£12,000	£51	bet365	£0.00	£400	
4.25	4YO+	OPEN NH FLAT	0	8		WFA	4	2M	14	£5,000	£5,000	£25	bet365	£0.00		
			-				-		-	£0		-			£0	

-51

25 25 AM top up @ £350. bet365 375k invoice 3 months before

AM top up @ £350. Bowes-Lyon perpetual trophy

e title must not have "the" prefixing Sky Bet. Sky Bet must always appear as two ds. RC pays AM top up @ £350

pays AM top up @ £350

eases to £5k in 2019 (final year of contract).

2.10       SYO+       H'CAP CHASE       7       8       0-100       5         2.40       4YO+       MAIDEN HDLE       7       8       WFA       4         3.10       4YO+       H'CAP HDLE       8       8       0-120       4         3.40       SYO+       NOV H'CAP CHASE       4       6       0-105       4         3.40       SYO+       NOV H'CAP CHASE       4       6       0-105       4         4.10       4YO+       H'CAP HDLE       9       9       0-115       4         4.40       SYO+       GRASSROOTS HUNTERS' CHASE       6       8       WFA       4         5.10       4YO+       MARES ONLY H'CAP HURDLE       8       8       0-105       4         7       ACtual       Budget       Actual       Runs       20       RATING       6         2.00       4YO+       MAIDEN HURDLE       11       8       0-120       4       4       2.0       7       4         2.30       SYO+       MOV HCAP CHASE       6       6       0       0-120       4         3.35       4YO+       H'CAP HDLE       1       8       0-120       4	TH FEBRUARY	AY 26TH			7	The Sponsor Raceday	£3,900.00		
2.404YO+MAIDEN HDLE78WFA43.104YO+H'CAP HDLE880-12043.405YO+NOV H'CAP CHASE460-10544.104YO+H'CAP HDLE990-11544.104YO+H'CAP HDLE990-11544.104YO+H'CAP HDLE990-11544.405YO+GRASSROOTS HUNTERS' C'HASE6880-10545.104YO+MARES ONLY H'CAP HURDLE880-105477Actual Runs8uget 20Actual Runs 20RATINGCL/2.004YO+MAIDEN HURDLE118442.014YO+MAIDEN HURDLE118WFA42.024YO+MAIDEN HURDLE1180-10242.035YO+MOV H'CAP CHASE660-15043.055YO+H'CAP HDLE780-10054.105YO+H'CAP HDLE780-10054.105YO+H'CAP HDLE780-10054.105YO+H'CAP HDLE780-10054.105YO+H'CAP HDLE780-10054.105YO+H'CAP HDLE1180-10052.104YO+H'CAP HDLE780-100	SS DISTANCE	CLASS	SF PRIZEMONEY	TPF	Entry	SPONSOR/RACE TITLE	SPONSOR INCOME	RIF	Notes
2.40       4YO+       MAIDEN HDLE       7       8       WFA       4         3.10       4YO+       H'CAP HDLE       8       8       0-120       4         3.40       5YO+       NOV H'CAP CHASE       4       6       0-105       4         4.10       4YO+       H'CAP HDLE       9       9       0-115       4         4.10       4YO+       H'CAP HDLE       9       9       0-115       4         4.40       5YO+       GRASSROOTS HUNTERS' CHASE       6       8       8       0-105       4         5.10       4YO+       MARES ONLY H'CAP HURDLE       8       8       0-105       4       4       8       0-105       4         7       ACtual       Budget       Actual       Runs       20       RATING       CL/         2.00       4YO+       MAIDEN HURDLE       11       8       4       0-105       4         2.00       4YO+       MAIDEN HURDLE       11       8       0       0       4         2.00       4YO+       MAIDEN HURDLE       11       8       0       0       4         2.00       YO+       MOV HCAP CHASE       6 <t< td=""><td></td><td>1</td><td></td><td></td><td></td><td>To be Achieved</td><td>£0.00</td><td></td><td></td></t<>		1				To be Achieved	£0.00		
3.10     4YO+     HCAP HDLE     8     8     0     0.120     was 105       3.40     5YO+     NOV HCAP CHASE     4     6     0.105     4       4.10     4YO+     HCAP HDLE     9     9     0.115     4       4.40     5YO+     GRASSROOTS HUNTERS' CHASE     6     8     8     WFA     4       5.10     4YO+     MARES ONLY HCAP HURDLE     8     8     0-105     4       5.10     4YO+     MARES ONLY HCAP HURDLE     8     8     0-105     4       7     6     8     8     0-105     4     4       7     7     7     8     0-105     4       7     7     7     8     0-105     4       7     8     0     0     4     8     0-105     4       7     8     0     0     11     8     8     0-105     4       2.00     4YO+     MAIDEN HURDLE     11     8     9     0     4       2.01     4YO+     MAIDEN HURDLE     11     8     0-105     4       3.05     5YO+     HCAP CHASE     6     6     0     0     4       3.05     SYO+     H		5	14 £4,700	£6,500	£26			C 400	
3.104YO+HCAP HDLE88800120 was 10503.40SYO+NOV HCAP CHASE460010504.104YO+HCAP HDLE990.11504.104YO+HCAP HDLE990.11504.40SYO+GRASSROOTS HUNTERS' CHASE6880.10505.104YO+MARES ONLY HCAP HURDLE8800.10507777780.1050020RACE TYPE11880.105002.004YO+MAIDEN HURDLE1180.102002.004YO+MAIDEN HURDLE1180.102002.004YO+MAIDEN HURDLE1180.102003.055YO+MOV HCAP CHASE6600.12003.354YO+H'CAP HDLE780004.404YO+H'CAP HDLE780003.355YO+H'CAP HDLE780004.404YO+H'CAP HDLENA140PEN03.355YO+H'CAP CHASE680.10053.355YO+H'CAP CHASE680.10053.355YO+H'CAP CHASE680.1005<	2M3F	4	£400 14 £5,600	£6.000	£30			£400	
3.40         5Y0+         NOV HCAP CHASE         4         6         0	210131	4	£400	20,000	2,50			£400	
3.40       5YO+       NOV HCAP CHASE       4       6        0-105       4         4.10       4YO+       HCAP HDLE       9       9       9       0-115          4.40       5YO+       GRASSROOTS HUNTERS' CHASE       6       8       8        WFA          5.10       4YO+       MARES ONLY H'CAP HURDLE       8       8       8       0-105          5.10       4YO+       MARES ONLY H'CAP HURDLE       8       8       8       0-105          7       A       49       555       0 <t< td=""><td>3M -</td><td>4</td><td>15 £6,200</td><td>£8,000</td><td>£33</td><td></td><td></td><td></td><td></td></t<>	3M -	4	15 £6,200	£8,000	£33				
4.10         4YO+         H'CAP HDLE         9         9         0			£400	-				£400	
4.10       4YO+       HCAP HDLE       9       9       9       0-115       4         4.40       5YO+       GRASSROOTS HUNTERS' CHASE       6       8       WFA       4         5.10       4YO+       MARES ONLY HCAP HURDLE       8       8       0-105       4         5.10       4YO+       MARES ONLY HCAP HURDLE       8       8       0-105       4         7       49       55       0       -       40       55       0       -       4         7       Actual       Budget       Actual       Runs 20       RATING       CL/2       4         2.00       4YO+       MAIDEN HURDLE       11       8       WFA       4         2.00       4YO+       MAIDEN HURDLE       11       8       WFA       4         3.05       5YO+       HCAP CHASE       6       6       0       0-120       4         3.35       4YO+       HCAP CHASE       14       8       0-120       4         4.40       4YO+       HCAP CHASE       14       8       0-120       4         5.10       5YO+       HCAP HDLE       7       8       0-120       4	2M7F	4	14 £6,200	£8,000	£33				
A.40SYO+GRASSROOTS HUNTERS' CHASE68WFAA5.104YO+MARES ONLY H'CAP HURDLE8880-10545.104YO+MARES ONLY H'CAP HURDLE8880-105427	2M	4	£400 15 £6,200	£8,000	£33			£400	
4.40       5YO+       GRASSROOTS HUNTERS' CHASE       6       8       WFA       4         5.10       4YO+       MARES ONLY H'CAP HURDLE       8       8       0-105       4         5.10       4YO+       MARES ONLY H'CAP HURDLE       8       8       0-105       4         7       -       Actual       Budget       Actual       Runs       7       7         8       AGE       RACE TYPE       19       Runs 20       20       RATING       CL/         2.00       4YO+       MAIDEN HURDLE       11       8       -       0-120       4         2.00       4YO+       MAIDEN HURDLE       11       8       -       0-120       4         2.00       4YO+       MCAP CHASE       6       6       0       0-120       4         3.05       5YO+       H'CAP CHASE       14       8       0-120       4         4.40       4YO+       H'CAP HDLE       7       8       0-120       4         4.40       4YO+       H'CAP HDLE       7       8       0-100       5         5.10       5YO+       H'CAP HDLE       7       8       0-100       5	2111	4	£400	10,000	233			£400	
5.10       4Y0+       MARES ONLY H'CAP HURDLE       8       8       0.105       4         5.10       4Y0+       MARES ONLY H'CAP HURDLE       8       8       0.105       4         27       Actual       Budget       Actual       Runs       8       8       1       6         27       ACtual       Runs       Runs       20       RATING       CL/         2.00       4Y0+       MAIDEN HURDLE       11       8       WFA       4         2.30       5Y0+       NOV H'CAP CHASE       6       6       0.120       4         3.05       5Y0+       H'CAP CHASE       6       6       0.100       5         3.35       4Y0+       H'CAP CHASE       14       8       0.100       5         4.10       5Y0+       H'CAP HDLE       7       8       0.100       5         4.40       4Y0+       H'CAP HDLE       7       8       0.100       5         5.10       5Y0+       H'CAP HDLE       7       8       0.100       5         2.10       4Y0+       H'CAP HDLE       7       8       0.100       5         2.10       4Y0+       JUVENIL HCAP HDLE <td></td> <td></td> <td></td> <td>1.4</td> <td></td> <td></td> <td></td> <td>2.100</td> <td></td>				1.4				2.100	
27         Actual         Budget Runs 19         Actual Runs 20         Runs Runs 20         Runs Runs 20         Runs Runs 20         Runs 20         Runs Runs 20         Runs 20         Runs 20         Runs 20         Runs 20         Runs 20	3M -	4	14 £6,000	£6,000	£30				_
27         Actual         Budget Runs 19         Actual Runs 20         Runs Runs 20         Runs Runs 20         Runs Runs 20         Runs 20         Runs Runs 20         Runs 20         Runs 20         Runs 20         Runs 20         Runs 20			£0	1			_	£400	-
27         Actual         Budget Runs 19         Actual Runs 20         Runs Runs 20         Runs Runs 20         Runs Runs 20         Runs Runs 20         Runs 20         Runs 20         Runs 20         Runs 20         Runs 20	2M3F	4	15 £5,700	£7,500	£31				
27ActualBudgetActualBudgetActualRACE TIMESAGERACE TYPE19Runs20RATINGCL/2.004YO+MAIDEN HURDLE118WFA42.305YO+NOV H'CAP CHASE660043.055YO+H'CAP CHASE660043.354YO+H'CAP CHASE660043.354YO+H'CAP CHASE1480054.105YO+H'CAP CHASE1480054.404YO+H'CAP HDLE780065.105YO+H'CAP HDLE780065.105YO+H'CAP HDLE680062028Lingfield & NewburyActualBudgetActualRuns 20Runs 20RaTINGCL/2.104YO+JUVENIL H'CAP HDLENA12OPEN202.104YO+JUVENIL H'CAP HDLENA14OPEN23.355YO+H'CAP CHASE68010053.355YO+H'CAP HDLENA14OPEN24.455YO+H'CAP HDLENA14OPEN24.455YO+H'CAP HDLENA14OPEN24.455YO+H'CAP HDLENA14OPEN </td <td>219131</td> <td>4</td> <td>£400</td> <td>£1,500</td> <td>2.51</td> <td></td> <td></td> <td>£0</td> <td></td>	219131	4	£400	£1,500	2.51			£0	
27ActualBudgetActualActualRACE TIMESAGERACE TYPE19Runs 20Rating2.004YO+MAIDEN HURDLE118WFA2.305YO+NOV H'CAP CHASE660-1203.055YO+H'CAP CHASE660-1503.354YO+H'CAP CHASE660-1204.105YO+H'CAP CHASE1480-1254.105YO+H'CAP CHASE1480-1004.404YO+H'CAP CHASE1480-1005.105YO+H'CAP HDLE780-1005.105YO+H'CAP HDLE680-1005.105YO+H'CAP HDLE680-10028Lingfield & NewburyActualRuns20RatingRACE TIMESAGERACE TYPE19Runs 2020RATING2.104YO+JUVENIL H'CAP HDLENA12OPEN22.104YO+JUVENIL H'CAP HDLENA14OPEN23.355YO+H'CAP CHASE680-10023.355YO+H'CAP CHASE680-10024.105YO+H'CAP CHASENA14OPEN24.455YO+H'CAP CHASENA14OPEN24.455YO+H'CAP HURDLENA14OPEN24.455YO+H'C									
RACE TIMESAGERACE TYPERuns 19Runs 20RATINGCL/2.004YO+MAIDEN HURDLE118WFA42.305YO+NOV H'CAP CHASE660-12043.055YO+H'CAP CHASE6600-15043.055YO+H'CAP CHASE6600-10053.354YO+H'CAP CHASE1480054.105YO+H'CAP CHASE1480054.404YO+H'CAP HDLE780055.105YO+H'CAP HDLE680055.105YO+H'CAP HDLE6800578Lingfield & NewburyActualBudgetActualFRIDAY 20RACE TIMESAGERACE TYPE19Runs20RATINGCL/2.104YO+JUVENIL H'CAP HDLENA12OPEN22.104YO+JUVENIL H'CAP HDLENA14OPEN23.355YO+H'CAP CHASE680023.355YO+H'CAP HDLENA14OPEN24.455YO+H'CAP HDLENA14OPEN24.455YO+H'CAP HDLENA14OPEN24.455YO+H'CAP HDLENA14OPEN24.45<			£43,000	£50,000			£0.00	£2,400	
RACE TIMESAGERACE TYPERuns 19Runs 20Rating 20RATINGCL/2.004YO+MAIDEN HURDLE118WFA42.305YO+NOV H'CAP CHASE660043.055YO+H'CAP CHASE660043.055YO+H'CAP CHASE660044.105YO+H'CAP CHASE1480004.404YO+H'CAP CHASE1480004.404YO+H'CAP HDLE780005.105YO+H'CAP HDLE680005.105YO+H'CAP HDLE6800078Lingfield & NewburyActualBudgetActualFRIDAY 20RACE TIMESAGERACE TYPE19Runs20RATINGCL/2.104YO+JUVENIL H'CAP HDLENA12OPEN22.104YO+H'CAP CHASE680003.055YO+H'CAP CHASE680003.355YO+H'CAP HDLENA14OPEN24.105YO+H'CAP CHASENA14OPEN24.105YO+H'CAP HDLENA14OPEN24.105YO+H'CAP HDLENA14OPEN2 <td></td> <td></td> <td></td> <td></td> <td></td> <td></td> <td>00.400.00</td> <td></td> <td></td>							00.400.00		
RACE TIMESAGERACE TYPE19Runs 2020RATINGCL/2.004YO+MAIDEN HURDLE118WFA42.305YO+NOV H'CAP CHASE660-12043.055YO+H'CAP CHASE660-15043.354YO+H'CAP CHASE660-12044.105YO+H'CAP HDLE480-12044.404YO+H'CAP HDLE780-12044.404YO+H'CAP HDLE780-12045.105YO+H'CAP HDLE780-12045.105YO+H'CAP HDLE680-10092.105YO+H'CAP HDLE7801202.104YO+JUVENIL H'CAP HDLENA12OPEN22.104YO+JUVENIL H'CAP HDLENA12OPEN22.104YO+JUVENIL H'CAP HDLENA14OPEN22.104YO+JUVENIL H'CAP HDLENA14OPEN23.055YO+H'CAP CHASE680-10053.055YO+H'CAP HDLENA14OPEN24.105YO+H'CAP HDLENA14OPEN24.455YO+H'CAP HDLENA14OPEN24.455YO+H'CAP HDLENA14OPEN2<				<u>4.</u>	7	The Sponsor Raceday	£2,188.00 SPONSOR		
2.00         4YO+         MAIDEN HURDLE         11         8         WFA         4           2.30         5YO+         NOV H'CAP CHASE         6         6         0         0         120         4           3.05         5YO+         H'CAP CHASE         6         6         0         0         150         4           3.05         5YO+         H'CAP CHASE         6         6         0         0         150         4           3.35         4YO+         H'CAP HDLE         4         8         0         0         125         3           4.10         5YO+         H'CAP HDLE         7         8         0         0         9           4.40         4YO+         H'CAP HDLE         7         8         0         0         9           5.10         5YO+         H'CAP HDLE         6         8         0         0         9           28         Lingfield & Newbury         Actual         Budget         Actual         Runs         20         RATING         CLJ           2.10         4YO+         JUVENIL H'CAP HDLE         NA         12         OPEN         3         3.05         SYO+         H'CAP CHASE	SS DISTANCE	CLASS	SF PRIZEMONEY	TPF	Entry	SPONSOR/RACE TITLE	INCOME	RIF	Notes
2.30         5YO+         NOV H'CAP CHASE         6         6         0         120         4           3.05         5YO+         H'CAP CHASE         6         6         0         150         4           3.35         4YO+         H'CAP CHASE         6         6         0         150         4           3.35         4YO+         H'CAP CHASE         14         8         0         125         3           4.10         5YO+         H'CAP CHASE         14         8         0         100         9           4.40         4YO+         H'CAP HDLE         7         8         0         100         9           5.10         5YO+         H'CAP HDLE         6         8         0         100         9           5.10         5YO+         H'CAP HDLE         6         8         0         100         9           28         Lingfield & Newbury         Actual         Budget         Actual         Runs         10         Runs         20         RATING         CL/           2.10         4YO+         JUVENIL H'CAP HDLE         NA         12         OPEN         2           2.40         5YO+         H'CAP C						To be Achieved	£0.00		
3.05         5YO+         H'CAP CHASE         6         6         0-150         4           3.35         4YO+         H'CAP HDLE         4         8         0-125         5           4.10         5YO+         H'CAP CHASE         14         8         0-100         5           4.40         4YO+         H'CAP HDLE         7         8         0-120         4           4.40         4YO+         H'CAP HDLE         7         8         0-120         4           5.10         5YO+         H'CAP HDLE         6         8         0-100         5           5.10         5YO+         H'CAP HDLE         6         8         0-100         5           28         Lingfield & Newbury         Actual         Runs         Runs         Runs         20         RATING         CL/           2.10         4YO+         JUVENIL H'CAP HDLE         NA         12         OPEN         2           2.40         5YO+         H'CAP CHASE         6         8         0-100         5           3.05         5YO+         H'CAP HDLE         NA         14         OPEN         2           4.10         5YO+         H'CAP HDLE	2M1F	4	14 £0	£0	£0				
3.05         5YO+         H'CAP CHASE         6         6         0         0         0           3.35         4YO+         H'CAP HDLE         4         8         0         0         5         3           4.10         5YO+         H'CAP CHASE         14         8         0         0         5         3           4.40         4YO+         H'CAP HDLE         7         8         0         0         3           5.10         5YO+         H'CAP HDLE         7         8         0         0         3           5.10         5YO+         H'CAP HDLE         6         8         0         0         3           7         8         0         100         5         3         3         10         5           8         Lingfield & Newbury         Actual         Budget         Actual         FRIDAY 20           RACE TIMES         AGE         RACE TYPE         19         Runs 20         20         RATING         CL/           2.10         4YO+         JUVENIL H'CAP HDLE         NA         12         OPEN         3           3.05         5YO+         H'CAP CHASE         6         8         0 </td <td>01445</td> <td></td> <td>£0</td> <td>00</td> <td>00</td> <td></td> <td></td> <td>£0</td> <td></td>	01445		£0	00	00			£0	
3.35       4YO+       H'CAP HDLE       4       8       0-125       3         4.10       5YO+       H'CAP CHASE       14       8       0-100       5         4.40       4YO+       H'CAP HDLE       7       8       0-120       4         5.10       5YO+       H'CAP HDLE       7       8       0-100       5         5.10       5YO+       H'CAP HDLE       6       8       0-100       5         28       Lingfield & Newbury       Actual       Budget       Actual       Runs         RACE TIMES       AGE       RACE TYPE       19       Runs 20       20       RATING CL/         2.10       4YO+       JUVENIL H'CAP HDLE       NA       12       OPEN       2         2.40       5YO+       H'CAP CHASE       6       8       0-100       9         3.05       5YO+       H'CAP HDLE       NA       14       OPEN       2         3.35       5YO+       MARES' H'CAP HDLE       NA       14       OPEN       2         4.10       5YO+       H'CAP HDLE       NA       14       OPEN       2         was NOVICE H'CAP HDLE       NA       14       OPEN <t< td=""><td>2M1F</td><td>4</td><td>14 £0 £0</td><td>£0</td><td>£0</td><td></td><td></td><td>£0</td><td>-</td></t<>	2M1F	4	14 £0 £0	£0	£0			£0	-
3.35       4YO+       H'CAP HDLE       4       8       0-125       3         4.10       5YO+       H'CAP CHASE       14       8       0-100       5         4.40       4YO+       H'CAP HDLE       7       8       0-120       4         5.10       5YO+       H'CAP HDLE       7       8       0-100       5         5.10       5YO+       H'CAP HDLE       6       8       0-100       5         28       Lingfield & Newbury       Actual       Budget       Actual       Runs         RACE TIMES       AGE       RACE TYPE       19       Runs 20       20       RATING CL/         2.10       4YO+       JUVENIL H'CAP HDLE       NA       12       OPEN       2         2.40       5YO+       H'CAP CHASE       6       8       0-100       9         3.05       5YO+       H'CAP HDLE       NA       14       OPEN       2         3.35       5YO+       H'CAP HDLE       NA       14       OPEN       2         4.10       5YO+       H'CAP HDLE       NA       14       OPEN       2         4.45       5YO+       H'CAP HDLE       NA       14	2M4F	4	14 £0	£0	£0			20	-
4.10       5YO+       H'CAP CHASE       14       8       0-100       5         4.40       4YO+       H'CAP HDLE       7       8       0-120       4         5.10       5YO+       H'CAP HDLE       6       8       0-100       5         5.10       5YO+       H'CAP HDLE       6       8       0-100       5         28       Lingfield & Newbury       Actual       Budget       Actual       FRIDAY 20         RACE TIMES       AGE       RACE TYPE       19       Runs 20       20       RATING       CL/         2.10       4YO+       JUVENIL H'CAP HDLE       NA       12       OPEN       2         2.40       5YO+       H'CAP CHASE       6       8       0-100       8         3.05       5YO+       H'CAP HDLE       NA       14       OPEN       2         3.35       5YO+       H'CAP HDLE       NA       14       OPEN       2         4.10       5YO+       H'CAP HDLE       NA       14       OPEN       2         4.10       5YO+       H'CAP HDLE       NA       14       OPEN       2         4.10       5YO+       H'CAP HDLE       NA			03					£0	
4.404YO+H'CAP HDLE780-1205.105YO+H'CAP HDLE680-10095.105YO+H'CAP HDLE680-100928Lingfield & NewburyActualBudgetActualFRIDAY 20RACE TIMESAGERACE TYPE19Runs20RATING2.104YO+JUVENIL H'CAP HDLENA12OPEN22.405YO+H'CAP CHASE680-10093.055YO+H'CAP HDLENA14OPEN93.355YO+MARES' H'CAP HDLENA14OPEN24.105YO+H'CAP HDLENA14OPEN24.105YO+H'CAP HDLENA14OPEN34.55YO+H'CAP HDLENA14OPEN34.55YO+H'CAP HDLENA14OPEN35.156YOH'CAP HDLENA80-11045.156YOH'CAP CHASENA80-11045.156YOFLAT RACE78WFA4	2M3F	3	15 £0	20	60				-
4.404YO+H'CAP HDLE780-1205.105YO+H'CAP HDLE680-10095.105YO+H'CAP HDLE680-100928Lingfield & NewburyActualBudgetActualFRIDAY 20RACE TIMESAGERACE TYPE19Runs20RATING2.104YO+JUVENIL H'CAP HDLENA12OPEN22.405YO+H'CAP CHASE680-10093.055YO+H'CAP HDLENA14OPEN93.355YO+MARES' H'CAP HDLENA14OPEN24.105YO+H'CAP HDLENA14OPEN24.105YO+H'CAP HDLENA14OPEN34.55YO+H'CAP HDLENA14OPEN34.55YO+H'CAP HDLENA14OPEN35.156YOH'CAP HDLENA80-11045.156YOH'CAP CHASENA80-11045.156YOFLAT RACE78WFA4	2M7F	5	£0 14 £0	£0	£0			£0	-
5.10       5YO+       H'CAP HDLE       6       8       0-100       9         28       Lingfield & Newbury       Actual       Budget       Actual       FRIDAY 20         RACE TIMES       AGE       RACE TYPE       19       Runs 20       20       RATING       CL/         2.10       4YO+       JUVENIL H'CAP HDLE       NA       12       OPEN       2         2.40       5YO+       H'CAP CHASE       6       8       0-100       9         3.05       5YO+       H'CAP HDLE       NA       14       OPEN       2         3.35       5YO+       MARES' H'CAP HDLE       NA       14       OPEN       2         4.10       5YO+       H'CAP HDLE       NA       14       OPEN       2         4.45       5YO+       H'CAP HDLE       NA       14       OPEN       2         was NOVICE H'CAP HURDLE       NA       14       OPEN       2       4       4         4.45       5YO+       H'CAP CHASE       NA       14       OPEN       4         4.45       5YO+       H'CAP CHASE       NA       8       0-110       4         5.15       6YO       PEN INTERMEDIATE NH </td <td>211/1</td> <td>5</td> <td>£0</td> <td>LU</td> <td>£U</td> <td></td> <td>-</td> <td>• £0</td> <td></td>	211/1	5	£0	LU	£U		-	• £0	
28Lingfield & NewburyActualBudgetActualFRIDAY 20RACE TIMESAGERACE TYPE19Runs 2020RATINGCLA2.104YO+JUVENIL H'CAP HDLENA12OPEN202.405YO+H'CAP CHASE680-10053.055YO+H'CAP HDLENA14OPEN203.355YO+H'CAP HDLENA14OPEN204.105YO+H'CAP HDLENA14OPEN204.105YO+H'CAP HDLENA14OPEN204.105YO+H'CAP HDLENA14OPEN204.105YO+H'CAP HDLENA14OPEN204.5 SYO+H'CAP CHASENA14OPEN204.5 & OPEN INTERMEDIATE NH5.156YOFLAT RACE78WFA5.156YOFLAT RACE78WFA4	2M1F	4	15 £0	£0	£0			20	
28     Lingfield & Newbury     Actual     Budget     Actual     FRIDAY 20       RACE TIMES     AGE     RACE TYPE     19     Runs 20     20     RATING     CLA       2.10     4YO+     JUVENIL H'CAP HDLE     NA     12     OPEN     2       2.40     5YO+     H'CAP CHASE     6     8     0-100     8       3.05     5YO+     H'CAP HDLE     NA     14     OPEN     2       3.35     5YO+     MARES' H'CAP HDLE     NA     14     OPEN     2       4.10     5YO+     H'CAP HDLE     NA     14     OPEN     2       4.45     5YO+     H'CAP CHASE     NA     14     OPEN     2       was NOVICE H'CAP HDLE     NA     14     OPEN     2       4.45     5YO+     H'CAP CHASE     NA     14     OPEN     2       was NOVICE H'CAP HURDLE     NA     14     OPEN     2       was NOVICE H'CAP HURDLE     NA     14     OPEN     2       was NOVICE H'CAP HURDLE     NA     8     0-110     4       was NOVICE H'CAP HURDLE     NA     8     0-110     4       was NOVICE H'CAP HURDLE     7     8     WFA       5.15     6YO <td< td=""><td></td><td></td><td>£0</td><td></td><td></td><td></td><td></td><td>£0</td><td></td></td<>			£0					£0	
28Lingfield & NewburyActualBudgetActualFRIDAY 20RACE TIMESAGERACE TYPE19Runs20RATINGCL/2.104YO+JUVENIL H'CAP HDLENA12OPEN22.405YO+H'CAP CHASE680-10053.055YO+H'CAP HDLENA14OPEN53.355YO+MARES' H'CAP HDLENA14OPEN54.105YO+H'CAP CHASENA14OPEN54.105YO+H'CAP HDLENA14OPEN54.455YO+H'CAP HDLENA14OPEN54.455YO+H'CAP HDLENA14OPEN54.5 & OPEN INTERMEDIATE NH5XO+H'CAP CHASE78WFA5.156YOFLAT RACE78WFA4	2M3F	5	£0	£0	£0				
28Lingfield & NewburyActualBudgetActualFRIDAY 20RACE TIMESAGERACE TYPE19Runs20RATINGCL/2.104YO+JUVENIL H'CAP HDLENA12OPEN22.405YO+H'CAP CHASE680-10053.055YO+H'CAP HDLENA14OPEN53.355YO+MARES' H'CAP HDLENA14OPEN54.105YO+H'CAP CHASENA14OPEN54.105YO+H'CAP HDLENA14OPEN54.455YO+H'CAP HDLENA14OPEN54.455YO+H'CAP HDLENA14OPEN54.5 & OPEN INTERMEDIATE NH5XO+H'CAP CHASE78WFA5.156YOFLAT RACE78WFA4			£0 £0	£0			C0 00	£0 £0	-
RACE TIMESAGERACE TYPERuns 19Runs 20Rating 202.104YO+JUVENIL H'CAP HDLENA12OPEN2.405YO+H'CAP CHASE680-10093.055YO+H'CAP HDLENA14OPEN93.355YO+MARES' H'CAP HDLENA14OPEN93.355YO+MARES' H'CAP HDLENA14OPEN94.105YO+H'CAP CHASE0094.455YO+H'CAP CHASE0094.455YO+H'CAP CHASE00104.5 &OPEN INTERMEDIATE NH FLAT RACE78WFA4		1	£U	LU	+ +		£0.00	20	-
RACE TIMESAGERACE TYPERuns 19Runs 20RATINGCL/2.104YO+JUVENIL H'CAP HDLENA12OPEN22.405YO+H'CAP CHASE680-10033.055YO+H'CAP HDLENA14OPEN33.055YO+MARES' H'CAP HDLENA14OPEN33.355YO+MARES' H'CAP HDLENA14OPEN34.105YO+H'CAP HDLENA14OPEN34.455YO+H'CAP HDLENA14OPEN34.455YO+H'CAP HDLENA14OPEN34.45SYO+H'CAP HDLENA14OPEN34.45SYO+H'CAP CHASEII335.156YOFLAT RACE78WFA4	HMARCH	Y 20TH			7	The Sponsored Go North Racing Festival	£15,000		
2.10       4YO+       JUVENIL H'CAP HDLE       NA       12       OPEN       2         2.40       5YO+       H'CAP CHASE       6       8       0-100       9         3.05       5YO+       H'CAP HDLE       NA       14       OPEN       2         3.05       5YO+       H'CAP HDLE       NA       14       OPEN       2         3.35       5YO+       MARES' H'CAP HDLE       NA       14       OPEN       2         4.10       5YO+       HARES' H'CAP HDLE       NA       14       OPEN       2         4.10       5YO+       H'CAP HDLE       NA       14       OPEN       2         was NOVICE H'CAP HURDLE       NA       8       0-110       4         4.45       5YO+       H'CAP CHASE       NA       8       0-110       4         5.15       6YO       FLAT RACE       7       8       WFA       4							SPONSOR		
2.40       5YO+       H'CAP CHASE       6       8       0-100       9         3.05       5YO+       H'CAP HDLE       NA       14       OPEN       9         3.35       5YO+       MARES' H'CAP HDLE       NA       14       OPEN       9         3.35       5YO+       MARES' H'CAP HDLE       NA       14       OPEN       9         4.10       5YO+       H'CAP CHASE       14       OPEN       9         4.10       5YO+       H'CAP CHASE       14       OPEN       9         4.45       5YO+       H'CAP CHASE       14       0PEN       9         4.45       5YO+       H'CAP CHASE       NA       14       0PEN       9         4.45       5YO+       H'CAP CHASE       NA       14       0PEN       9         4.5 &       OPEN INTERMEDIATE NH       6YO       9       9       9       9         5.15       6YO       FLAT RACE       7       8       WFA       9	SS DISTANCE	CLASS	SF PRIZEMONEY	TPF	Entry	SPONSOR/RACE TITLE	INCOME	RIF	Notes
2.40       5YO+       H'CAP CHASE       6       8       0-100       9         3.05       5YO+       H'CAP HDLE       NA       14       OPEN       9         3.35       5YO+       MARES' H'CAP HDLE       NA       14       OPEN       9         3.35       5YO+       MARES' H'CAP HDLE       NA       14       OPEN       9         4.10       5YO+       H'CAP CHASE       14       OPEN       9         4.10       5YO+       H'CAP CHASE       14       OPEN       9         4.45       5YO+       H'CAP CHASE       14       0PEN       9         4.45       5YO+       H'CAP CHASE       NA       14       0PEN       9         4.5 & OPEN INTERMEDIATE NH       5       6YO       FLAT RACE       7       8       WFA         5.15       6YO       FLAT RACE       7       8       WFA       4	2M1F	2	£35,000	£35,000	£175	To be Achieved THE NORTHERN LIGHTS SERIES JUVENILE FINAL	£5,000.00	£20,000	17k De
3.05     5YO+     H'CAP HDLE     NA     14     OPEN     2       3.35     5YO+     MARES' H'CAP HDLE     NA     14     OPEN     2       3.35     5YO+     MARES' H'CAP HDLE     NA     14     OPEN     2       4.10     5YO+     H'CAP HDLE     NA     14     OPEN     2       4.45     5YO+     H'CAP HDLE     NA     14     OPEN     2       4.45     5YO+     H'CAP CHASE     NA     8     0-110       was NOVICE H'CAP HURDLE	ZIVITE	2	£35,000	235,000	LIIIS	THE NORTHERN LIGHTS SERIES JOVENILE FINAL		£20,000	TIKU
was NOVICE H'CAP HDLE       NA       14       OPEN       2         3.35       5YO+       MARES' H'CAP HDLE       NA       14       OPEN       2         4.10       5YO+       H'CAP HDLE       NA       14       OPEN       2         4.10       5YO+       H'CAP HDLE       NA       14       OPEN       2         4.45       5YO+       H'CAP CHASE       NA       8       0-110       4         4.45       5YO+       H'CAP CHASE       NA       8       0-110       4         5.15       6YO       FLAT RACE       7       8       WFA       4	2M4F	5	£6,200	£8,000	£33		1	£0	
was NOVICE H'CAP HDLE     NA     14     OPEN     2       3.35     5YO+     MARES' H'CAP HDLE     NA     14     OPEN     2       4.10     5YO+     H'CAP HDLE     NA     14     OPEN     2       4.10     5YO+     H'CAP HDLE     NA     14     OPEN     2       4.45     5YO+     H'CAP HDRDLE     NA     14     OPEN     2       4.45     5YO+     H'CAP CHASE     NA     8     0-110     4       5.15     6YO     FLAT RACE     7     8     WFA     4       5.15     6YO     FLAT RACE     7     8     WFA     4			£400					£400	
3.35     5YO+     MARES' H'CAP HDLE     NA     14     OPEN     2       4.10     5YO+     H'CAP HDLE     NA     14     OPEN     2       4.10     5YO+     H'CAP HDLE     NA     14     OPEN     2       4.45     5YO+     H'CAP CHASE     NA     8     0-110     2       4.45     5YO+     H'CAP CHASE     NA     8     0-110     2       4.45     6YO     FLAT RACE     7     8     WFA     2       5.15     6YO     FLAT RACE     7     8     WFA     2		2	£33,200	£35,000	£168	THE NORTHERN LIGHTS TWO MILE HURDLE SERIES FINAL		£18,000	15k De
was NOVICE H'CAP CHASE     OPEN       4.10     5YO+     H'CAP HDLE       was NOVICE H'CAP HURDLE     NA     14       4.45     5YO+     H'CAP CHASE       was NOVICE H'CAP HURDLE     NA     8       4.45     5YO+     H'CAP CHASE       was NOVICE H'CAP HURDLE     NA     8       5.15     6YO     FLAT RACE     7       Belete Mares     0     0	2M3F 2M4F	2	£400 £33,200	025.000	0100		-	£0	15k De
4.10     5YO+     H'CAP HDLE     NA     14     OPEN       was NOVICE H'CAP HURDLE	21/14	2	£33,200	£35,000	£168	THE NORTHERN LIGHTS MARES' 2M4F FINAL		£20,000 £0	TOK De
was NOVICE H'CAP HURDLE     A       4,45     5YO+     H'CAP CHASE     NA     8     0-110     4       was NOVICE H'CAP HURDLE     4,5 &     OPEN INTERMEDIATE NH     4     4     5       5.15     6YO     FLAT RACE     7     8     WFA     4	3M	2	£33,200	£35,000	£168	THE NORTHERN LIGHTS STAYERS' HURDLE SERIES FINAL		£18,000	15k De
4,45         5YO+         H'CAP CHASE         NA         8         0-110         4           was NOVICE H'CAP HURDLE         4,5 &         OPEN INTERMEDIATE NH         5.15         6YO         FLAT RACE         7         8         WFA         4           Delete Mares         4         6         6         6         6         6         6         6         6         6         6         6         6         6         6         7         8         0         6         6         6         6         6         6         6         6         6         6         6         6         6         7         8         0         6         6         6         6         6         6         6         6         6         6         6         6         6         6         6         6         6         6         7         8         0         7         8         0         6         6         6         6         6         6         6         6         6         6         6         6         6         6         7         8         0         7         8         0         7         7         8         7									
was NOVICE H'CAP HURDLE       4, 5 & OPEN INTERMEDIATE NH       5.15     6YO       FLAT RACE     7       Delete Mares		4	£400					£0	_
4, 5 & OPEN INTERMEDIATE NH       5.15     6YO       FLAT RACE     7       Delete Mares	3M	4	£6,200	£8,000	£33		-	£0	
5.15 6YO FLAT RACE 7 8 WFA 4			£400					£400	
Delete Mares	2M1F	4	£5,000	£5,000	£25			£0	
12 78 0			£0					£0	
13 10 0			£154,000	£161,000			£5,000.00	£76,800	1
						Total Sponsorship To Be Achieved	£5,000.00	040-00-	_
GRAND TOTAL 389 648 124		1	£762,200	£886,100			£63,840	£127,800	-
Average per race         4.9241         8.20253         1.5696           Average per fixture         32.417         54         10.333		1	1.762,200	2000,100					

E.

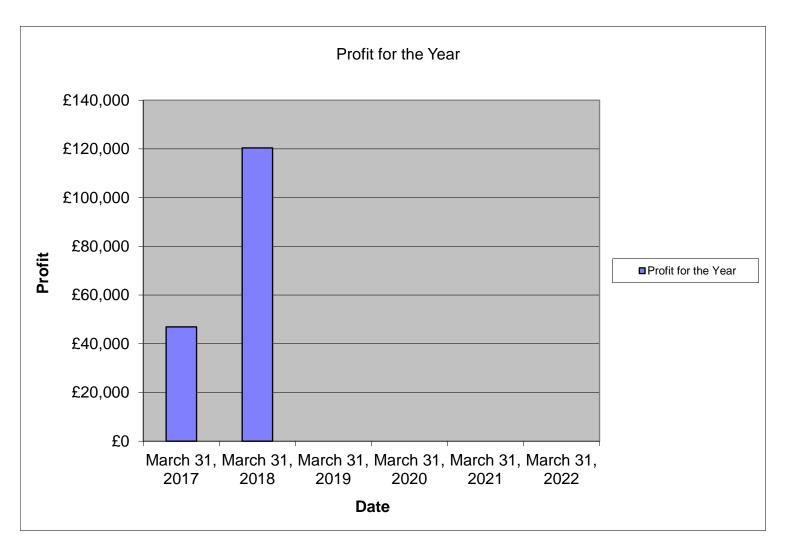
otes tes otes Oev Fund + 3k RIF k Dev Fund + 3k RIF Dev Fund + 5k RIF Dev Fund + 3k RIF

Appendix 2

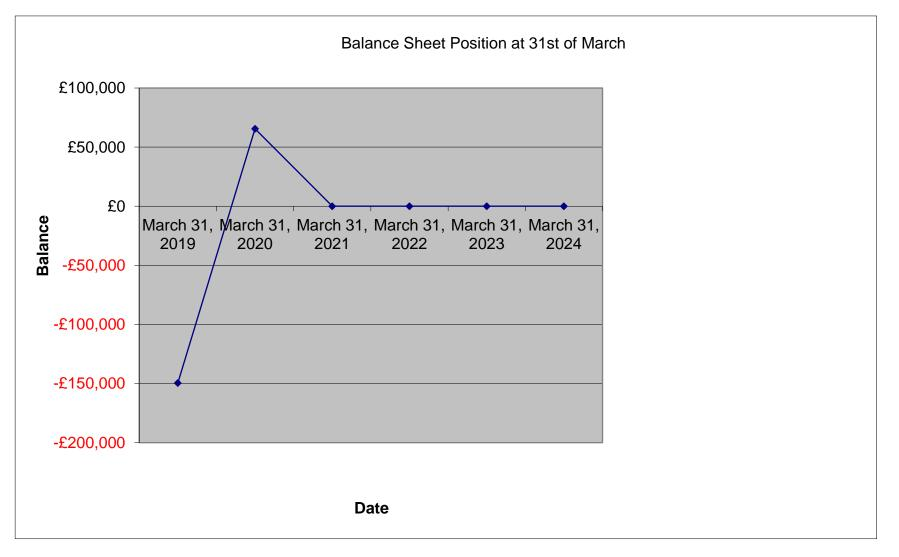
# MUSSELBURGH RACECOURSE FINANCIAL SUMMARY 2019-2020

(incl Maintenance & Essential Capex Development

	Previous Year	Year 1
	Actual 31/3/2019	Budget 31/3/2020
Balance Sheet Position at Start of Year (1st April)	£187,317	-£149,600
	C46 047	C120 429
Add Profit/Loss for Year	£46,947	£120,438
Less Capital Expenditure	£31,558	£10,034
Cash inflow/outflow	£15,389	£110,404
Balance Sheet Position at Year End (31st March)	£202,706	-£39,196
Less Exceptional Costs - Tender Process and Legal Fees	£352,306	£45,274
Add Sale of Assets	£0	£150,000
Balance Sheet Position at Year End (31st March)	-£149,600	£65,530



Profit for the Year	March 31, 2017	March 31, 2018	March 31, 2019	March 31, 2020	March 31, 2021	March 31, 2022
Profit for the Year	46947	120438	#REF!	#REF!	#REF!	#REF!



Reserve Fund at 31st of March	March 31, 2019	March 31, 2020	March 31, 2021	March 31, 2022	March 31, 2023	March 31, 2024
Reserve Fund at 31st of March	-£149,600	£65,530	#REF!	#REF!	#REF!	#REF!

Essential Capex Development Programme 2017-27														
	Previous Year	Year 1 Budget	Expenditure to-date	Year 1 Forecast	Year 2 Forecast	Year 3 Forecast	Year 4 Forecast	Year 5 Forecast	Year 6 Forecast	Year 7 Forecast	Year 8 Forecast	Year 9 Forecast	Year 10 Forecast	Year X Forecast
	Year to	Year to	Year to	Year to	Year to	Year to	Year to	Year to	Year to	Year to	Year to	Year to	Year to	1 01000001
PROJECT	31/3/2019	31/3/2020	31/3/2020	31/3/2020	31/3/2021	31/3/2022	31/3/2023	31/3/2024	31/3/2025	31/3/2026	31/3/2027	31/3/2028	31/3/2029	
Buildings														
Repair of Parade Ring Steps and new disabled viewing area for Parade Ring					£20,000									
Refurbish Links Pavilion Toilets and Champagne Bar Purchase Additional TVs						£20,000 £10,000								
Major Paintwork (5 years )					£10,000	£10,000		£10,000			£10,000			
Re-surface Grandstand Tarmac					210,000		£70,000	210,000			210,000			
Refurbish the turnstiles						£20,000								
Refurbish Links Cafe							£20,000							
Upgrade Tills - QS + grandstands (what do HP own?)					_		£20,000							
Upgrade TVs (2012-13. 10 years)							£20,000							
Refurbishment of QS (2010. 12 years)								£100,000	000.000					
Upgrade Turnstiles New Owners & Trainers Facility									£80,000					£1,500,000
Refurbish Granstand & Lothian Suite														£500,000
Purchase Cottage														2000,000
New Grandstand on Loretto Lawn														
Grounds														
Landscaping Foodcourt	£29,718	£10,000	£10,000	£10,000										
Landscaping Foodcount	~~0,110	210,000	~10,000	~10,000				£85,000						
Upgrade to PA system		1			£20,000			~~~~~~						
Car Park upgrades - signage, fencing and landscaping		1			£20,000									
Tarmac racetrack inner Access Road						£80,000								
Power Project						,								
Final Furlong Signage									£30,000					
Racetrack														
Transit Vehicle (SK52 ZBE 2002. 2nd hand purchase in 2015)						£5,000								
Pick-up (DU55 GUG 2006. 2nd hand purchase in 2017)											£5,000			
Verti-drainer (2007. 2nd hand purchase in 2011)												£12,000		
Iriigator 1 (1999)														
Irrigator 2 (2010. New purchase)						£45,000				0.45,000				
Irrigator 3 (2015. New Purchase) Utility Vehicle (SF65 JFJ 2016. New purchase)										£45,000	£15,000			
50HP Kubota 1 utility tractors (SN16 CAX 2016. New purchase)											£13,000 £20,000			
50HP Kubota 2 utility tractors (SN16 CBX 2016. New purchase)											£20,000			
Kubota Loader fits both 50HP tractors														
33 HP Utility Tractor John Deere + mower + loader (SN10 FSH 2010. New														
purchase)							£20,000							
65 HP Utility Tractor John Deere + loader (SN11 ERZ 2011. New purchase)							£25,000							
Fork Lift (2006. 2nd hand purchase in 2012) Ride on Mower Jacobssen (2000. 2nd hand purchase in 2005)					£50,000	£6,000								
Road Sweeper (AE56 JFX 2006. 2nd hand purchase 11 2003)					£30,000	£12,000								
Mounted lawn mower Isikei (2006)					£8,000	212,000								
Stables Suction Vehicle (2008)					,								£45,000	
Kanga Kid + attachments (2014)													£14,000	
Trailers x 6														
Upgrade Irrigation System (pumps etc) (2012)	£2,890		ļ				£10,000							
Running Rail Front Straight (2014)		-						045.000			£15,000			
Running Rail Back Straight Frost Sheets								£15,000						
Tarmac & rubber stables horsewalk														
New back straight & bottom bend		1			-									
Office														
Office IT equipment					£20,000	£3,000	£3,000	£3,000	£3,000	£3,000	£3,000	£3,000	£3,000	
Upgrade website and ticketing system IT Equipment (server every 5 years)					£20,000 £3,000	£3,000 £3,000								
IT Replace Zebra Printer (2016 - 5 years)					23,000	23,000	£5,000 £5,000	23,000	23,000	20,000	23,000	23,000	23,000	
Office Extension		-			£15,000		~0,000							
Upgrade Website & Ticketing Syatem (2017. 5years)					~.0,000			£50,000					£50,000	
Extras								-,					-,	
Racecard Unit	£5,800													
Purchase Disabled persons transporters (£10k each)	£4,650	1			£5,000									
Purchase Disabled scooters (single internal)	,													
Electronic Number Board - Parade Ring (2012. 10 years)														
02 WIFI														
Professional Fees														
Funding and income														
Machinary and Equipment Dispersal	-£11,500													
Grants and Contributions (Scottish Enterprise, BHA Racing Foundation &	,000	1						1						
HPL catering capex contribution)														
TOTAL	£31,558	£10,000	£10,000	£10,000	£171,000	£204,000	£196,000		£116,000	£51,000	£91,000	£18,000		£2,000,000



<b>REPORT TO:</b>	Musselburgh Associated Racing Committee	
MEETING DATE:	7 January 2020	t
BY:	Depute Chief Executive (Resources and People Services)	
SUBJECT:	Procurement / General Update	

#### 1 PURPOSE

1.1 To provide an update to the Committee regarding the Procurement Process and other related matters.

#### 2 **RECOMMENDATIONS**

- 2.1 It is recommended that the committee:
  - i. notes the position on regarding the proposed handover date to Chester Racecourse;
  - ii. notes the position on TUPE; and
  - iii. delegates to the Racecourse Secretary to ensure that there is a smooth handover to Chester Racecourse to implement any reasonable steps required to implement same.

#### 3. BACKGROUND

- 3.1 Following completion of the tender process Chester Racecourse was announced as the preferred tenderer. At the point of preparing this report the contract documentation is in the process of being finalised between Chester Racecourse and East Lothian Council.
- 3.2 In terms of the Agreement we are working towards a target handover date of 1 March 2020 and in any event no later than end of 2019/20 financial year. The British Horse Racing Authority has been consulted on this and have now issued a Licence for Musselburgh Racecourse which is in keeping with that timeframe.
- 3.3 In preparation for the target transfer on 1 March 2020 the TUPE consultation with the racecourse employees has commenced. This, as

previously approved, is being supported by the racecourse solicitors Harper MacLeod.

3.4 Following the handover to Chester Racecourse MRAC will no longer be deemed to operate Musselburgh Racecourse and the Minute of Agreement between the Council and Lothian Racing Syndicate shall terminate.

#### 4. POLICY IMPLICATIONS

4.1 There are no policy implications relating to this report.

#### 5. INTEGRATED IMPACT ASSESSMENT

5.1 The subject of this report does not affect the wellbeing of the community or have a significant impact on equality, the environment or economy.

#### 6. **RESOURCE IMPLICATIONS**

- 6.1 Financial there may be additional financial costs arising from the transfer of the operation of the Racecourse to Chester Racecourse.
- 6.2 Personnel it is envisaged that all employees will be in scope to transfer to Chester Racecourse under TUPE legislation
- 6.3 Other none.

#### 7. BACKGROUND PAPERS

7.1 None.

AUTHOR'S NAME	Carlo Grilli
DESIGNATION	Service Manager – Legal & Procurement
CONTACT INFO	x7770
DATE	24 December 19